# COMPARATIVE ANALYSIS OF CHARACTERISTICS OF WOMEN LABOURERS ENGAGED IN RICE FARMING IN THE SOCIAL SYSTEMS OF KOLLAM AND KANYAKUMARI DISTRICTS

BY

T RAJULA SHANTHY, M Sc (Ag )

#### THESIS

Submitted in partial fulfilment of the requirement

for the degree

DOCTOR OF PHILOSOPHY

Faculty of Agriculture

Kerala Agricultural University

DEPARTMENT OF AGRICULTURAL EXTENSION

COLLEGE OF AGRICULTURE

VELLAYANI THIRUVANANTHAPURAM

1996

#### DECLARATION

I hereby declare that this thesis entitled Comparative analysis of characteristics of women labourers engaged in rice farming in the social systems of Kollam and Kanyakumari districts is a bonafide record of research work done by me during the course of research work and this thesis has not previously formed the basis for the award to me of any degree diploma associateship or any other similar title of any other University or society

Vellayani,

12-07-1996

T RAJULA SHANTHY

#### CERTIFICATE

Certified that this thesis entitled "Comparative analysis of characteristics of women labourers engaged in rice farming in the social systems of Kollam and Kanyakumari districts is a record of research work done independently by Mrs T RAJULA SHANTHY under my guidance and supervision and it has not previously formed the basis for the award of any degree fellowship or associateship to her

Vellayani

Dr B BABU

Chairman

Advisory Committee Professor and Head

Department of Agricultural

Extension

#### APPROVED BY

CHAIRMAN

Dr B BABU

Alexander 1877

MEMBERS

- 1 Dr M M HUSSAIN
- 2 Dr N KISHORE KUMAR
- 3 Dr (Mrs) P SARASWATHY Javenwall 19
- 4 Dr (Mrs ) L PREMA

24/3/5)

EXTERNAL EXAMINER

(Dr G PERUMAL)

#### ACKNOWLEDGEMENTS

It's a good thing to give thanks unto the Lord and to sing praises unto thy name O most High

Psalms 92 1

I with profound endearment express my heartfelt gratitude to my esteemed chairman Dr B Babu Professor and Head, Department of Agricultural Extension for having showed keen perspicacity in giving guidelines and motivated me in carrying out every aspect of this task perfectly

I am greatly indebted to the members of the advisory committee

Dr M M Hussain, Associate Professor and Dr N Kishore Kumar Assistant Professor Department of Agricultural Extension for their valuable suggestions and expert help at every stage of my study and for the critical perusal of the manuscript

Dr (Mrs ) P Saraswathy Professor and Head Department of Agricultural Statistics for the valuable suggestions and help rendered during the statistical analysis of the data

Dr (Mrs ) L Prema Professor and head Department of Home Science for the valuable suggestions and encouragement during the study

I am thankful to Shri CE Ajithkumar junior programmer Department of Agricultural Statistics for the plans he has taken in computer programming and analysis of the data

My cordial thanks are due to all staff of the Department of Agricultural Extension especially Dr S Bhaskaran who provided the initial prespectives

I convey my fervent thanks to my friends Beny Geetha
Ashaletha Lily Hema Bindu and others for their moral
support and encouragement during the course of my study

My record of gratitude would be incomplete without a special mention of my husband Dr. M.R. Chandran for his encouragement and co operation which made me witness this heyday. I am greatly indebted to my parents and brother for everything that they had been to me

Mr K Chandrakumar deserves my thanks for his impeccable and neat typing

Finally I acknowledge the financial assistance rendered by ICAR  $\,$ 

Vellayanı

RAJULA SHANTHY

12 07 1996

#### CONTENTS

	Page No
INTRODUCTION	1-6
THEORETICAL ORIENTATION	7-57
METHODOLOGY	58-93
RESULTS AND DISCUSSION	94 - 181
SUMMARY	182-19
REFERENCES	
APPENDICES	
ABSTRACT	

#### LIST OF FIGURES

Figur No	 Title	Between pages
1	Conceptual model of the study	57 4 58
2	Map showing the districts selected for the study	63 4 64
3	Diagrammatic representation of direct and indirect effects of the independent variables on labour efficiency	144 + 145
4	Monthwise employment pattern of women agricultural labourers in Kollam district (No of days of employment)	161 + 162
5	Monthwise employment pattern of women agricultural labourers in Kanyakumari district (No of days of employment)	163 4 164
6	Monthwise income of women agricultural labourers in Kollam and Kanyakumari districts	168 4 169
7	Empirical model of the study	[77 178
8	Strategic model to improve the standard of living of women agricultural labourers	179 4 180

#### LIST OF TABLES

Table No	Title	Page No
1	Location of study and number of farmers selected	63
2	Dimension 1 Determination in work situation	96
3	Dimension 2 Inter-personal relationship	98
4	Dimension 3 Confidence	100
5	Dimension 4 Adjustability	100
6	Dimension 5 Competency	102
7	Dimension 6 Team spirit	102
8	Dimension 7 Commitment	103
9	Dimension 8 Work environment	103
10	Dimension 9 Socio economic	105
11	Dimension 10 Situational	105
12	Distribution of women agricultural labourers in total sample and in Kollam and Kanyakumari districts based on their labour efficiency	108
13	Distribution of women agricultural labourers based on labour efficiency dimensions	110
14	Distribution and comparison of women agricultural labourers of Kollam and Kanyakumari districts based on labour efficiency dimensions	1121
15	Comparison of women agricultural labourers in Kollam and Kanyakumari districts based on the factors influencing labour efficiency	إبدا
16	Distribution of women agricultural labourers based on the factors influencing labour efficiency (total sample)	L&3

able No	Title	Page No
17	Distribution of women agricultural labourers based on the socio-personal and psychological variables (total sample)	134
18	Distribution of women agricultural labourers based on the socio-personal and psychological variables in Kollam district	136
19	Distribution of women agricultural labourers based on the socio personal and psychological variables in Kanyakumari district	138
20	Simple correlation and multiple regression analysis of socio-personal and psychological variables on labour efficiency	14)
21	Direct and indirect effects of the socio personal and psychological variables on labour efficiency	144
2 <b>2</b>	Monthwise employment pattern of women agricultural labourers in Kollam district (No of days of employment)	161
23	Monthwise employment pattern of women agricultural labourers in Kanyakumari district (No of days of employment)	163.
24	Distribution of working days for various operations per person per year	164
25	Monthwise income of women agricultural labourers in Kollam district (in Rupees)	166
26	Monthwise income of women agricultural labourers in Kanyakumari district (in Rupees)	168
27	Wage rates for various agricultural and non agricultural operations (in Rupees per head per day) in Kollam and Kanyakumari districts	169

### Introduction

#### INTRODUCTION

The labourers who spend their day between slush and mud, who work with a starving stomach and now with a half-appeased appetite, who know no rest in storm or sunshine, who often times have no dwelling site which can be called their own, they grow our paddy but starve.... Their condition is appalling and heart-rending

Dr Pattabhi

These words apparently visualize the crude reality in which the Indian agricultural labourers live

Labour is the prime factor be it the primary, secondary or tertiary sector. It is the leaverspring that injects life strength and continuity to the development process of the country. If the leaverspring is weak or depleted the consequences are bound to be grave

A woman starts working from childhood then as a girl and more when she gets a life partner and works on and on from motherhood to grand motherhood and beyond. It is the woman who steers the ship in many of the family and in such cases she goes

to the extent of sacrificing her all to see that her children come through with finer mettle to face the odds of life

According to the 1991 census 38 per cent of all agricultural labourers 20 per cent of cultivators and 29 per cent of all livestock and forestry workers are women. Contributing a fair share of working population women form part of a highly valuable human resource which with appropriate training and education, can bring about phenomenal changes in desirable direction.

Labour productivity in agriculture has two important aspects First it profoundly affects national prosperity i e the national income secondly it principally determines the standard of living of the agricultural population National prosperity in the economic perspective is largely synonymous with the high output per man-hour Therefore if a country intends to attain prosperity it needs to encourage technical assistance and improvements to the labour population which help to increase productivity in the agricultural economy (Shafi, 1981)

Human capability is a critical resource which is extremely variable. In fact latent human capability may very well be the greatest untapped resource. If so we need to understand individual behaviour as it relates to the work situation (Singh 1988). Any intervention for improving the conditions of women involved in agricultural activities to be

meaningful should begin with an understanding of their role profile in terms of various agricultural and related activities (Sen, 1993) Women must then be placed within this context to be evaluated

The objective of the farmer is to maximise net profit and this can be fulfilled if all the factors of production are used efficiently. To know in what way different factors of production are used efficiency indicators are to be developed. Method of production is said to be more efficient when it yields a greater valuable output per unit of a valuable input (Rane 1983). Labour, being an important factor of production its efficiency and the factors that bear upon it are of prime concern.

The structural change in agricultural productivity has silently transformed the role of women in agriculture (Roy, 1990) They are found to participate in almost all the crop cultivation activities except ploughing. Wage paid employment in agriculture has its spells of different duration depending upon crop seasons. In the intervening periods they find employment in productive non-agricultural occupations. Though women workers form a significant proportion of the total labour force they have traditionally been in receipt of lower wages than men and this situation prevails till date.

Women s contribution to the farm sector has largely been ignored and inadequately understood in the Indian context (Marothia and Sharma, 1985) In recent years there has been more reliance on the agricultural sector in India for employment Employment performance of agriculture strongly creation influences overall employment growth because of its continuing predominant share in total employment (Sinha 1995) Very few scientific attempts have been made to examine the employment and wage pattern of female labour in crop production and other supportive activities Employment planning for women rural areas will have to take into account these facts and appropriate plans and programmes be initiated It is therefore pertinent to examine the employment pattern and the relative share of female labour in economic contribution

passed women in general it was particularly so of rural women engaged in unorganised sector who constitute the core of the weaker sections. Very little is known about their conditions especially at a micro-level as women's status and problems were explored more at all India level. Though certain problems are common to women in general, they vary according to strata even within a region and therefore micro level studies are important.

In this context of what has been stated above it would become clear that an objective systematic appraisal of women

agricultural labourers will be of immense benefit to the planners and administrators and ultimately to the agricultural development process. Accordingly the present study was undertaken with the following specific objectives

#### Objectives of the study

- To develop and standardise a scale to measure labour efficiency of agricultural labourers
- 2 To measure the labour efficiency of women agricultural labourers in Kollam and Kanyakumari districts with the developed scale
- 3 To identify the factors influencing labour efficiency of women agricultural labourers
- 4 To study the relationship of socio personal and psychological characteristics with the labour efficiency of women agricultural labourers
- 5 To analyse the employment and wage pattern of women agricultural labourers in Kollam and Kanyakumari districts

#### Scope of the study

The study is the first of its kind to develop a scale to measure labour efficiency of agricultural labourers. An insight into the various factors influencing labour efficiency

can serve as a guideline to farmers and farm management personnel to direct their attention towards better productivity of agricultural labourers and thereby reduce the cost of production A deep probe into the employment and wage pattern can be made use of by the development department personnel to create more avenues of employment especially during the lean seasons. The measuring device developed in this study will be a significant contribution to the body of research in agricultural extension

#### Limitations of the study

The study experienced the limitation of time money and other resources as it formed a part of the doctorate degree programme of the researcher. This in turn restricted the scope of extending the study to wider locations and including as many respondents as possible for data collection. However, care has been taken to carry out the research systematically

The study was based on the expressed response of the women agricultural labourers, which may not be free from their individual prejudices in the responses at times However care was taken to collect the information without any loss

In spite of these limitations it is believed that the findings and conclusions drawn could stand the test of time

## Theoretical orientation

#### 2 THEORETICAL ORIENTATION

A detailed review of literature on the research topic undertaken to develop appropriate concept of labour RAW efficiency and to establish the theoretical framework for the study based on ideas and concepts gathered Due to dearth of research studies directly pertaining to labour efficiency women labourers in general and agricultural agricultural labourers in particular the review of the literature on industrial labour and related aspects was also made The literature reviewed is organised and presented under different given below At the end  $\mathbf{of}$ each sections as part. generalisations have been made to develop the concepts used this study

- 2 1 Concept of labour
- 2 2 Concept of labour efficiency
- 2 3 Concept of agricultural labourer
- 2 4 Factors influencing labour efficiency
- 2 5 Relationship of socio personal and psychological variables with labour efficiency
- 2 6 Employment and wage pattern of agricultural labourers
- 2 7 Conceptual model of the study

#### 2 1 Concept of labour

In this part of theoretical orientation the review on labour are presented. The term labour has a variety of related usages and applications stemming from its general meaning of work or effort often in the sense of painful or heavy toil

According to Dictionary of Social Sciences the term labour in general usage denotes the exertion of human effort at whatever level of skill and remuneration Labour, as an adjective may mean concerning employees as a whole or mainly those who are wage earners or otherwise in subordinate or lower-paid positions. As a collective noun it denotes those who work as employees - but commonly only manual workers. The Chambers twentieth century dictionary describes labour as bodily work effort towards the satisfaction of needs workers collectively, supply or services of workers especially bodily workers

Marshall (1961) defined labour as any exertion of mind or body undergone partly or wholly with a view to some good other than the pleasure derived directly from the work. According to Greenwald (1965) labour refers to the human effort or activity that is directed towards production. It includes all the physical and mental talents employed in producing goods. Earl (1968) stated that labour refers to all human services except decision making

Agrawal and Bansil (1969) defined labour as physical and mental human effort directed towards economic activity or creation of utility Shrivastava and Tyagi(1976) stated that labour refers to unskilled or semi skilled labourer as also the mental and physical exertion that is undertaken with a Harvey (1978) stated that labour refers to to earn money the actual effort both physical and mental made by human beings According to Agrawal (1979) labour is any work production When it is rendered for manual return mental orconsideration like wages it is labour in economics Sharma and Sharma (1981) meant labour as a living resource which has feelings, inspirations personal problems and wide variations in quality

Sharma (1984) defined labour as any work which is with the aim to get a return or an income He also quoted definition by Jevons that labour is an effort bodily or mental put forth by human beings not exclusively for the sake of pleasure immediately associated therewith but partly or wholly with a view to the attainment of some ulterior object to economic reward According to Ghosh et al (1988) labour refers to the element of production represented by those hired workers whose efforts or activities are directed towards making profit Jhingan (1990) stated that labour includes both physical mental work undertaken for some monetary reward He also quoted the definition by Thomas that labour connotes all

efforts of body or mind which are undertaken in the expectation of reward Munir (1992) stated that labour represents all human services other than decision making Cramer and Jensen (1994) defined labour as the physical act of performing a task Devi (1994) considered labour as bodily or mental effort carried by human beings in order to get economic returns immediately

On a perusal of the above mentioned definitions two broad aspects could be shared in common. They are a) physical and mental human effort (Marshall 1961 Greenwald 1965 Agrawal and Bansil 1969 Shrivastava and Tyagi 1976 Harvey 1978, Agrawal, 1979, Jhingan, 1990 Devi 1994) and b) leading to economic returns (Marshall 1961 Agrawal 1979 Sharma 1984 Jevons Jhingan 1990, Devi, 1994)

Based on the above discussion in this study labour is conceived as the physical and mental effort leading to economic returns

#### 2 2 Concept of Labour Efficiency

Labour efficiency was considered as a derivation consisting of two concepts viz labour and efficiency. It was epitomized earlier that labour is the physical and mental effort leading to economic returns. To develop the concept of labour efficiency it is necessary to analyse the term efficiency also

According to Pitman English dictionary the word efficient, the adjective form of efficiency means capable

competent able to get results and the word effective adjective form of effectiveness means having the power to produce desired result New comprehensive international dictionary of English language gives the meaning of efficiency as the character of being efficient or effective the ratio of the work done Similarly the Random House Dictionary of the English language quality gives the meaning of efficiency as the state or degree of being efficient, competency in performance accomplishment of or ability to accomplish a job with a minimum expenditure of time and effort The Organisation for European Economic Co operation speaks of the efficiency of the workman that is to say his degree of skill or the application with which he works The concept efficiency in economics relates to performance also

Evans (1953) stated that when the term productivity used without other qualification labour productivity 15 ordinarily meant even though labour efficiency would be more accurate According to Clark and Gottfried (1957) efficiency in general usage means the quality of competence capability effectiveness or productivity the ability to produce desired Evans and Evans (1957) in the Dictionary result Contemporary American usage stated that efficient producing the desired effect but it has the added connotation of doing so with a high ratio of return or expenditure Wyllie (1960) defined efficiency as capacity or ability of any person,

process or thing to reach whatever end desired Horring (1964) considers productivity, in broad terms to denote the ratio of output to any or all associated inputs in real terms. Saxon (1965) says productivity as a physical relationship between output and the input which gives rise to that output

Johanssen et al (1968) meant efficiency as the effectiveness of performance of the right thing at right way place and effectiveness as achievement of the objectives terms of best possible interpretation of trading circumstances and potential profitability Agrawal and Bansil (1969) stated that in economic terms efficiency is the ratio between the value of input and the value of the output Radhakrishna (1969) expressed that efficiency is by definition a relative concept According to Sankaran (1970) efficiency refers to a ratio between output and input In labour efficiency output implies not only material products of work, but also the pleasure and satisfaction which the worker may derive from his accomplishment Banki (1974) stated that efficiency is the ability of a person to perform the right thing at the right time in the right place

Drucker (1974) stated that efficiency is concerned with doing things right and concerns itself with the input of effort into all areas of activity Torrington (1974) defined performance as the rate of output achieved by a worker over | a day or shift by reference to a performance on a rating scale

Rosenberg (1978) defined efficiency as the measure of production relative to input of human and other resources Agrawal (1979) described efficiency as the amount of work performed within a given time Hicks and Gullett described efficiency as doing things accurately and with minimum use of time and resources and effectiveness as doing these things necessary to accomplish the objective Padmanabhan (1981)defined efficiency as the capacity to do productive work on the farm per man per unit time Sharma and Sharma (1981) stated that efficiency refers to the amount of productive work accomplished in a given period of time Srivastava (1982) stated that the concept of productivity is sometimes considered as synonymous with efficiency, but there is a distinction between the two Ιt has been pointed out that the word efficiency does embrace the idea of productivity but it goes beyond it in the sense that it expresses an aptitude or capacity or the quality of the input

Rane (1983) stated that in farm business efficiency refers to the amount of productive work completed per man on the farm per unit time

Suresh (1983) stated that efficiency is a relative concept. It cannot be defined accurately and precisely because efficiency of any economic activity will vary according to working units and motivation of decision making units. Different meanings are attributed to the term like capacity or ability to

It is commonly accepted as an index ratio or do things well In this sense the term is a measuring rod to percentage ratio of performance in terms of numerator and denominator efficiency has been recognised as index In general an performance of the degree of achievement to economic course of According to Sink (1985) efficiency is the degree to action which the system utilised the right things Collin (1986) meant efficiency as the ability to work well or to produce right results or the right work quickly and effectiveness in producing results

Koontz et al (1986) viewed efficiency as achievement of the ends with least amount of resources and effectiveness as the achievement of objectives Prokopenko (1987) stated that efficiency tells us how well actually needed output is generated from available input and indicates the use of available capacity Ghosh et al (1988) gave the meaning of efficiency as maximum output with minimum input of labour and capital and effectiveness as the extent to which an action or activity achieves it s stated purpose Mohan (1988) stated that efficiency is the measure of quality of execution of an activity whereas effectiveness is the measure of extent of contribution which an activity makes to the overall endeavour for the achievement of the pre determined goal

Singh (1988) has quoted Claugue (1969) that productivity is a word which is used broadly to express the

overall efficiency with which our industries perform He also quoted Frenske (1968) that productivity is a form of efficiency is a ratio is a role of return primarily in monetary is a measure of some kind Jhingan (1990) stated that efficiency is a relative concept and it refers to the capacity to do more work or better work or both during a given period of time Verma (1990) stated that efficiency refers to the manner in which goal oriented operations are carried out generally measured as the ratio of inputs to outputs Munir (1992) stated that the term productivity has been used in different meanings and has aroused many conflicting interpretations Sometimes it considered as the overall efficiency with which a production system works, while others it is defined as a ratio of output to resources expended separately or collectively

Literature revealed that there does not seem to have consensus as to the precise definition of the concept of productivity as well as efficiency. However the two terms have been widely used and interpreted in myriads of ways

Analysing the varied meanings ascribed to the term efficiency three major aspects could be identified as a) capacity to do productive work (Padmanabhan 1981 Sharma and Sharma 1981 Rane 1983 Jhingan 1990) b) performance of right things in right way (Johanssen et al 1968 Banki 1974 Drucker 1974 Hicks and Gullett 1981 Suresh 1983 Collin

1986 Mohan 1988 Verma 1990) c) producing desired result (Clark and Gottfried 1957 Evans and Evans 1957 Wyllie 1960 Collin 1986)

In the light of the above discussion efficiency is conceived as the ability of an individual to do productive work in the right and just manner to achieve the desired result Resultantly, labour efficiency is conceived as the physical and mental ability of an individual to do productive work in the right and just manner to achieve the desired result

#### 2 3 Concept of agricultural labourer

The First Agricultural Labour Enquiry Committee (Government of India, 1951) defined the term agricultural labourer as those people who are engaged in raising crops on payment of wages. The Second Agricultural Labour Enquiry Committee (Government of India 1956) enlarged the definition to include those who are engaged in other agricultural operations like dairy farming horticulture raising of livestock bees poultry etc

Misra and Lalvaiah (1957) defined agricultural labourer as all those persons employed in the fields for wages in kind or cash for carrying on agricultural operations on a temporary or permanent basis and such persons may or may not own any land According to Garg (1959) agricultural labourers are those who are employed on wages in agricultural operation

Report of the National Commission on Labour (1969) stated that the Fourth Five Year Plan documents defined an agricultural labourer as one who depends on agricultural wages for more than half his income Singh and Singhal (1969) defined agricultural labourer as a person who for more than half of the total number of days on which he actually worked during the year as an agricultural labourer

Bansil (1975) stated that an agricultural labourer in terms of economics could be defined as a person who works for wages in agriculture. Government of Kerala (1976) defined agricultural labourer as a person who in consideration of the wages payable to him by a land owner works on or does any other agricultural operation in relation to the agricultural land of such land owner. Rao (1976) was of the opinion that an agricultural labourer is a person who works in another person s land for wages in money kind or share without any right or lease or contract on the land on which he works

According to the census of India (1981) a person who worked in another persons land for wages in cash kind or share of crop without any right or lease or contract on the land on which he works was regarded as an agricultural labour Padmanabhan (1981) defined agricultural labourer as a person doing any kind of agricultural operation for a farmer in receipt of wages in the form of either cash or kind or both Lukose

(1982) considered agricultural labour as men or women engaged in full time or part time labour associated to the agricultural operations in the cultivation of crops

Lalitha and Sharada (1988) considered labourers who work in the agricultural sector on wages or whose income are derived mainly from wage labour in agriculture as agricultural labourers. According to Ravichandran et al (1990) women agricultural labourers with land are farm women who are employed in their own farm as cultivator and also engaged as agricultural labourer in other s farm because of their small farm size. Landless women agricultural labourers are the farm women employed in the fields of others for cash and have no land of their own

Alex (1994) defined agricultural labourer as a person doing any kind of agricultural operation for a farmer in receipt of wages in the form of either cash or kind or both Ramanathan (1995) defined agricultural labourer as men or women available for hire employment to perform agricultural operations in paddy cultivation

In the present study agricultural labourer was considered as women performing agricultural operations in paddy cultivation for a farmer in receipt of wages in the form of either cash or kind or both

#### 2 4 Factors influencing labour efficiency

Having understood labour efficiency the ways and methods through which we may be able to attain a high level of labour efficiency on the farm should be thought about. It is important because increased labour efficiency results in higher farm returns and we are concerned with maximising farm returns as the main objective of farm management.

Roethtisberger and Dickson (1939) revealed that labour efficiency is influenced by physical conditions at work place group social structure group norms group pressures group acceptance wages and incentives

Hart et al (1942) stated that size of farm business use of labour saving equipment and machinery field layout building arrangement combination of enterprises and farm transport influence labour efficiency

Forster and Leager (1950) stated that intelligence skill, training adaptability to different tasks power to absorb instruction or to understand and grasp new and different ways of doing tasks influence labour efficiency

Dhondyal (1959) stated that efficiency of agricultural labourers can be increased by providing work according to capacity, ability and skill providing facilities to workers, punctual payment of wages and incentives for better work

Bronislaw (1964) stated that the following factors influence labour productivity the skill or qualification of the worker the intensity of his efforts in the process of labour and the innate ability of the worker i e his physical and mental energy

Heady and Jensen (1964) identified the factors affecting labour efficiency as field and farmstead layout enterprise combination, farm work simplification, size of farm, work incentives wages participation in work planning and profit sharing arrangements

Reynolds (1964) stated that performance of workers is influenced by their divergent knowledge training attitudes skill, health and physical strength

Agrawal and Bansil (1969) listed the following factors to influence labour efficiency physical factors heredity climate food and other necessaries health intellectual factors clearness of mind, quickness of apprehension strength of memory and the power of consecutive thought moral factors honesty work habit, ability to work in time ability to co operate with co workers faithfulness to the interests of the farm patience contentment cheerfulness and hopefulness organisational factors fairness in payment proper allotment of tasks for the day careful supervision nature of equipments just treatment and strict discipline

Sutermeister (1969) listed the factors determining employee productivity as education experience training interest aptitude personality, job layout general economic condition level of aspiration cultural background relation with superior incentives wage and physical conditions

Tandon and Dhondyal (1971) stated that efficiency of labour depends upon the physical condition of the labourer kinds of tools and implements used climatic condition and skill of the workers

Bansil (1975) stated that efficiency of labour can be improved by social security measures payment by results and spread of general and technical education

Ganguli (1975) stated that the causes of inefficiency of Indian labour are climatic conditions poor physique ignorance illiteracy, unsatisfactory working conditions bad housing conditions, low standard of living poor quality of machinery and implements used inefficiency of management and migratory character

Milton and Wallace (1977) reported that productivity of farm labour is influenced by applying work methods that emphasize labour efficiency itself the quality and capabilities of the agricultural worker himself increased use of particular agricultural inputs and the adoption of new production, processing and distribution technologies

Agrawal (1979) classified the factors influencing labour efficiency as labour factors - education skill physique working conditions family life migratory character and non labour factors machinery and equipment management trade unions wages amd working conditions

Kahlon and Singh (1980) stated that farm size size of the various enterprises specialisation in the tasks skill abundance of other resources and the proportion in which casual labour is hired affect! the efficient use of labour

Sharma and Sharma (1981) stated that efficiency of farm labour is influenced by size of farm business distribution of work over time period level of mechanization improving farm layout farm work simplification training of labourers and managerial ability of employer

Srivastava (1982) stated that labour productivity is influenced by conditions of work skill educational and training facilities proper wages and incentives

Rane (1983) stated that efficiency of farm labour depends upon the physical condition of labourer interest with which he works climatic condition under which he works nature of tools and implements training of labourers wages and additional facilities provided

Sankaran (1986) attributed the following causes for low efficiency of Indian labour enervating climate poor physique of labourers low wages migratory character poor equipment inefficient management and attitude of labour

Singh (1988) stated that work experience cultural background aspiration level leisure time activities life satisfaction skill knowledge cohesiveness relation with superiors perception of the situation wages incentives interest and training influence productivity

Johl and Kapur (1989) suggested ways to increase the labour efficiency as enlarging the size of farm business planning labour distribution enterprise combination improving farm and field layout providing incentives and training for the workers and farm work simplification

Sadhu and Singh (1989) stated that productivity of farm labour is influenced by size of labour force physical condition methods of farming tools and implements used supervision, diversification of production family background and distance of farm from place of residence

Jha (1990) stated that productivity of agricultural workers is influenced by superstitions size of holdings willingness enthusiasm and techniques of agriculture used

Jhingan (1990) listed the following factors to influence labour efficiency personal qualities—race—heredity education—training intelligence—honesty standard of living working conditions—working hours—wages—nature—of—machines—incentives—socio—political and economic conditions—climatic conditions—social—conditions—social—security—political stability and employer employee relations

Goankar (1992) stated that women labour productivity can be increased by training female labour mobility provision of creches at workplace creation of part time employment and unionisation of agricultural workers

# 2 5 Relationship of socio personal and psychological vaariables with labour efficiency

#### 2 5 1 Annual income

Wilkening and Johnson (1958) have reported that status of woman was positively associated with her involvement in major decisions only in those families having both high income and social participation

Deb et al (1968) revealed that rationality of farmers was related to farm income

Sawer (1973) found that involvement of women in decision making was negatively associated with income

Dipali (1979) in her study on farm women reported that low income group had high participation score

Singh and Chander (1983) reported that income was found to exercise non significant effect on women s participation in decision making

## 2 5 2 Type of house

Singh and Singhal (1969) reported that the housing conditions of agricultural workers are deplorable. Their houses are the worst in the villages. They do not have their own land to construct their own houses and always remain at the mercy of the land owners for small house sites.

Menon (1972) reported that in Kerala most of the low class people were agricultural labourers and they lived in small huts by the side of their high caste members

#### 2 5 3 Type of family

Sharma and Singh (1970) reported that the type of the family is not a discriminating factor in participation of women in farm operations

Kumar (1982) revealed that joint family system is not prevalent among agricultural labourers

Mansingh (1990) stated that two third of the women agricultural labourers lived in nuclear families and had upto five members

Shilaja (1990) found that women agricultural labourers were having mostly nuclear families

#### 2 5 4 Material possession

Alphonsa (1978) opined that possession of implements is a major indicator of agricultural wealth of the scheduled castes

Ramachandran (1990) from his study in Tamilnadu reported that the combined assets of agricultural labour households were Rs 5 64 lakhs

#### 2 5 5 Marital status

Marital status is one of the causes which influence the turn over rate married people quitting the job less frequently than the unmarried ones. It is viewed that probably marriages make for both stability and responsibility which reduce the turn over rate under normal conditions of employment. But there is also the probability that job instability and avoidance of marriage may be caused by the same personality trait (Mohanty 1988)

Kuttykrishnan and Suchetha (1989) stated that as a general characteristic of lower strata among women in rural

labour households of Kerala early marriage was very common The age at marriage revealed that 80 1 per cent of them were married before the age of 18

## 2 5 6 Dependency

Dependency was referred to the number of persons above the age of fourteen who are solely dependent on the respondent

Dipalı (1979) revealed that small families were in high participation score in comparison to big families

#### 2 5 7 Mass media participation

Alexander (1974) and Anantharaman (1991) did not find any influence of mass media participation on role expectation of farmers or labourers and on managerial efficiency of cassava farmers respectively

Renukaradhya (1983) found a significant relationship between mass media participation of trained farmers with their level of economic performance

Bhagat and Mathur (1989) reported that women's programmes and rural programmes which are educational in nature was preferred by farm women. They opined that radio provide education to them for improving their living increasing their knowledge and providing information on home improvement.

Shilaja (1990) stated that in less progressive villages, mass media participation showed positive and significant relationship with mixed farming productivity of large farm women

#### 2 5 8 Family background

Farm worker's efficiency is affected by his family background. A worker belonging to a farm family will tend to be more efficient than the worker coming from a non-farm family as the former enjoys the benefit of his early experience and also the experience of his family. The ratio of farm family workers to hired labourers coming from non farming background greatly affects the efficiency of labour (Dhondyal 1959)

Singh (1988) stated that cultural background of a worker affects his perception of the situation and helps to determine his inclination to perform a work. He also stated that family is a primary agency of social control not only transmitting explicit values and beliefs but even more importantly inducing types of character structures

# 2 5 9 Social participation

Terborg (1977) stated that homelife and family responsibilities are barriers to effective socialization

Renukaradhya (1983) found that majority of the trained farmers were in high social participation category with higher score of economic performance

Gowda (1988) observed that variation in ragi productivity of small and marginal farmers was influenced by social participation. He also observed that social participation contributed significantly for the variation in groundnut productivity of marginal farmers

## 2 5 10 Place of working

Stark (1981) reported that the circulatory migration approach emphasises risk minimisation rather than profit maximisation in explaining migration behaviour

Cole and Sanders (1985) and Todara (1971) opined that poor economic situation of agricultural labourers often push them to find better employment opportunities

Baby (1995) stated that agricultural labourers are forced to migrate to other places in order to find better employment opportunities

2 5 11 Intrinsic motivation

Author	Year	r Respondent	Relation
Koch	1961	industrial workers	positively related to job commitment
Lawler and Hall	1970	industrial workers	Positively related to job involvement
Hackman and Lawler	1971	industrial workers	positively related to job performance
Cummings and Bigelow	1976	blue and white collar workers	not related to job involve ment
Stone and Mowday	1977	industrial workers	related to job satisfaction
Orpen	1978	supervisors	positively related to performance
Gopal and Kumar	1 <b>97</b> 9	industrial workers	positively related to job involvement
Singh	1978	industrial workers	related to productivity

## 2 5 12 Cosmopolite orientation

Agrawal and Bansil (1969) stated that a man s outlook remains essentially narrow if he remains wedded to the place where he is born. This in turn affects his intellectual development leading to poor efficiency

Badiger (1979) observed that majority of the respondents from high urban contact group played dominant role in decision making in farm and home aspects in high proportion than the other category

Sumathy (1987) in her study on coffee growers reported that majority of the respondents were highly cosmopolite

Vinge (1987) stated that the experience gained outside her house enables a woman to enrich her family relationships through new outlook on tradition in a changing world. By continuously seeking connection with the world of science and culture she tries to become financially successful

Mulay (1988) indicated that farm women from villages where technology is being transferred are on the forward march

## 2 5 13 Economic motivation

Taylor (1911) stated that economic motivation of industrial worker was positively related to productivity

Miner (1965) found that the motivation of women changed with training and experience in a manner similar to that observed for men

Chandran (1989) reported a significant positive relationship of the economic motivation of pepper growers with their awareness and attitude towards development programmes and improved practices

Rajak and Sarkar (1991) reported that economic motivation of agricultural labourers was positively related to productivity

#### 2 5 14 Attitude towards one's work

Thurstone (1946) defined attitude as the degree of positive or negative effect associated with some psychological object towards which people can differ in varying degrees

Sharma (1972) defined attitude as a personal disposition which impels an individual to react to some object, or situations

			<u>-</u>
Author	Year	Respondent	Relation
Homans	1941	industrial workers	positively related to work output
Finley <u>et al</u>	1955	industrial workers	positively related to efficiency
Mehta	1955	industrial workers	positively related to productivity
Herzberg <u>et</u> <u>al</u>	1957	industrial workers	positively related to productivity
Reynolds	1964	employees	affects performance
Mongia	1976	industrial workers	influences worker s productivity
Padmanabhan	1981	agricultural labourers	significant positive relation to efficiency
Sharma and Sharma	1981	farm labourers	causes variation in working efficiency
Dwivedi	1985	industrial workers	affects work satisfaction
Sankaran	1986	agricultural labourers	related to efficiency

### 2 5 15 Credit orientation

Babu (1987) concluded that economic performance of grape growers had positive relationship with credit orientation

1

Thimmaraju (1989) revealed that economic performance of coconut growers were significantly related to credit orientation

## 2 5 16 Gregariousness

Roethlisberger and Dickson (1939) and Singh (1988) stated that gregariousness among industrial workers has a direct influence on their efficiency in production

Subramony (1979) reported a significant positive association between gregariousness and successfulness of supervisors under industrial conditions

2 5 17 Age

Author	Year	Respondent	Relation
Scott et al	1941	industrial workers	positively related to turn over
Gilmer	1961	industrial workers	negatively related to turn over
Harrell	1967	industrial workers	related to work satisfac faction
Schuler	1975	employees	related to job involve ment
Saal	<b>197</b> 8	employees	related to job involve ment
Sharma and Sharma	1981	farm labourers	negatively related to efficiency
Talukdar	1984	A D O	related to productivity
Reddy	1986	V E W	positively related to productivity
Sadhu and Singh	1989	agricultural labourers	related to productivity

#### 2 5 18 Education

Chaudhari (1968) stated that level of agricultural productivity was significantly related to the level of education in Indian agriculture

Besen (1971) during a study of productivity in the United States indicated a strong evidence for considering education as a determinant of productivity

Whether we talk of exploitation or turn our eyes to the employment generation, the role of literacy is significant. Not only this it is also instrumental in throwing a direct impact on the productivity of the workers. Particularly in an agrarian economy where the concept of mechanised or modern cultivation has gained a new momentum, education constitutes on outstanding place (Jha 1990)

Author	Year	Respondent	Relation
Mehta	1955	industrial workers	positively related to productivity
Ganguli	1958	industrial workers	positively related to efficiency
Harrell	1967	industrial workers	related to work satisfaction
Agrawal and Bansil	1969	agricultural labourers	positively related to efficiency
Sutermeister	1969	industrial workers	related to productivity
Ganguli	1975	industrial workers	related to efficiency

Shrivastava and Tyagi	1976	agricultural labourers	positively related to efficiency
Agrawal	1979	agricultural labourers	influences working capa city
Choudhary	1984	agricultural labourers	related to productivity
Singh	1988	industrial workers	related to productivity
Sadhu and Singh	1989	agricultural labourers	positively related to productivity
Jhingan	1990	agricultural labourers	positively related to efficiency
Rajak and Sarkar	1991	agricultural labourers	positively related to productivity

## 2 5 19 Caste

Dewett et al (1948) stated that caste has a profound influence on labour efficiency

Panikar (1979) in his study conducted in Kuttanad reported that agricultural labourers consists primarily of low caste Hindus like Ezhavas

Alexander (1981) stated that agricultural labour was the occupation of Harijans but developments such like the growth of population and scarcity of land pushed many members of higher castes into it

Sharma and Sharma (1981) reported that caste distinction influences labour efficiency of farm labourers

Yadav and Azad (1987) reported that number of female workers per household were higher in scheduled castes as compared to backward and upper caste groups with an average of 5 50 4 15 and 1 75 respectively

Sen (1985) stated that due to the low status associated with work in the agricultural fields this work is often done by members of the scheduled caste house holds in the south and scheduled tribe households in various parts of the country

Jhingan (1990) stated that if the society to which the workers belong is backward and is based on caste and creed relationships, workers will not work in co operation with workers belonging to other castes and thus labur efficiency will be low

Several other authors have also quoted that caste of agricultural labourers influence female labour participation and their productivity (Sisodia, 1985 Dak et al 1986, Jha 1990)

#### 2 5 20 Experience

Chambers English dictionary (1972) defines experience as practical acquaintance with any matter gained by trial or wisdom derived from the changes and trials of life

Jhingan (1990) stated that with the repetition of the same work, one gets specialisation in it. This specialisation enables him to do work in the best possible way which improves his skill

Author	Year	Respondent	Relation
Mehta	1955	industrial workers	positively related to productivity
Scott et al	1961	employees	related to productivity
Agrawal and Bansil	1969	agrıcultural labourers	positively related to efficiency
Sutermiester	1969	industrial workers	related to productivity
Schuler	1975	employees	positively related to job involvement
Singh	1988	industrial workers	related to productivity
Sadhu and Singh	1989	agricultural labourers	positively related to productivity

## 2 5 21 Competition orientation

Barnett (1953) stated that human beings are inherently lazy and are forced to exert themselves by economic threat of rivals. It is observed that the desire to build up the reputation of one s village is often instrumental in causing acceptance of projects, competition between individuals families castes and villages

Hirriyanniah (1983) revealed that the respondents belonging to different categories of competition orientation had exhibited the similar trend in their rational behaviour

Sumathy (1987) reported that majority of the farmers in her study were of high competition orientation

Anantharaman (1991) did not notice any relationship between orientation towards competition and managerial efficiency of cassava farmers

## 2 5 22 Independence

Hobbs et al (1964) constructed independence scale and found that the scores on this scale were significantly related to the farmer s net income

Singh (1967) found significant relationship between farmer s score on freedom orientation scale and the adoption of recommended practices

Supe and Singh (1969) revealed that the correlation coefficient between independence score and rationality quotient scores were not statistically significant

Shrivastava and Tyagi (1976) stated that the independence of agricultural labourers influenced their efficiency

Several authors have reported that independence of industrial workers is related to job involvement and job performance (Hackman and Lawler 1971 Hulin 1971 Organ 1975 Ruh et al 1975 Schuler 1975 Stone 1975 Rabinowitz et al 1977)

Hirriyannaiah (1983) observed that there was no significant difference in the ratio and behaviour of the respondents belonging to different categories of independence

Vinge (1987) stated that the desire for independence has made women play a role in the economic main stream

# 2 5 23 Knowledge

Knowledge as a component of behaviour plays an important role in the total behaviour of individuals Once knowledge is acquired and retained in the mind it produces changes in the thinking process and a sort of mental alcheming takes place. The result of their active functioning of knowledge may sometimes be seen in overt behaviour of individual

Dipali (1979) revealed that there was positive relationship between level of knowledge of rural women in farm practices and their degree of participation in agricultural operations

Padmanabhan (1981) observed a significant positive relationship between the knowledge of scientific agriculture and efficiency of male agricultural labourers whereas no relationship in the case of female agricultural labourers

Karthikeyan (1986) stated that agricultural labourers had more knowledge in the fields of irrigation after cultivation preparatory cultivation and harvesting while they

had less knowledge in the fields of plant protection manures and manuring and seeds and sowing

Several authors have revealed that knowledge affects worker s performance and is related to turnover (Reynolds 1964 Mohanty, 1988 Singh 1988)

2 5 24 Values related to agriculture

Author	Year	Respondent	Relation
Shepard	1970	industrial workers	related to job performance
Wanous	1974	employees	related to job involvement
Brief and Aldag	1975	industrial workers	related to job performance
Johnson <b>a</b> nd Stinson	1975	industrial workers	related to job performance
Organ	1975	industrial workers	related to job performance
Stone	1976	industrial workers	related to job satisfaction
Sharma and Sharma	1981	farm labourers	related to efficiency
Singh	1988	ındustrial workers	related to productivity

Singh and Sohal (1976) reported that all the four values namely scienticism individualism fatalism and activism were significantly interrelated and they have been consistently found to direct action in modern social systems while fatalism,

familism and passivism are typical of more traditional economically underdeveloped systems

Sethi (1982) stated that the traditional values do not favour female participation in agricultural work but they participate to enhance their earnings for the family to make both ends meet

#### 2 5 25 Satisfaction

Author	Year	Respondent	Relation
Herzberg et al	1957	employees	related to work performance
Korman	1968	employee	related to performance
Agrawal and Bansil	1969	agricultural labourers	positively related to efficiency
Kavanagh and Helpern	1970	employees	positively related to job satisfaction
Cherrington et al	1971	employee	no inherent relation to performance
Siegal and Bowen	1971	employees	related to performance
Jacobs and Solomon	1977	employees	related to performance
Sadhu and Singh	1977	agricultural labourers	positively related to job satisfaction
Orpen	1978	Supervisors	positively related to per formance
Mitra <u>et al</u>	1984	_	positively related to job s satisfaction
Mohanty	1988	supervisors	related to turnover
Singh	1988	industrial workers	related to productivity

## 2 5 26 Innovativeness

Rogers and Shoemaker (1971) defined innovativeness as the degree to which an individual is relatively earlier in adopting new ideas rather than other members of a social system

Sagar and Ray (1984) observed that innovation proneness to interest in and to seek changes in farming technologies and to introduce such changes when practical and feasible shall significantly contribute towards increased productivity of the farmers in general and the small farmers in particular

Gowda (1988) reported innovation proneness of farmers has relation with the productivity

Gangadharan (1993) opined that innovation is the degree of an individual s interest to seek changes in farming techniques and to introduce such changes into his own farm operations when found practical and feasible

#### 2 5 27 Religiosity

Shakhatreh (1992) stated that religiosity affects female labour participation in agriculture

Singh (1992) stated that the agricultural workers believe in traditions and they are marked by religiosity though its level varies with the type of workers. The level of religiosity is higher in case of local workers than of migrants.

Devi (1994) reported that mainly Hindus were found to be engaged in agricultural labour and very little porportion of respondents were Christians

#### 2 5 28 Political awareness

Alexander (1974) reported that political affiliation was not associated with role expectation of farmers but associated in the case of labourers whereas Subramony (1979) observed no association of this variable with the successfulness of industrial superVisors

Lukose (1982) found a significant association between political affiliation and satisfaction of labour performance and nature of relationship both during former days and at present

Vinge (1987) stated that political developments in India have been responsible for determining the role of women in a changing society

#### 2 5 29 Alienation

Singh (1972) in a study on agricultural workers found that they are alienated to some extent. The migrants are alienated due to the fact that they are powerless and alien to the society. But some local workers believe that gains from the agricultural produce are not shared equitably. so they feel isolated. Otherwise they are satisfied with the farmers

Mitchell (1975) stated that alienation denotes a socio psychological condition of the individual which involves his estrangement from certain aspects of his social existence

John (1976) stated that all pervasive nature of alienation as it affects every aspect of human activity makes it a problem that demands concrete resolution in the actual sphere of human activity even as the ambiguity of meaning that accompanies the experiences makes it both natural and necessary to seek perspectives upon the human problem in the most unexpected ways and from even the most unlikely sources

Several authors have studied the relation of the level of alienation with the job performance of industrial workers (Hulin and Blood 1968 Shepard 1970 Hackman and Lawler 1971 Hulin 1971 Schuler 1973 Siegel and Ruh 1973 Robey 1974 Brief and Aldag 1975 Johnson and Stinson 1975 Organ 1975 Ruh et al 1975)

The research finds genuine reasons to select these variables as all of them are least explored in the farm settings especially in the context of female agricultural labourers. Precisely it can be said that the present study is aimed at finding out the relationship of these variables with efficiency of women agricultural workers

# 2 6 Employment and wage pattern of agricultural labourers

Garg (1959) observed that a casual labourer gets work for wages only for about seven months remains unemployed for three months and gets self employment for two months

Sachdeva (1961) opined that an agricultural labourer is unemployed roughly for about four months in a year

Girı (1965) reported that women workers are mostly casual and are employed for about 134 days in a year 120 days in agricultural and 14 days in non agricultural labour

Pant (1965) opined that wages in Indian agriculture depend upon productivity and as productivity is very low wages will also be low. According to him wages of women and children are lower because the work done is less strenuous.

Pillai and Panikar (1965) reported that in Kerala the labourer and the members of his family reclived their wages partly in money but mostly in kird. After the harvest they

received a share of the crop more or less sufficient to maintain the family during the whole year

Singh and Singhal (1966) revealed that agricultural labourers could get employment for 134 days of which 120 days accounted for agricultural labour and 14 days for non labour They also started that agricultural agricultural wages lag behind industrial wages due to relatively low paying capacity of farmers and lack of collective bargaining among the Sanghyı (1967) reported that when employment is labourers available number of labourers will be more which will not increase the volume of employment but only tends to depress the wage rate

Sundharam (1970) stated that on an average the agricultural workers have only 200 days of labour and are idle for the rest of the year Only in those areas where there is double cropping there will be work throughout the year. Here too because of too large a number the bargaining position of the workers is low and hence wages are low

Hinge and Dhongada (1971) observed that in Maharashtra for females during the period from January to June there was relatively more unemployment and they find full employment from August till December during which they are busy for operations like weeding and harvesting. They also reported that women agricultural labourers were employed for 108 days in agriculture

and weeding harvesting and grasscutting were the major items of their work

Tandon and Dhondyal (1971) reported that farm wages vary from region to region depending upon local custom nature of work, standard of living and supply and demand for labour

According to Directorate of Economics and Statistics (1972) in Kerala one hectare of double cropped paddy field provides 300 man days of employment per year

National Sample Survey (1972 73) reported that the incidence of unemployment is higher among females and among casual labourers

Aggarwal (1973) reported that on an average an agricultural labourer of Ludhiana gets employment for 151 to 270 days in a year and they find supplementary employment in brick kiln

Bansil (1975) stated that the annual earnings of the casual workers are much smaller due to low wage rate. The farm workers are paid partly in kind and partly in cash and they receive perquisites in the form of breakfast lunch clothes etc.

Ganguli (1975) revealed that agriculture in India is seasonal in character which keeps the agriculturists engaged for four to five months in a year

According to Rural Labour Enquiry Report (1975) the average days of employment available to adult male agricultural labourers was 255 days and for adult female agricultural labourers it was 201 days

Chakravarthy (1976) observed that during peak agricultural season an active farm woman spends eight to nine hours in the farm three to four hours on taking care of cattle and three to four hours on other household work

Lal (1976) reported that the real wages in agriculture was highest in states such as Kerala and West Bengal He also opined that increase in wage was associated with the widespread introduction of new technology

Mamoria (1976) reported that there is a peak demand for labour in the harvesting season followed by transplanting and weeding Duration of employment in a year varies from 5 to 7 months in dry areas and 9 to 10 month in irrigated areas

Chambers and Harriss (1977) reported from a comparison of wage rates in twelve villages studied by the Cambridge Project that wage rates were higher in villages where production was more continuous and more labour intensive

Mann and Singh (1977) reported that the number of employment days per agricultural labour were 339 days for share croppers 335 days for workers working on contract basis and 233

days for casual workers On an average agricultural labour was employed for 294 days

Jose (1978) reported that the agricultural wage rates in Kerala have been among the highest compared to other states

Jayaraman (1979) stated that agricultural activities are at a peak only during the monsoon months June to September and once the monsoon crop is harvested agricultural activities come to an end Multiple cropping and livestock maintenance help to provide year round employment and income

Panikar (1979) reported that in Kuttanad during virippu and punja together a male agricultural labourer had work for about 124 days and a female agricultural labourer was employed for 132 days. He also reported that in Kuttanad wage rates of agricultural labourers are higher than that in the rest of Kerala due to the organised strength of workers which has a comparatively long tradition of trade union activity

Biplab (1980) stated that agricultural labour emerges as the major source of household income of agricultural labourers accounting for 56 per cent in Haryana 76 per cent in Ferozepur and 86 per cent in Gurdaspur He also stated that employers of Kerala and Tamil Nadu provide better terms as wages employment and homestead land

Mead (1980) stated that women find wage employment in rice processing and as maid servants doing sensal housework

They are usually hired to perform a variety, of tasks rather than one specific task

Mencher (1980) reported that even though wage rate is high in Kerala number of days for which employment is available for agricultural labour is less

Moser and Young (1981) stated that the stereotype of the housebound wife holds true for only a limited number of women (in third world countries) since just a small percentage of men earn regular wages. Most working class women have to supplement the family budget by undertaking a variety of paid unskilled income generating activities. Without this active economic participation their family would not survive

Sharma and Sharma (1981) stated that wage rates depend upon the labour availability and its demand in a particular locality. If the supply of labour is enough the farmers will engage adult males and will like to engage females or children at quite low wages but in an area with shortage of labour and comparatively high demand farmers will have to engage women and children even at higher wages due to non availability of men

Sethi (1982) observed that the wages of an agricultural labourer in Punjab vary from Rs 5 to Rs 20 depending upon the nature of the agricultural operations and the sex and age of the workers Agricultural activities like transplanting winnowing picking of cotton and threshing of paddy are paid a lower wage and wages of females are significantly lower than that of males

Chauhan (1983) stated that the landless labourers do not get sufficient work in agriculture for a substantial part of the year and the wages received by the landless labourers are also less mainly because of their weak bargaining power and near zero opportunity cost

Jaysankar and Narayan (1983) reported that a labourer on an average would get 258 days of employment in a year

Saikia (1983) reported that the average annual employment of females in farm activities was 51 63 days in marginal farms 73 13 days in small farms and 89 37 days in medium farms each day being reckoned as 8 hours of actual work

Gulathi (1984) reported that in Kerala in paddy cultivation operations are so designed that the sexes have particular roles to perform and the scheduled caste women are excluded even from certain operations generally done by females. She also reported that for any woman agricultural labourer the maximum number of days she can expect to get work in one transplanting season hardly ever exceeds 21 days. A woman agricultural labourer will get 3 5 days of work to do weeding in one season)

Balaraman (1985) revealed that on an average the wages paid to female worker is roughly two third to three fourth of the wages paid to male labourer

ŧ

Jaiswal and Singh (1985) stated that a women labourer total employment of 270 days on an average per annum Of 85 56 per cent was from agricultural sources and the rest from nonagricultural sources The break up of total employment monthwise revealed that women labour got the highest employment to the extent of 10 19 per cent in the month of April and per cent in each of the months of May November and January The lowest employment was in the months of July August and each accounting for about 6 3 per cent of the total September employment

Sisodia (1985) stated that on an average, female labour was utilised for 4 56 days per hectare of cropped land in 1982 83 compared to 7 84 days in 1977-78 About 15 per cent of total family labour was contributed by female members in ancillary agricultural activities

Whitehead (1985) argues that wage employment coexists with other forms of production of various kinds so demands on labour do not necessarily operate according to the principles of the labour market and wage employment. In addition, many people in third world countries do not earn the so called family wage in which one wage is sufficient for the whole family. Thus, women have to contribute to the family income through their involvement in production either as paid or unpaid labour.

Dantawala (1986) reported that female wages as a percentage of male wages at the all India level had been less than 70 per cent of male wages in all labour enquiries)

According to Haque and Sirohi (1986) during 1950 51 to 1982-83 the compound growth rate of average daily wage for agricultural labour varied between 4 99 per cent in West Bengal to 7 96 per cent in Kerala

Barkat (1987) revealed that in Bangladesh off farm activities constitute a primary source of employment and income of about one quarter of all households and one third of the labour force. For female workers off-farm activities accounted for one fifth of their total working time.

Goodman (1987) stated that according to the Neoclassical model unemployment caused by technological change is only temporary. If the market is freed automatic compensation will occur

Mies (1987) stated that apart from wage work in agriculture women also perform a number of subsistence tasks like collecting fuelwood vegetable and grass without which their families cannot survive

Parmar (1987) reported that in Sourashtra region the female worker is found to earn Rs 8 02 and Rs 6 90 average daily wage rate in developed and less developed villages respectively

Patnaik (1987) observed that in Haryana the number of days of employment that women obtained was only 39 per cent of the corresponding figure for men

Rajan (1987) reported that women find employment only for 138 days a year but men have work for atleast 208 days

The Hindu (1987) reported that in terms of money, the wage of an agricultural labourer has increased by 50 65 per cent in the last one decade and the real wage has actually declined by about 10 20 per cent because of the rise in the price of essential commodities

Yadav and Azad (1987) concluded that transplanting is one of the most important farm operations in which the women workers are engaged. Other important operations are weeding and harvesting

Pandey et al (1988) stated that the percentage of women to total family members employed in the farm was found to decrease with the size of holding but large farms had relatively higher employment of female labour than small and marginal farms

Punjabi and Sadhu (1988) stated that Bangladeshi women not only work in the fields but poverty forces them to participate in other types of hard manual labour such as road and building construction. In South East Asian countries, such as Indonesia, women are very active in the rice fields, a crop which usually requires intensive farming.

Chakraverty et al (1989) reported that level of employment per worker varied inversely with the farm size in both irrigated and rainfed villages of Mayurbanj district. They also reported that on the average total working days per worker was found to be 176 70 mandays on irrigated farms and 152 40 mandays on rainfed farms.

Jha (1990) estimated that in Bihar agricultural employment is available to male workers for 167 days and the female workers remain unemployed for a longer period of 197 days

Ramachandran (1990) reported that in Tamil Nadu when a plot of unirrigated land is converted to ground water irrigated land there is a multifold increase in labour absorption He reported that the average number of days of employment also at hired tasks for landless agricultural labourers was 140 days of which about 96 days spent at agricultural labour and about 44 were spent at non agricultural tasks

Roy (1990) stated that in Punjab rice farming system has traditionally involved women in providing labour for transplanting, harvesting and post harvest operations on the farm. The female labour involved in farming operations spend 37 22 per cent time per acre of land for transplanting

Sharma (1990) revealed that in Mathura district Uttar Pradesh 17 per cent bonded labourers were paid wages upto Rs 100

per month Another 57 per cent were paid within the range of 100 200 rupees per month The rest 26 per cent labourers were given the wages above Rs 200 per month These wages included payment in cash and kind

Kaur (1991) found that the maximum days for which a female can get work is about five months of which only for three months they get full employment Pawar et al (1991) reported that overall total employment for male agricultural labour in Maharashtra was 261 63 days and for female agricultural labour it was 256 45 days

Sentilnathan (1991) opined that seasonal unemployment and underemployment were the biggest problems faced by the agricultural labourers

Sudharani and Raju (1991) conducted a study in Andhra Pradesh and pointed out that in March August October November December January months female labour participation was maximum in paddy based cropping system. In August due to transplanting in October-November due to weeding in December January due to harvesting in March due to harvesting of second crop more female labour was needed.

Gautum and Meenakshi (1992) indicated that in Himachal Pradesh within agriculture labour force the proportion of women is more as compared to men and their contribution in agriculture/farm activities is also greater

Yadav et al (1992) stated that most women are willing to take up jobs to supplement their family income particularly activaties like knitting and dara (rung making)

Shah and Rathore (1993) stated that women agricultural labourers of Jodhpur received cash payment according to minimum wage act or rate prevalent in the area and more than one-third of them had monthly income ranging from Rs 1501 to Rs 2000

Devi (1994) stated that female agricultural labourers were engaged in agricultural labour for 104 days and in non agricultural labour for 37 days. During the months from May to October there were relatively more employment in the case of both male and female laborers

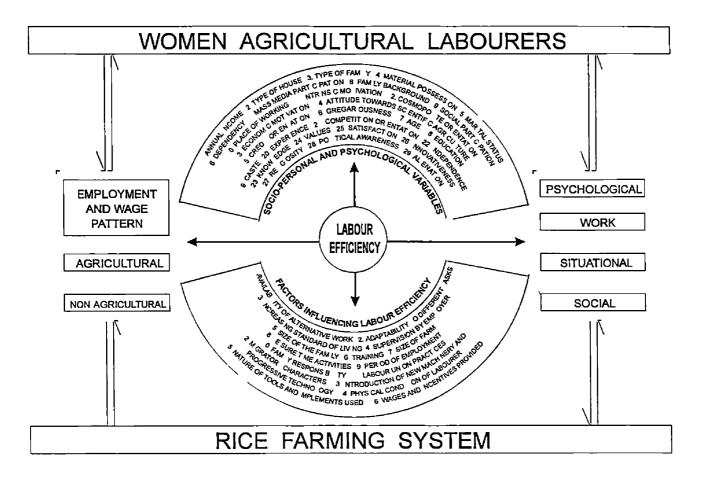


Fig 1 Conceptual model of the study

# Methodology

#### 3 METHODOLOGY

Designing, by forewarning the difficulties to come ensures against wasteful expenditure so we can be armed against them in advance. A research design is the arrangement of conditions for collection and analysis of data in a manner that aims to combine relevance to the research by adopting simple procedure

This chapter deals with methods and procedures followed in the various phases of research and they are given under the following heads

- 3 1 Locale of the study
- 3 2 Selection of the respondents
- 3 3 Selection of the variables for the study
- 3 4 Operationalisation and measurement of the variables
- 3 5 Procedure employed in data collection 9
- 3 6 Statistical tools used for the study
- 3 7 Hypotheses set for the study
- 3 1 Locale of the study
- 3 1 1 Selection of the study area

The study was conducted in Kollam district of Kerala and Kanyakumari district of Tamil Nadu where more or less similar agro-climatic conditions and cropping pattern exist Among the

southern districts of Kerala (Thiruvananthapuram Kollam Pathanamthitta, Alapuzha Kottayam Idukki and Ernakulam district) Kollam district has the highest number of rural women population (as per 1991 census) and has 23 00 per cent of the total workers as agricultural labourers. In Kanyakumari district 46 42 per cent of the gross cropped area is occupied by rice and 35 97 per cent of the total workers are agricultural labourers.

# 3 1 2 Brief description about study area

## 3 1 2 1 Kollam district

It is one of the important districts of Kerala as far as rice cultivation is concerned Nearly 6 00 per cent of the total rice area of Kerala is in this district. It contributes 7 00 per cent of total paddy production in the state and has an average productivity of 2 09 tonnes per hectare

The district is divided into 13 blocks and has 73 panchayats. It enjoys an annual rainfall of 2500 mm. The major rivers flowing through the district are Kallada and Ithikkara

The principal crops cultivated in the district are rice rubber, coconut, pepper and cashewnut. The main planting season of rice is April-May (first crop) and September October (second crop). Forty seven per cent of the area is under high yielding varieties of rice like Pavizham Jyothi and PTB-20. The major soil types are laterite and sandy loam soil.

#### 3 1 2 2 Kanyakumari district

is the southern most district in Tamil Nadu having 40,000 ha area under rice accounting for 9 00 per cent of and 12 00 per cent of paddy production in Tamil Nadu with average productivity of 5 95 tonnes per hectare It is surrounded in the north east by Nellai district north west north and bу Thiruvananthapuram district of Kerala west by the Arabian sea in the south by the Indian ocean It has four taluks and and The average rainfall is 1450 mm and 37 00 per cent nine blocks area under cultivation is irrigated The important rivers flowing in the district are Paraliyar and Kothayar which unite to form the Thambaraparani, Valliyaru Thoovalaru and Mullayar Nearly 33 00 per cent of area is occupied by forests The major soil types in the district are red loam, laterite and coastal alluvium

Paddy, cassava, coconut banana and rubber are the principal crops grown in the district Rice is planted in April May (first crop) and October-November (second crop) and 83 00 per cent of area is covered by high yielding varieties of rice namely ASD 16 ADT 37 Ponmani and TPS 3 The fertilizer consumption per unit area of gross cropped area is 60 25 35 kg/ha

# 3 2 Selection of the respondents

#### 3 2 1 Selection of blocks and panchayats

Out of the thirteen blocks in Kollam district. two blocks viz Mukhathala and Ithikkara were selected at random Three panchayats each from the two selected blocks were selected Accordingly in Kollam district Mevvanadu Thirukovilyattom and Vadekkayila panchayats from Mukhathala block and Athichanalloor, Chathanoor and Poothakkulam panchayats from Ithikkara block were selected Out of the nine blocks Kanyakumari district, two blocks viz Killiyoor and Thiruvattar were selected at random Keezhkulam. Nattalam and Middalam panchayats from Killiyoor block and Athur Thiruvattar and Kattathurai panchayats from Thiruvattar block were selected for the study

## 3 2 2 Selection of the labour respondents

The respondents of the study were selected by keeping the following conditions

- The respondents should derive major portion of their income by rendering service as hired agricultural labourers
- They should have worked as agricultural labourers for atleast three consecutive paddy crop seasons so as to know about the different agricultural operations involved in rice farming

A list of women agricultural labourers engaged in rice farming was prepared in consultation with the extension personnel and farmers in the concerned panchayats. From this list, twenty five women agricultural labourers were selected at random from each panchayat. Altogether 300 women agricultural labourers were selected for the study at the rate of 150 from each district. The list of blocks, panchayats and number of women agricultural labourers selected for the study from each district is furnished in Table 1 and the map showing the locale of the study is depicted in Fig. 2

## 3 3 Selection of the variables for the study

#### 3 3 1 Dependent variable

The objective of the study necessitated labour efficiency of women agricultural labourers as the dependent variable for the study

## 3 3 2 Independent variables

The independent variables in the study refers to the socio-personal and psychological factors of women agricultural labourers. The independent variables for the present study was selected following the procedure outlined here under

Based on the review of literature a list of 29 variables that could possibly establish a relationship with

Table & Location of study and number of farmers selected

	State _	District		Block		Panchayat	No of momen agricultural labourers
1	Kerala	Kollam	1	Muƙhathala	1	Meyyanadu	25
					2	Thirukovilvattom	25
					3	Vadekkavı la	25
			2	Ithikkara	1	Athichanalloor	25
					2	Chathanoor	25
					3	Poothakkulam	25
							150
2	Tamıl Nadu	Kanyakumari	1	Killiyoor	1	Keezhkulam	25
					2	Nattalae	25
					3	Middalam	25
			2	Thiruvattar	1	Athur	25
					2	Thiruvattar	25
					3	Kattathuraı	25
							150
		Total sample size					300

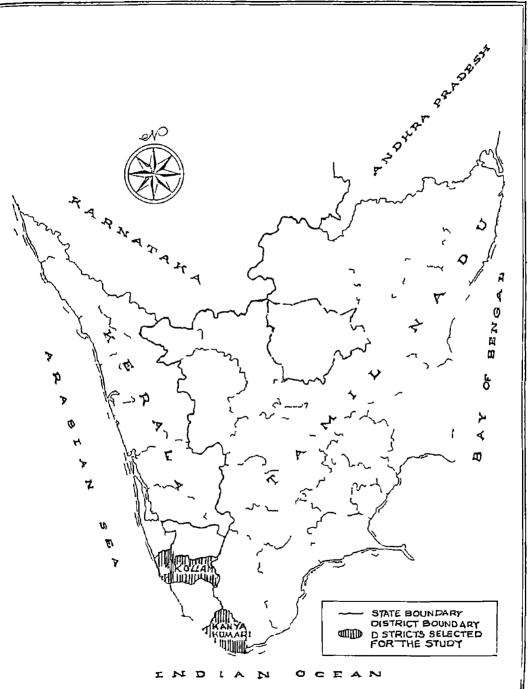


FIG 2 MAP SHOWING THE DISTRICTS SELECTED FOR THE STUDY

labour efficiency as contemplated in the theoretical orientation chapter was prepared. The list was sent to 100 judges comprising Professors Associate Professors and Assistant Professors of the Tamil Nadu and Kerala Agricultural Universities and Scientists of the Indian Agricultural Research Institute and other ICAR Scientists with social science background. They were requested to evaluate the variables critically and indicate the relevancy of each variable in influencing labour efficiency on a five point continuum of 'most important, more important 'important, 'less important and least important with weightage of 5 4 3, 2 and 1 respectively (Appendix I) Out of 100 experts, 60 returned the list after recording their judgement

Based on the responses of the 60 judges, percentage score was worked out for each independent variable Percentage score was calculated by the ratio of scores obtained to the maximum possible scores multiplied by 100 The independent variable which had 75 or more as percentage score was included in the study The variables with their corresponding percentage score are given in Appendix II Finally 19 independent variables viz, age, education caste experience in rice farming, intrinsic motivation, media participation competition orientation, independence, knowledge of paddy cosmopolite orientation, economic motivation, values related to agriculture, gregariousness, attitude towards scientific satisfaction agriculture, innovativeness religiosity political awareness and alienation were selected for the study

# 3 4 Operationalisation and measurement of the variables

#### 3 4 1 Dependent variable - Labour efficiency

It was measured with the help of a scale developed for the study In this section a review on various aspects of measurement of labour efficiency is attempted so as to provide a justifiable footing to the measurement procedure of labour efficiency adopted for this study

The labour efficiency index is composite, in the final analysis it reflects the realisation of many other economic objectives such as reduction in the cost of production, degree of specialisation effectiveness of capital investments and use of basic funds (Prudensky 1964) The post war direction of economic thought towards the analysis of the problems involved in the growth and development has led to the resurgence of interest into the dynamics of labour productivity

#### 3 4 1 1 Approaches and measurement tools developed

The possible approaches for measuring labour efficiency as suggested by various authors are presented here

Davis (1951) stated that labour efficiency is the ratio of output to the number of workers employed for the fabrication of the former and which is measured by the quantity of articles produced in a given unit of time Siegel (1961) stated that | a

general commonsense definition of a concept like productivity, however, admits numerous measures which fall into three major categories - physical productivity financial productivity and net output productivity

Bronislaw (1964) of Polish Academy of Sciences said that labour efficiency is the sum of the use value produced (products or material services) per worker employed in material production. It is always calculated with reference to some unit of time. Dovrings (1967) reported that labour productivity means the income of the population engaged in agriculture and can be measured in terms of output per worker. Hayani and Rattan (1970) accounted agricultural labour productivity differences in developed countries and of less developed countries by using Cobb Douglas Production function. They incorporated the independent variables like land, labour, livestock fertilizers machinery, education and technical manpower.

Barnard and Nix (1973) stated that the overall efficiency of labour can be measured by relating a total farm output measure to the input costs and comparing with standards. The general form of the calculation is (Net output / labour cost) x 100 Standard Man Days (S M D) can also be used. A standard Man Day (once called 'Man work unit') is eight hours of work supplied by an average worker. The number of S M Ds theoretically required is compared with the number available.

Pasour (1981) suggested that a level of performance which is achievable only under ideal conditions of perfect knowledge is not an appropriate standard against which to measure real performance. In a similar vein he argues that performance standards derived on the assumption of profit maximisation is not realistic. A third area of controversy raises questions about the accuracy of empirical measures

The more refined systems of measurement of labour efficiency, in particular value added per man-hour are of importance chiefly in economically advanced countries where it is intended to compare labour efficiency in agriculture with that of other occupations, or where it is necessary for social purposes to compare the income and productivity of workers in agriculture with those in other occupations. They are of less importance in developing countries where there is commonly abundance of farm labour, and where farm workers are often seasonally employed or underemployed except at times of peak labour demand (Shafi, 1981)

Russell and Young (1983) viewed that it is valid to try to estimate producers performance in terms of technical efficiency, since to a large extent the latter would avoid many of the criticisms levied upon more general efficiency concepts

The above systems of measurement of labour efficiency measured only the partial productivity Mongia (1976) stated

that partial productivity ratio do not measure changes in the efficiency of that particular resource only nor of productive efficiency generally. The progress cannot be assigned to labour or capital but we have to take into account various factors which affect efficiency. These factors are quality changes in factors of production, technological changes and scale of production

Another system of assessment of labour efficiency adopted by many workers was by functional approach on the basis of certain efficiency criteria

Hirsch (1947) stated that quality of manpower state of labour relations, employee morale quality of capital resources quality and kinds of materials, production processes and weather are to be considered while measuring productivity. Dewett et al (1948) stated that two main components to analyse labour efficiency are 'power to do work' and 'will to do work. The 'power to do work' depends upon the physique, health, skill in doing work and resourcefulness of the labourers. The will to do work' reflects his mental qualities like ambition to rise, sense of duty honesty, perseverance intelligence and sense of responsibility. Apart from these two social and situational factors should also be considered

Smith (1955) suggested that the following criteria may be considered while assessing the efficiency of workers general dependability neatness and orderliness of work, skill amount of acceptable work produced application of time interest and energy to duties knowledge of duties and related information ability to learn and profit from experiences commonsense initiative and resourcefulness co-operativeness and ability to work with and for others

Rajappa (1976) rated the employees of a textile mill on the basis of the following criteria knows job well hardworking, responsible active, co operative, friendly, faithful and lazy Padmanabhan (1981) considered the following ten efficiency criteria for evaluating the efficiency of agricultural labourers quantity of work output per day quality of the work done (orderliness, neatness, completeness etc.) interest in doing work skill in doing the work general dependability, knowledge regarding scientific agricultural practices responsibility punctuality sincerity and obedience

Pestonjee (1988) developed a performance rating scale to ascertain the level of efficiency of blue collar as well as white collar workers. It is a likert type scale consisting of 13 items—quality of work amount of work expended on the job, speed, quantity of work, capacity of work performance—care—in handling company property ability to work without supervision ability to handle different jobs, dependability attendance—and punctuality planning ability initiative on the job and overall work performance with five response alternative—The immediate

superior officer was asked to rate the performance of the workers Singh (1988) stated that several investigators have laid emphasis upon the environmental situational attitudinal and personality factors as determinants of job performance / productivity of employees

Thus most of the scales developed to measure labour efficiency belonged to functional approach. In the above methods, the employer was asked to rate the labourers engaged by him. In this study the agricultural labourers were asked to rate themselves on well defined items so as to reflect their efficiency either directly or indirectly.

## 3 4 1 2 Development of labour efficiency scale

# 3 4 1 2 1 Operationalisation

Labour efficiency is operationalised in line with the concept of labour efficiency derived for the study

Labour efficiency is operationally defined as the physical and mental ability of an individual to do productive work in the right and just manner to achieve the desired result

## 3 4 1 2 2 Scale development procedure

The main aim behind the scale development was to construct a scale of general nature so as to enlarge the scope of application of the scale to measure labour efficiency of

agricultural labourers not only with reference to rice farming system but also in any other single crop enterprise. The scale was developed by functional approach as it carries more meaning in the context of agricultural labourers

## 3 4 1 2 2 1 Item generation

The first step in the development of the scale was to identify all possible items reflecting labour efficiency of agricultural labourers. The primary source for item collection was literature discussion with experts in related fields and through critical incident technique. The collected items were screened by verifying its applicability for various agricultural situations. Altogether 115 items were generated and theoretically classified under four major dimensions namely psychological, work, situational and social dimensions (Appendix IV). The appropriateness of the items were pretested with a group of agricultural labourers.

#### 3 4 1 2 2 2 Preliminary screening of items

The relevancy of the 115 items generated was established by sending these items to 100 judges with proper instructions (Appendix III) Experts in the field of extension economics and management were selected as judges. The judges were asked to indicate the relevancy of items on a three point continuum of more relevant relevant and less relevant.

Sixty judges responded The mean score percentage for each item was worked out and are presented in Appendix IV The item having mean score percentage of 80 and above were selected for the study This selection procedure yielded 58 items

## 3 4 1 2 2 3 Item analysis

It refers to a set of procedures that is applied to know the indices of truthfulness of items (Singh 1986) Item difficulty, discrimination index correlation of item score with total score are the most common indices used in item analysis (Anastasi 1961 and Guilford 1971)

Item analysis was done on the responses of two groups of agricultural labourers, one belonging to Kollam district and the other Kanyakumari district. The 58 items selected were administered to 100 agricultural labourers selected randomly from the non-sample villages of two districts viz. Kollam in Kerala and Kanyakumari in Tamil Nadu. The respondents were asked to give their responses on a five point continuum of 'strongly agree' 'agree', 'undecided' 'disagree' and strongly disagree'. The responses were quantified by alloting scores of 5 4 3 2 and 1 for the above mentioned response categories in that order as followed by Mathew (1989) while developing managerial activity scale and Anantharaman (1991) for managerial efficiency scale

#### 3 4 1 2 2 3 1 Item discrimination

It refers to the power of an item to discriminate the low efficiency from the high efficiency category of agricultural labourers. The total score for each respondent was found Following the suggestion of Kelley (1939) high and low level groups were formed by grouping the respondents whose total score fell within top and bottom 27 per cent respectively. The values of critical ratio were used as discrimination index as suggested by Singh (1986) and followed by Nehru (1993). The critical ratio (t - value) of each item was calculated using the formula given by Edwards (1957)

## 3 4 1 2 2 3 2 Item - total score correlation

The correlation of each item score with total score yields a measure of internal consistency (Anastasi 1961) Using Pearson's product-moment method correlation was worked out for each item between item score and total score of individual

#### 3 4 1 2 2 3 3 Selection of items for final scale

The results of the item analysis of the 58 items performed on the basis of discrimination index and item total score correlation are presented in Appendix V Thirty two items which had significant discrimination and item total score correlation were selected for inclusion in the final scale

#### 3 4 1 2 2 4 Classification of selected items into components

Several ways of grouping the items into dimensions being in vogue both on theoretical lines and by statistical measures Factor analysis Principal Component Analysis Mc Linkage Analysis and Cluster analysis are some of the statistical methods widely being used for grouping of objects Considering its simplicity effectiveness and novelty in application in the field of agricultural extension cluster analysis as suggested by Chatfield and Collins (1980) which was hitherto mostly used in biometrics was employed in the study This classification aided analysing and interpreting the labour efficiency of women agricultural labourers with respect to various dimensions delineated from the cluster analysis

## 3 4 1 2 2 4 1 Cluster analysis

Cluster analysis a simple form of correlational analysis is a useful technique in itself and can also be used as a preliminary step in some of the grouping methods (Benjamin. 1967) Cluster analysis is the general procedure by which we objectively group together entities on the basis of their similarities or differences (Sokal and Sneath 1963 Bignen 1970 and Tyron and Bailey, 1970) According to Chansarkar (1987) one can either group together the general properties of the objects called clustering of variables V analysis or group together the objects O analysis

The basic criterion for cluster analysis technique is to allocate a set of individuals or objects to a set of mutually exclusive, exhaustive groups such that the individuals or objects within a group are similar to one another while individuals or objects in different groups are dissimilar In order to carry out a cluster analysis the similarity (or dissimilarity) of every pair of individuals is measured and there are many ways of doing this while the similarities are sometimes observed directly in other cases they are derived from the data in an appropriate way Lin et al (1986) enlisted two major classes of similarity measures unicriterion and multicriterion For the former there are four groups euclidean distance standardised distance (ds) dissimilarity index (D) and correlation measure Amongst these euclidean distance proposed by Hanson (1970) and used by Mungomery et al (1974) and Johnson (1977) is one of the most common measures of dissimilarity

Since the items included in the present scale represented the unicriterion of labour efficiency euclidean distance was used in the present study and the same for every pair of items was calculated using the formula

$$d^{2}ii - \mathop{\stackrel{q}{\underset{j-i}{\stackrel{}{\stackrel{}{\stackrel{}}{\stackrel{}}{\stackrel{}}{\stackrel{}}{\stackrel{}}}}}}(Xij Xij)^{2}$$

where d<sup>2</sup>ii - euclidean distance between items i and i

(Xij Xi'j)<sup>2</sup> - difference between the scores of items i and
i' for the j<sup>th</sup> respondent

Having calculated the pair wise euclidean distance of items grouping of items into clusters was carried out by employing the method suggested by Tocher as given in Singh and Chaudhary (1979) The various steps involved in Tocher method are described below

In the first step of grouping the items into distinct clusters the items are arranged in order of their relative distances from one another in ascending order in the form of a matrix. The euclidean distance matrix of 32 items of labour efficiency scale is given in Appendix VIII

In the next step the two items having smallest distance from each other are considered to form a cluster

To the above two items a third item having smallest average euclidean distance from the first two populations is added

Then the nearest fourth item is added and it is continued till there is a disrupt increase in the average euclidean distance value. This completes the formation of the first cluster

The above steps are repeated to form second and subsequent clusters till all the items are included into one or other cluster. The above process can be explained by the example as under. It is considered that items A and B are having the

smallest euclidean distance and this is the first cluster. To this item C having smallest distance from A and B is added. Now with 3 items in a cluster there are  $n(n \ 1)/2$  possible item distances is  $3(3-1)/2 \ 3$  the distance from item A to B B to C and A to C. The total euclidean distance values is then equal to  $d^2 (A > B) + d^2 (B -> C) + d^2 (A > C)$  which is termed as  $d^2 = After$  adding item C in cluster 1 there is an increase in  $d^2 = After$  value is  $d^2 = A^2 + A^2$ 

Before adding item C to cluster 1 there is only one cluster distance (p) from item A to B ie p 1 After including the item C there are 3(3-1)/2 3 cluster distances say n-3 Thus there is an increase in the number of combinations that is n p 3-1 = 2 The average increase after adding item C is (d<sup>2</sup>3 d<sup>2</sup>2)/2 This average increase in d<sup>2</sup> distance is permissible till this increase is approximately near to maximum d<sup>2</sup> value between any two populations in the first row of the matrix where euclidean distance values are arranged in increasing order of magnitude By employing this process various clusters are formed till all the items are included in one or other cluster. The results of the cluster analysis and the various dimensions of labour efficiency identified are presented under results chapter

## 3 4 1 2 2 4 2 Labelling of clusters

The items grouped into various clusters employing Tocher method were considered to represent the various dimensions

of labour efficiency Labelling was done by taking into consideration the common content of the items grouped under each cluster as followed by Nehru (1993) and Ramanathan (1995)

## 3 4 1 2 3 Final format of the scale and quantifying procedure

The final format of the scale contained the dimensions and the items grouped under each of the dimensions (Part B of Appendix IX) The response categories for the items and the scores allotted for the response categories are the same as described in the item analysis part

Computation of individual scores was done for each dimension derived by cluster analysis and for labour efficiency as a whole According to Bennett and Bowers (1976) there are several ways of measuring the factor from a simple method of using the score which an individual obtains on variables, which best represent the factor to sophisticated estimation methods based on factor loadings of all variables on that factor

In the present study, dimension score was derived by simple addition of the scores obtained by individuals on the items grouped into a dimension This can be denoted as

$$\frac{1}{5}$$
 ti  $t_1+t_2+t_3+$  + tn

where  $t_1$   $t_n$  refers to individual s score on items Labour efficiency score was computed by summing the dimension-wise scores as

$$\sum_{i=1}^{n} Di = D1+D2+D3+ +Dn$$

where  $\mathbf{D_1}$   $\mathbf{D_n}$  refers to individual scores on dimensions

The differential weightages were not given to items because all the items selected in the final scale had statistically significant item validity indices and hence it was assumed that their contribution towards efficiency were on par Moreover as there was variation in the number of items clustered under different dimensions that itself had accounted for differential weights for different dimensions

The managerial efficiency scale of Anantharaman (1991) and farmer-labourer relationship scale of Ramanathan (1995) also did not have differential weights for items and total scores were computed by simple addition of item scores

The final format of the scale given in Appendix IX has 32 items grouped under ten dimensions. The minimum score obtainable by a respondent by using the scale is 32 and the maximum is 160. The average efficiency score obtained by a group

of respondents to whom the scale is applied is worked out and this score is used to categorise the women agricultural labourers as high and low groups. High group refers to those women agricultural labourers whose efficiency score is higher than the average score and the women agricultural labourers having low efficiency score come under low group

# 3 4 1 2 4 Standardisation of the scale

The scale has been standardised by establishing the reliability and validity of the scale

# 3 4 1 2 4 1 Reliability of the scale

The reliability of a test refers to the consistency of scores obtained by some individuals on different occasion or with different sets of equivalent forms (Anastasi 1961) study reliability was determined by split half method (odd even The scale was administered to 100 women agricultural method) labourers of non sample villages of Kollam and Kanyakumari Pearson s product moment correlation was worked out districts between the two sets of labour efficiency scores to obtain reliability of the half test Using Spearman Brown prophesy formula, the reliability of the whole test was worked out This worked out to be 0 9245 which was significant indicating reliability of the scale

## 3 4 1 2 4 2 Validity of the scale

A scale is said to be valid when it actually measures what it claims to measure (Goode and Hatt 1952) The validity of the scale was found by using the following methods

## 3 4 1 2 4 2 1 Content validity

It is concerned with whether or not the test covers a representative sample of behaviour domain to be measured (Anastasi 1961) This was ensured during the preparation of the scale itself during which time utmost care was taken to include all the items to represent the universe of contents

## 3 4 1 2 4 2 2 Construct validity

The construct validity of a test is the extent to which the test may be said to measure the theoretical construct or trait. In this study based on perusal of literature self concept was used as the construct. The test was administered to 100 respondents of non sample villages of Kollam and Kanyakumari districts. Correlation was worked out between the self concept scores and labour efficiency scores. A significant correlation of 0 6057 was obtained indicating that the scale has construct validity

## 3 4 2 Independent variables

## 3 4 2 1 Age

Age has been taken as the number of completed years of respondents at the time of enquiry and chronological age was considered as such

£

## 3 4 2 2 Education

Education is conceptualised as the extent of non-formal and formal education an individual possessed. The scoring procedure was as follows illiterate-1 can read and write 2. One score was added for every successful completion of formal schooling. The same scoring procedure was followed by Menon (1995).

## 3 4 2 3 Caste

The categorisation followed in the census report (1991) was adopted All the respondents were classified into three categories as forward, backward and scheduled caste assigning scores of 3 2 and 1 respectively

# 3 4 2 4 Experience in rice farming

It is defined as the number of years since the respondent has been involved in rice farming

In the present study farming experience is measured in terms of number of years the respondent has been engaged in rice

farming The same type of measurement was followed by Anbalagan (1974) and Shilaja (1990)

1

## 3 4 2 5 Mass media participation

It is defined as the extent to which the respondent is exposed to different mass media of communication such as radio television newspaper, leaflets etc. A score of 3 2 and 1 was assigned for the responses of regularly occasionally and never' respectively. The possible score ranged from 4 to 12. The same procedure was suggested by Trivedi (1963)

#### 3 4 2 6 Intrinsic motivation

It refers to the degree of feeling of accomplishment or of personnel worth as perceived by the labourer herself. Here the only requirement is that the outcome be valued by the individual herself. When an individual anticipates obtaining some valued outcome as a result of a contemplated action or course of action that outcome may be termed as incentive for engaging in the action (Hackman and Lawler, 1971). This variable was measured by using the scale developed by Lawler and Hall (1970). The scale consisted of four statements and the possible score ranged from 4 to 20. Rating was on a five point continuum 'strongly agree 'agree undecided', disagree' and 'strongly disagree

# 3 4 2 7 Competition orientation

It is operationally defined as the degree to which a woman agricultural labourer is oriented to place herself in a competitive situation in relation to others for projecting her excellence in farming

In the present study the scale developed by Singh (1981) was used to determine the competitive orientation of respondents with slight modification in the scoring procedure Instead of five point continuum of response a dichotomous pattern 'agree or disagree was followed A score of 2 was given  $\mathbf{of}$ for the 'agree response and 1 score for disagree response in The scoring procedure the case of positive statements reversed in the case of negative statements The score obtained on each statement was summated to obtain the total score of The maximum score obtainable by a respondent was respondent and a minimum of 5

## 3 4 2 8 Independence

Independence of an individual is characterised by an orientation towards evaluating means in terms οf the instrumentality and efficiency and not submit to social judgements or approval in making decision between alternative In the present study this value dimension was measured by means using the independence scale developed by Supe and Singh (1969)

with modification in the scoring procedure. Instead of a five point continuum of response as used by Supe and Singh in this study a dichotomous pattern of response (Agree/Disagree) was followed as it was considered difficult for the women agricultural labourers to respond on a five point continuum. This scale consists of six statements of which the first five statements were positive while the last statement was negative. A score of 2 was assigned for the Agree response and 1 score for Disagree response in the case of positive statements and scoring procedure was reversed for negative statements. The scores obtained on each statement were cumulated to obtain the total score

## 3 4 2 9 Knowledge of paddy

In the present study knowledge refers to the information possessed by a woman agricultural labourer regarding scientific crop production Knowledge of women agricultural labourers regarding paddy was measured employing a teacher made knowledge test 13 items were included A score of 1 was assigned for correct response and a score of 0 for incorrect response The total obtainable score was 13

## 3 4 2 10 Cosmopolite orientation

A cosmopolite individual has some interest in the community and maintains a minimum relationship within the community but she is highly oriented to the problems and affairs

outside the community and regards herself as part of outside world. To assess the cosmopolite orientation of respondents, the statements given by Moulik and Lokhande (1969) were used with some modifications in the weights assigned to the statements. The respondents were asked to rate each statement on three point continuum viz Agree 'Undecided 'Disagree For positive statements 3, 2 and 1 scores were given for Agree Undecided and Disagree responses, respectively and the reverse order of scoring was followed for negative statements

#### 3 4 2 11 Economic motivation

It was operationalised in terms of profit maximisation and the relative value placed by a respondent on economic ends. It was measured using the scale developed by Supe (1969). The scale consisted of 7 statements. The responses were collected in a five point continuum as strongly agree agree undecided disagree and strongly disagree with assigned scores of 5 4 3 2 and 1 respectively for positive statements. The scoring was reversed in the case of negative statements. The scores obtained by an individual on all statements were added up to get the economic motivation score of the individual

#### 3 4 2 12 Values related to agriculture

Beal and Sibley (1967) observed that values are the standards upon which evaluations are made the criteria by which

both ends and means are chosen Consequently an individual is emotionally committed to standards in such a manner that they influence guide or direct his behaviour. This study takes into account the nature of values held by a woman agricultural labourer about agriculture and related tasks.

For quantifying this variable the scale developed by Alexander (1982) was used with slight modification. A score of 1 was given for response indicating belief in traditional or irrational values (for Disagree responses) and a score of 2 for a response indicating belief in modern or rational values (for Agree responses). The scoring procedure was reversed for statement No 2 since it is a negative statement. The scores of each respondent on the eight statements were summed up to obtain the scale value.

#### 3 4 2 13 Satisfaction

Satisfaction was operationalised as contentment of the respondents in their basic needs family needs as well as social needs Satisfaction was measured by using the scale developed by Sinha and Sharma (1980) with slight modifications. There were eight statements in the scale and response was obtained in a 5 point continuum. Scores of 5, 4, 3, 2, and 1 were assigned for 'most satisfied', more satisfied, 'satisfied' less satisfied and 'least satisfied respectively

#### 3 4 2 14 Gregariousness

It was operationalised as a tendency habit or desire to be with other people or the ability or inclination of a person to seek and enjoy the company of other people and collegues Schedule developed by Muthiah (1981) containing 3 positive and 1 negative statement was used For positive statements 4, 3 2 1 score were assigned for 'most frequent 'frequent 'less frequent' and 'least frequent responses respectively The scoring pattern was reversed for the negative statement

## 3 4 2 15 Attitude towards scientific agriculture

An arbitrary scale was developed to measure attitude towards scientific agriculture by Meera (1981) Same scale was used by Devi (1994) also

It consisted of 5 statements and response was obtained in a five point continuum with scores of 5 4 3 2 and 1 to 'strongly agree 'agree', 'undecided', disagree and strongly disagree responses respectively. For negative statements the scores were in the reverse order. The score of each respondent was obtained by adding up the score corresponding to their response for each statement.

#### 3 4 2 16 Innovativeness

Innovativeness was operationalised as the respondents readiness to accept any new information or practice when compared to other members of the social system

The innovativeness scale of Feaster (1968) with slight modification was used in this study The scale consisted of eight statements For the first 4 statements a score of 3 2 and 1 was given to ves undecided and no responses respectively Scoring procedure was reversed in the case of last The summation of the score obtained by statements respondent for all the statements indicated the innovativeness score

# 3 4 2 17 Religiosity

Religiosity is referred as any system of belief or worship on some higher unseen controlling power or powers with the emotion and morality connected therewith

In this study the scale developed by Singh (1992) has been used. The scale consisted of eight statements. A score of 2 and 1 was assigned for 'yes and no responses respectively. The religiosity score for each respondent was calculated by adding the score for all the eight statements.

#### 3 4 2 18 Political awareness

It is the state of being aware of the political affairs of the Government Political awareness in this study was measured by getting the response of the respondents on five questions reflecting their awareness on the political affairs A score of 1 was given for correct response and 0 score for

incorrect response Total score was got by adding up the scores on all the 5 questions Same scale was used by Singh (1992)

#### 3 4 2 19 Alienation

Alienation is that condition when man does not experience himself as the active bearer of his own power and richness, but as an impoverished thing dependent on powers outside of himself (Fromm 1955) It is a general syndrome made up of a number of different objective conditions and subjective status which emerge from certain relationships between workers and the socio-technical setting of employment (Blauner, 1965)

The scale on alienation was developed by Kureshi and Dutt (1979) The same scale was applied with slight modifications. In the original one the respondents were asked to answer by agreeing to one of four alternative responses. Since the study is on women agricultural labourers, the response was obtained by agree/disagree pattern allotting scores of 2 and 1 respectively.

## 3 4 3 Employment and wage pattern

Bishnoi (1966) defined employment as a state of being engaged in productive work Continuous engagement in such work with sufficient amount of labour put in and an adequate reward flowing from it constitute full employment

Þ

Female participation in agriculture is sensitive to the range of activities included as part of agricultural production for example field work in crop production, processing and animal husbandry. Its measurement depends on the rigidity of the sexual division of labour and on the degree to which either male or female tasks are included in the definition of agricultural production (Deere and Leal, 1982)

There are two basic approaches for measuring the work force. The gainful worker appraoch has a broad reference period and stresses the usual activity. The labour force approach has a more limited reference period considering those who were working during a reference day or week prior to the survey. Of the two the 'gainful worker approach would better enumerate women workers since it would catch more seasonal and sporadic work (provided that work is counted as work) (Fong 1982)

In this study particulars regarding the activities in which women agricultural labourers are engaged with respect to paddy cultivation the extent of employment in different crop seasons, lean season and their off seasonal activities and income pattern from the respective employment activities were collected from the two states. The data was collected at fortnightly intervals for a period of one year by selecting subsampling of 10 per cent of total sample from each state using a structured schedule (Appendix VII)

# 3 5 Procedure employed in data collection

The data collection was done using a structured interview schedule prepared for the purpose of the study (Appendix IX) The interview schedule consisted of two parts Part A was used to collect information on various independent variables Part B was used to gather the response of women agricultural labourers on the labour efficiency scale and factors influencing labour efficiency

#### 3 6 Statistical tools used for the study

The data collected from the respondents were scored, tabulated and analysed using appropriate statistical methods. Assuming that the data were normally distributed more of parametric tests were preferred as per the suggestions of Bonean (1960) and McNemar (1962) Parameters like mean variance correlations were estimated to summarise the data and t test was employed for drawing inferences from the data. Multivariate analysis like multiple regression and path analysis were also performed to draw valid inferences.

## 3 7 Hypotheses set for the study

In the light of the postulated relationship of variables as per the theoretical orientation and based on the objectives and the assumptions relevant hypotheses were formulated as given below

- 1 There would be no significant difference in the efficiency of women agricultural labourers engaged in rice farming of the two states
- 2 There would be no difference in the dimensions of labour efficiency between the women agricultural labourers of the two states
- 3 There would be no significant relation between the factors influencing labour efficiency of women agricultural labourers in the two states
- 4 The variation in the labour efficiency of the respondents would not be explained by the socio personal and psychological factors included in the study
- 5 There would be no significant contribution of each of the soico personal and psychological factors towards labour efficiency of women agricultural labourers
- 6 There would be no difference in the employment and wage pattern of the respondents in the two districts

# Results and discussion

## 4 RESULTS AND DISCUSSION

Taking into consideration the objectives of the study the results have been presented and discussed under the following heads

- 4 1 Dimensions of labour efficiency scale
- 4 2 Labour efficiency of women agricultural labourers
- 4 3 Factors influencing labour efficiency of women agricultural labourers
- 4 4 Socio personal and psychological characteristics of women agricultural labourers
- 4 5 Relationship between socio personal and psychological char acteristics and labour efficiency
- 4 6 Employment and wage pattern of women agricultural labourers
- 4 7 Labour efficiency of women agricultural labourers a cursory glance
- 4 8 Strategic model to improve the standard of living of women agricultural labourers

## 4 1 Dimensions of labour efficiency scale

Cluster analysis was applied to group/cluster the items and the procedure for classification of 32 items into ten clusters was described in the previous chapter. The clusters thus formed represented the dimensions of the scale and are referred as efficiency dimensions.

The theoretical dimensions of efficiency was delineated based mainly on the literature available on labour efficiency under industrial settings as studies dealing directly on farm labour efficiency were few in number However while naming the empirical dimensions, a deviation from the theoretical classification was resorted to keeping in mind the content of It was noticed that all these dimensions did not occur in exclusive independent clusters rather they occurred Hence depending upon the nature and content combinations the majority items present in a cluster the clusters were named suitably The efficiency dimensions identified through cluster analysis are presented below

#### 4 1 1 Dimension 1 Determination in work situation

Nine items were grouped under determination in work situation and the details of the items along with their average distance are given in Table 2. The items were you work with full dedication, you feel responsibility in work, you are willing to do any type of work at any time. You feel no obstacle can stop you from achieving your final goal. You usually remain cheerful in spite of trouble. You remain in uniform spirit most of the time. You feel that if you do not perform well, you have to bear the consequences in your next birth. You are reluctant to work when the employer himself works in the field and small working hours with tea and lunch

Table 2 Dimension 1 Determination in work situation

51 No	Item No	Item
1	5	You work with full dedication
2	6	You feel responsibility in work
3	7	You are willing to do any type of work at any time
4	1	You feel no obstacle can stop you from achieving your final goal
5	31	You usually remain cheerful in spite of trouble
6	32	You remain in uniform spirit most of the time
7	4	You feel that if you do not perform well you have to bear the consequences in your next birth
8	30	You are reluctant to work when the employer himself works in the field
9	16	Small working hours with tea and lunch break and rest makes you put in more work

Average distance - 1 2326

break and rest makes you put in more work. A look at the content of majority of items would reveal that they reflected the determination aspect of labour efficiency of agricultural labourers in their work situation. Hence this cluster was labelled as 'determination in work situation.

## 4 1 2 Dimension 2 Inter personal relationship

The items under this dimension were you can work with any type of employer farmer good rapport with the employer farmer makes you work hard, you feel as if you are working on your own farm when your employer considers your suggestions 'you can work with the same efficiency throughout the working time and you are least affected by the time of working (vide Table 3) The analysis of the nature of these items indicated that the former three represented the inter personal relationship between the agricultural labourer and the farmer The latter two items reflected the ability of the agricultural labourer to work continuously which in a way is influenced by the inter-personal relation with the farmer Owing to these reasons this cluster was labelled as 'inter-personal relationship

## 4 1 3 Dimension 3 Confidence

There were two items grouped under this dimension with the average distance of 1 1428 (Table 4) The items were you are generally confident of your own ability and you find

Table 3 Dimension 2 Inter personal relationship

sı No	Item No	Item
1	27	You can work with any type of employer farmer
2	28	Good rapport with the employer farmer makes you work hard
3	29	You feel as if you are working on your own farm when your employer considers your suggestions
4	17	You can work with the same efficiency throughout the working time
5	18	You are least affected by the time of working

Average distance - 1 2567

yourself working about something or other As the content of the items indicated the firm trust and self-reliance of the agricultural labourers this cluster was named as confidence

## 4 1 4 Dimension 4 Adjustability

This dimension had three items their average distance being 1 2372 (Table 5) The items included were frequent interruption in your regular work makes you work less than your capacity 'you are least affected by the amenities (food water etc.) provided in the field and you cannot work effectively if you travel more. The analysis of the nature of these items indicated the ability of agricultural labourers to tolerate disturbances and adjust to any work situation. Hence this dimension was given the name adjustability.

## 4 1 5 Dimension 5 Competency

The two items grouped under this dimension are you can learn a new work easily and you have adequate knowledge to produce quality work with their average distance of 1 213 (Table 6) The common content of these items was concerned about the capacity of the agricultural labourer to work with perfection. Hence this dimension was named as competency

# 4 1 6 Dimension 6 Team spirit

The items clustered under this dimension and their average distance are furnished in Table 7 The items were

c

Table 4 Dimension 3 Confidence

- 51	Item								
No	No			Ite	em				
			-		-		-		
1	2	You	are	generally	confide	nt of ;	our own	abili	ity
2	3	You	find	yourself	working	about	somethi	ng or	other
Ave	rage dis	tance -	1 14	128					

Table 5 Dimension 4 Adjustability

51 No	Item No	Item
-		
1	20	Frequent interruption in your regular work makes you work less than your capacity
2	21	You are least affected by the amenities (food water etc ) provided in the field
3	22	You cannot work effectively if you travel more
Ave	rage dist	ance - 1 2372



competitive spirit among labourers makes you excel in your work and team spirit makes you work with excellence. The cluster was labelled as 'team spirit since the common content of the items of this cluster indicated the team spirit among the labourers

#### 4 1 7 Dimension 7 Commitment

The items you try to excel in the work you set to do and 'you work like a slave at everything with average distance of 1 2437 was clustered under this dimension (Table 8) The two items reflected the declared attachment of an agricultural labourer towards a cause and hence this cluster was labelled as commitment

#### 4 1 8 Dimension 8 Work environment

This dimension had two items you have entertainment in work' and you get time for relaxation while working with an average distance of 1 2982 as presented in Table 9 As the items grouped under this dimension pertained to the working conditions of the agricultural labourers it was labelled as work environment

## 4 1 9 Dimension 9 Socio economic

This dimension had four items you have good relation with other labourers at work you can work with all types of

Table 6 Dimension 5 Competency

S1 No	Item No	Item	<b> </b>
1	12	You can learn a new work easily	
2	13	You have adequate knowledge to p	roduce quality
Ave	rage dist	ance 1 2130	

Table 7 Dimension 6 Team spirit

Sl	Item							
No	No	Item						
1	26	Competitive spirit among labourers makes you excel in your work						
2	25	Team spirit makes you work with excellence						
Average distance - 1 2435								

Table 8	Dimens	lon 7	Commitment
---------	--------	-------	------------

S1 Item	
No No	Item
1 10	You try to excel in the work you set to do
2 11	You work like a slave at everything

Average distance - 1 2437

Table 9 Dimension 8 Work environment

Sl No	Item No	Item
1	8	You have entertainment in work
2	9	You get time for relaxation while working

Average distance - 1 2982

fellow workers reasonable assurance that in the event of injury or disablement your dependents would be suitably provided for makes you give your best and incentives given to the best workers make you work hard with an average distance of 1 3617 (Table 10) The former two items pertained to friendly association between the labourers and the latter two confined to social security and economic aspects Hence this dimension was named as socio-economic

#### 4 1 10 Dimension 10 Situational

The item proper location of the farm/farm house makes your work easier as given in Table 11 could not be grouped with any other clusters. The item under this dimension was theoretically categorised under situational dimension and the cluster analysis too confirmed this theoretical grouping.

The majority of the items of labour efficiency scale and the dimensions identified through cluster analysis revealed that they represented the innate ability of the labourer as well as his perception of the work situation. Here work situation refers mainly to working conditions and human relations at work. Though successful farming requires an efficient management of all the resources on the farm the management of labour needs special attention due to some of its peculiar characteristics. This is a conclusive proof to show that the labour efficiency in the changing agrarian scenario demands more attention. It is not

Table 10 Dimension 9 Socio-economic

S1	-	Item	Item
No		No	10011
1		24	You have good relation with other labourers at work
2		23	You can work with all types of fellow workers
3		15	Reasonable assurance that in the event of injury or disablement your dependents would be suitably provided for makes you give your best
4		14	Incentives given to the best workers makes you work hard

Average distance = 1 3617

Table 11 Dimension 10 Situational

51 No	Item No	 	  Item					
1	19	oper lo rk easi	of the	farm	ı/farm	house	makes	your
	_	 	 	-				<b></b> -

mysterious to note this kind of behaviour in the agricultural labourers with additional non-agricultural employment avenues at their disposal

Tandon and Dhondyal (1971) while discussing the ways to increase labour efficiency in Indian conditions suggested that maintenance of good rapport with the wage earner engaged in field work provision of necessary facilities in the field and propriety of instructions to labourers on scientific practices created a conducive environment for work Padmanabhan (1981) in his study on agricultural labourers has stated that good supervision farmers working with the labourers provision of government aids and farmer s friendly behaviour towards labourers were mentioned as suggestions by labourers to increase their efficiency

Sharma and Sharma (1981) stated that apart from personal characters certain human tendencies also have an impact on the working of labourers To give them kind treatment to objectively consider their suggestions while taking decision to make them feel that they are working on their own farm to provide them some additional facilities in terms of residence or foodgrains at cheaper rate makes agricultural work clothes more attractive and thereby increase their efficiency in work Singh (1988) stated that in automated systems the human element is not very important However in most organisations the

performance of employee is relatively more important than equipment and raw materials. This is more true in agricultural situation.

From the above description it is clear that efficiency of agricultural labourers is effected by their own improvements as well as by developments made in the work situation. It can be concluded that all these dimensions immensely impinge upon labour efficiency

- 4 2 Labour efficiency of women agricultural labourers
- 4 2 1 Distribution of women agricultural labourers under low and high efficiency group

The percentage distribution of women agricultural labourers under low and high efficiency group with respect to their over all labour efficiency and the efficiency dimensions for the total sample and the district categories are given below

4 2 1 1 Distribution of women agricultural labourers in total sample and in Kollam and Kanyakumari districts based on their labour efficiency

The percentage distribution of women agricultural labourers of low and high groups in the total sample and the two districts based on overall labour efficiency with mean scores and

Table 12 Distribution of women agricultural labourers in total sample and in Kollam and Kanyakumari districts based on their labour efficiency

		Efficienc	v group
Particulars	Mean score	Low (%)	High (%)
Total sample	77 23	63 00	37 00
Kollam	75 54	5 <b>7 30</b>	42 70
Kanyakumari	78 90	58 00	42 00

t 266\*\*

the results of the 't test are furnished in Table 12 It is evident from the table that majority of the respondents (63 00 per cent) were under low group and 37 00 per cent were under high group. In case of the two district categories it was observed that majority of the women agricultural labourers belonged to low group in both Kollam (57 30 per cent) and Kanyakumari (58 0 per cent) districts. The results of the t test was significant indicating that the labour efficiency in the two study districts varied significantly. Hence the hypothesis that there would be no significant difference in the labour efficiency between the women agricultural labourers of Kollam and Kanyakumari districts was rejected.

# 4 2 1 2 Distribution of women agricultural labourers (total sample) based on labour efficiency dimensions

The percentage distribution of women agricultural labourers under low and high efficiency group based on labour efficiency dimensions along with the corresponding mean scores are presented in Table 13 Majority of the women agricultural labourers belonged to high group under the dimension adjustability and competency An equal proportion of women agricultural labourers came under low and high groups in 'confidence dimension In contrast dimensions such as determination in work situation inter personal relationship team spirit commitment work environment socio economic and

Table 13 Distribution of women agricultural labourers based on labour efficiency dimensions

(total sample)

Efficiency group						
Dimensions		Mean s <b>c</b> ore	Low (%)	 High (	~	
		-				
1	Determination in work situation	23 23	55 67	44 33		
2	Inter-personal relationship	11 12	60 00	40 00		
3	Confidence	4 69	50 00	50 00		
4	Adjustability	6 97	47 33	52 67		
5	Competency	4 91	43 33	56 67		
6	Team spirit	4 43	5 <b>4 3</b> 3	45 67		
7	Commitment	4 51	55 33	44 67		
8	Work environment	4 35	56 67	43 33		
9	Socio-economic	9 <b>2</b> 8	58 33	41 67		
10	Situational	2 29	63 00	37 00		

1

situational had large proportion of women agricultural labourers under low efficiency group

ì

4 2 1 3 Distribution and comparison of women agricultural labourers of Kollam and Kanyakumari districts based on labour efficiency dimensions

The distribution pattern of women agricultural labourers under low and high groups of Kollam and Kanyakumari districts with mean scores and 't value are given in Table 14

is evident from the table that an equal proportion of women agricultural labourers fall under low group and high in both the districts under determination in work situation The mean scores among the districts were not significant Hence the hypothesis that there would be no difference in significant determination in work situation dimension of labour efficiency of the two district categories was accepted

Regarding inter personal relationship more or less an equal proportion of women agricultural labourers came under low category (59 33 and 60 67 per cent) and high category (40 67 and 39 33 per cent) respectively in Kollam and Kanyakumari districts No statistical significance between mean scores for the two districts was found leading to the acceptance of the hypothesis that there would be no significant difference in inter personal

Table 14 Distribution and comparison of women agricultural labourers of Kollam and Kanyakumari districts based on labour efficiency dimensions

		 Efficiency group							
	Na anne i ane		Kollan				Mean score		value
	Diaensions			Kanyakumari 		Kollam Kanyakumarı		ι,	48100
_		Low (%)	H1gh (7)	Low (%)	H2gh (2)				
i	Determination in work situation	52 00	48 00	52 00	48 00	23 59	22 87	1	47
2	Inter personal relationship	59 33	40 67	60 67	39 33	11 20	11 04	0	69
3	Confidence	84 00	36 00	68 67	31 33	4 37	5 01	3	43 * *
4	Adjustabılıty	64 00	36 00	52 67	47 33	7 12	6 82	1	41
5	Competency	64 00	36 00	47 33	52 67	5 08	4 74	1	94
6	Team spirit	56 67	43 33	52 00	48 00	4 36	4 51	0	64
7	Commitment	58 00	42 00	52 67	47 33	4 53	4 49	0	32
8	Nork environment	<b>63 33</b>	36 67	50 00	50 00	4 13	4 57	2	46 ª
9	Socio económic	57 33	42 67	59 33	40 67	9 25	9 31	0	54
10	Situational	66 00	34 00	60 00	40 00	2 19	2 39	1	61

<sup>≢</sup> significant at 5% level

<sup>\*\*</sup> Significant at 1% level

relationship dimension of labour efficiency of the two district categories

With regard to confidence majority of the women agricultural labourers belonged to low group category (64 00 and 68 67 per cent) in Kollam and Kanyakumari districts respectively Confidence score of women agricultural labourers in Kanyakumari district is significantly higher than that of Kollam Hence the hypothesis that there would be no significant difference in confidence dimension of labour efficiency of the two district categories was rejected

Regarding adjustability the percentage distribution of women agricultural labourers under low and high group categories was 64 00 and 36 00 per cent in Kollam district whereas it was 52 67 and 47 33 per cent in Kanyakumari district respectively. However the mean efficiency scores of the two districts did not differ significantly as revealed from the test of significance. As a result, the hypothesis that there would be no significant difference in adjustability dimension of district categories was accepted.

The distribution under competency exhibited a different pattern unlike the earlier dimensions discussed. There was higher proportion (64 00 per cent) of women agricultural labourers under low category in Kollam compared to Kanyakumari district which had higher proportion (52 60 per cent) under high

group However the t value revealed that there was no considerable difference in the efficiency score of both the districts. Hence, the hypothesis that there would be no significant difference in competency dimension of the two districts was accepted.

Similarity in the proportion of women agricultural labourers falling under low and high group in the two districts was noted in team spirit. The t value also revealed no significant difference in the mean scores of the two districts leading to the acceptance of the hypothesis that there would be no significant difference in the team spirit dimension of labour efficiency between the women agricultural labourers of Kollam and Kanyakumari districts

The distribution pattern under commitment' exhibited a similar trend as that of the earlier dimension team spirit with almost an equal proportion in both the districts falling under low and high group categories. The difference in the mean scores of the two districts was also statistically not significant Accordingly the hypothesis that there would be no significant difference in the commitment dimension of labour efficiency between the two districts was accepted

A different pattern of distribution from the other dimensions was noticed in work environment Majority (63 33 per cent) of the respondents in Kollam district were under low

group whereas in Kanyakumari district the proportion under low and high group was equal. The t'value between the mean scores of the two districts was statistically significant leading to the rejection of the hypothesis that there would be no significant difference in the work environment dimension of labour efficiency among the two districts

is very clear from the distribution of women agricultural labourers in Tables 12 and 13 that in general they were found to be low in overall efficiency In the efficiency dimensions of adjustability and competency, the agricultural labourers in high group were above 50 00 per cent in both the districts With respect to the other dimensions determination in work situation inter personal relationship. confidence, team spirit commitment work environment socio economic and situational majority of the women agricultural labourers were observed to have low efficiency In the case of confidence dimension the women agricultural labourers cannot be said to be efficient or not as equal proportion of women agricultural labourers came under low and high efficiency groups The reasons for observing generally low efficiency may be as follows

Rice is the staple food for the majority of the world s
population India is the second largest producer contributing
one fifth of total world rice production Rice farming covers

about 25 per cent of the cropped area and accounts for 40 per cent of the food production and nearly 20 per cent of the gross Among the major crops of Kollam and Kanyakumari net produce districts paddy is the only crop requiring large number of hired labourers for its production Rice being a seasonal crop offers employment opportunities to the women agricultural only during the peak seasons Added to this the area under paddy is in the declining trend getting replaced by high income fetching crops like banana and coconut As revealed in the employment pattern of women agricultural labourers discussed in the later part they find more days of employment and derive major share of their income from non agricultural sector Moreover for works in brick kiln and cashew factory the agricultural labourers are paid based on the quantum of work paving way to work at ease Whereas in the agricultural sector the women agricultural labourers are under pressure to do a particular amount of work per day and is more pressing during peak seasons for transplanting and harvesting In most of the areas they do agricultural work just to oblige the farmer as they were involved in working in the same land for generations being a hereditary and caste occupation. Agriculture sentimentality attached towards agricultural work makes women agricultural labourers still work in the fields In such situation the women agricultural labourers take agricultural work in the lighter sense and hence bestow leas effort and attention

in doing agricultural work. This might be the possible reason for noticing more per cent under low efficiency in the overall level and in majority of the labour efficiency dimensions. It has been reported that in general Indian labour is not much efficient intrinsically and many internal factors are responsible for their low efficiency (Sankaran, 1970)

This trend is being noticed in other regions as well Women agricultural labourers in Haryana face the problem of overwork as the quantum of work they have to complete in a is very high Sometimes when they are not able to complete their work in a day, they are paid half day's wage Thus they remain working throughout the day without any break Extra work frequently taken from them, but they are seldom paid for the additional labour Also they are never sure that they will get work in the peak season, due to high incidence of female Owing to these reasons the women agricultural labourers frustrated and loose their interest in work (Kaur 1991)

Majority of the farmers in Kerala reported not having good opinion on the sincerity and dedication of the workers in their job Owing to this the farmers have to be little rigid in extracting the work from the labourers as well as in observing strictly the working hours without giving any liberty to the labourers in wasting their working time unnecessarily. These may be the reasons for not observing sound relationship in

empathising and recognising the efforts of the labourers by the farmers especially in getting the work done by the labourers (Ramanathan, 1995) Efficiency of labour also depends upon the relation between the farmer and labourer If the relation between the two are friendly and cordial, efficiency will be high If the employer possess sympathetic attitude towards the workers the worker will give his best

The reasons for the significant difference in the study districts with regard to overall labour efficiency may be In Kerala, the status of agricultural labourers as follows 19 apparently different from that observed in other states Due to high literacy level and influence of unionisation among labourers the agricultural labourers feel much elevated in It was observed that the farmers in Kerala their social status do not have a say on the agricultural labourers employed by them Any attempt to direct and control the agricultural results in stoppage of work and reduced turnover The situation agricultural labourers in Tamil Nadu is different of Though Kanyakumari district has high literacy level the plight of women agricultural labourers is poor They hardly have any unionisation activities and are least aware of their rights and benefits Only recently the women agricultural labourers of low castes have started going for non agricultural works in brick kiln and cashew factory Hence under such circumstances it

is possible to notice regional variation in the labour efficiency pattern of women agricultural labourers

It was inferred from the study that the labour efficiency dimensions confidence and work environment had statistically significant difference between the women agricultural labourers of the two districts As discussed above considerable change in the study districts was noticed in terms of the mental status of women agricultural labourers and treatment by the farmer In Kanyakumari district, most of the labourers work continuously in the same field for years and has good Eapport with the employer farmer This creates a condusive environment for work and helps to develop confidence in their minds Whereas in Kollam district it was observed that women agricultural labourers are hired from the nearby villages atleast during peak seasons and they do not bother much about the relationship with the farmer These might be the possible reasons for the significant difference between the two districts with regard to work environment and confidence dimensions

Increase in production must be accompanied by a reduction in the cost of production of every additional unit and such a state of affair amounts to higher productivity (Dalvi quoted by Singh, 1988) Land and capital are considered as passive factors of production whereas labour is an active factor Labour efficiency is a complex affair not easy to

measure and compare especially in agriculture with different conditions of soil climate animal power, implements and the direction and incentives to work However with proper attention to direct them in the right way desirable changes can be brought

From the above description it is clear that labour efficiency of women agricultural labourers is a many sided affair. It no doubt stresses the fact that an efficient labour contributes to maximise production. But it also brings out its limitation that it alone cannot suffice. Other related factors much be such that efficient labour is most effectively utilised.

- 4 3 Factors influencing labour efficiency of women agricultural labourers
- 4 3 1 Comparison of women agricultural labourers in Kollam and Kanyakumari districts based on the factors influencing labour efficiency

The percentage distribution of women agricultural labourers in Kollam and Kanyakumari districts based on the factors influencing labour efficiency are depicted in Table 15

It is evident from the chi square value given in table that the proportion of women agricultural labourers in Kollam and Kanyakumari districts with respect to the factors viz 'introduction of new machinery and progressive technology and 'nature of tools and implements used differ significantly The

Table 15 Comparison of women agricultural labourers in Kollam and Kanyakumari districts based on the factors influencing labour efficiency

-				
S1 No	Factors	Kollam (%)	Kanyakum (%)	Test ari cri- ter- ion Z
1	Availability of alternative work	71 33	78 00	1 33
2	Adaptability to different tasks	56 00	46 00	1 73
3	Increasing standard of living	53 33	58 00	0 81
4	Period of employment	80 00	78 67	0 28
5	Training of labourers	68 00	69 33	0 25
6	Supervision by employer	74 67	80 67	1 25
7	Introduction of new machinery and progressive technology	<b>7</b> 0 00	54 00	2 86**
8	Physical condition of labourer	50 67	50 00	0 12
9	Nature of tools and implements used	57 33	72 67	2 78**
10	Wages and incentives provided	<b>74</b> 67	78 67	0 82

<sup>\*\*</sup> Significant at 1 per cent level

proportion pattern in the two districts with regard to the other eight factors did not show any statistical significance The percentage distribution reveals that nearly 75 00 per cent of the respondents each in Kollam and Kanyakumari districts reported availability of alternative work period of employment supervision by employer and wages and incentives provided as important factors influencing their efficiency Nearly 70 00 per cent of the respondents in both the districts reported training of labourers to influence their efficiency Adaptability to different tasks increasing standard of living and physical condition of labourers were considered important by nearly 50 00 per cent each of the respondents in the two districts Variation in the response pattern was observed in the case of two factors namely introduction of new machinery and progressive technology and nature of tools and implements used

# 4 3 2 Distribution of women agricultural labourers based on the factors influencing labour efficiency (total sample)

Table 16 reveals the percentage distribution of women agricultural labourers based on the factors influencing labour efficiency. Period of employment ranked first and was reported by a majority of 79 33 per cent of respondents as an important factor influencing labour efficiency. The factors viz supervision by employer wages and incentives provided and availability of alternative work ranked second third and fourth

Table 16 Distribution of women agricultural labourers based on the factors influencing labour efficiency (total sample)

Sl	No Factors	Percentage	Rank
1	Availability of alternative work	74 67	IA
2	Adaptability to different tasks	51 00	IX
3	Increasing standard of living	55 67	VIII
4	Period of employment	79 33	I
5	Training of labourers	68 67	V
6	Supervision by employer	77 67	II
7	Introduction of new machinery and progressive technology	62 00	VII
8	Physical condition of labourer	50 3 <b>3</b>	X
9	Nature of tools and implements used	65 00	<b>VI</b>
10	Wages and incentives provided	76 67	III

respectively as reported by nearly 75 00 per cent of the respondents to influence their efficiency. Training of labourers, nature of tools and implements used and introduction of new machinery and progressive technology were considered important by nearly 65 00 per cent of the respondents. The factors viz increasing standard of living adaptability to different tasks and physical condition of labourers ranked last and was reported by nearly 50 00 per cent of the respondents to influence their labour efficiency

# 4 3 3 Discussion on the relative importance of the factors influencing labour efficiency

Though successful farming requires an efficient management of all the resources on the farm the management labour needs special attention due to its characteristics Unlike land or capital labour is a living resource which has feelings, inspirations, personal problems and wide variations in quality All these add to the managerial problems related to labour use Labour efficiency cannot be increased of its own, until various factors related to it are varied favourably In order to probe into the efficiency of labour understanding of the factors that bear upon it is a pre requisite The discussion on the identified factors which influence labour efficiency are furnished below

# 4 3 3 1 Period of employment

Period of employment is a prime factor influencing labour efficiency as evidenced from Table 16 Certain human tendencies have an impact on the working of labourers labourer if engaged on hourly basis tends to put more hours a piece of work through slowing down the speed of work or wasting more time by other recreations like chatting, smoking etc but if engaged on contract basis tends to finish the work as early possible without caring for the quality of work Likewise labourer who is hired during peak seasons for transplanting and harvesting does not take deep and sustained interest in the work It was observed that the contact with village keeps one healthy and vigorous, and to that extent contributes to their efficiency Major work on a farm is often done by the same labourers being employed year after year and so they have a better understanding In few cases, they are also given the of the farm and the work responsibility of maintaining farm resources Such a contact between the labourer and the farmer helps to keep their efficiency in high order Padmanabhan (1981) reported that when a farmer employs a labourer for more number of days the labourer may develop positive attitude and loyalty towards that which in turn increases his efficiency

#### 4 3 3 2 Supervision by employer

The personal ability of the farmer to managelabour is also equally important to increase labour efficiency. It was

reported by Agrawal and Bansil (1969) that by an increase in efficiency and supervision it is often possible to double daily output of labour in agriculture In order to ensure economy in labour the supply should be just sufficient so that conscious effort is required to get the work done within time person usually slows down to make the time fit the job if he finds that the time is ample for completing the task leisurely The farmer must understand the capability of his labourers The tasks must be fairly allotted based on their individually capacity so that each labourer working sincerely earns rest the reward of her industriousness An otherwise efficient labourer may be no good if management is not competent enough to make the best use of her The farmer should be able to tackle the obvious defects in his labourers which decrease efficiency doing 50 great care must be taken to avoid overzealous treatment which often spoils the entire programme Ability to give and receive instructions and explanation to work is also an important component of supervision

#### 4 3 3 3 Wages and incentives provided

Wages and incentives were considered as the next important factor to influence labour efficiency Generally the wages paid to farm labour are lower compared with industrial wages or wages paid in construction work In areas where alternative sources of employment exist the supply in

agriculture is considerably reduced due to this reason Morecka (1964) stated that the labour force, being in fact the main productive force, must be given due and adequate incentives both economic and non-economic so that it may be motivated to itself to new techniques of production and intensify its effort t.a increase the amount of potential production per unit The lash hails to command the faculties which instantly into activity under the inspiration of an ample reward A worker who receives sufficiently high wages will have high productive efficiency A low-paid worker always grumbles and is unable to put his heart into the job Consequently her efficiency is low Further regular payment of wages also adds efficiency of labour because workers adjust their budgets accordingly Otherwise they are put to much inconvenience When wage payment is irregular they are not able to devote themselves whole heartedly to their work which adversely affects their efficiency Malhotra (1949) stated that wages have an intimate bearing on the working capacity of labourers as they influence both the power and the will to work

#### 4 3 3 4 Availability of alternative work

In the past women labourers of low castes were seen to work only in the fields. They remained wedded to their native villages for all their necessities for survival. But due to the social change in the village set up, they now go for work

outside their village as well They are also seen to involve in other non-agricultural activities Due to more avenues of employment at their disposal they have alternatives available. Owing to these reasons the women agricultural labourers were observed to have taken agricultural work less seriously. This might be the possible reason for considering availability of alternative work as an important factor to influence labour efficiency.

# 4 3 3 5 Training of labourers

Farm work is taken as one that requires little training This is a mistaken belief Modern farming has been sophisticated due to the increasing application of science and technology to it hence farm workers in order to be efficient must be trained Education and training broadens outlook, and skill formation makes labour more competent Together these make one prepared and more responsible For getting efficient for advancement work from the labourers their training is very essential particularly in the context of crop cultivation with the new improved cultural practices and of using new improved implements A proper training of the workers also pays to the farmer by reducing break-down and repairing charges on the farm completing the job more accurately and in a shorter period Training of women agricultural labourers is also necessary to change the social thinking and attitudes which are detrimental to women Unless laboratory results are made to reach the users their mental horizon cannot be widened Agricultural training programmes have a significant effect on improving the mental health of labour force (Sadhu and Singh 1989)

#### 4 3 3 6 Nature of tools and implements used

is considered as an important factor concerning things other than labour which impinge upon their efficiency The continued use of worn out and obsolete machinery causes efficiency of labour to remain low A labourer however skilled and efficient she may be will produce relatively little work if implements on which she works is outmoded and not perfect the advanced the implements used in a field The the more The farmer should see efficient are the workers therein that the tools and implements are in good condition few days before they are required Sadhu and Singh (1989) stated that improved methods of farming better quality seed fertiliser and pesticides and improved tools and implements have resulted in considerable increase in farm labour productivity The distribution pattern of women agricultural labourers of both the differed significantly The women agricultural districts Kanyakumari district were found labourers ofto be more traditional in their outlook and were concerned more about the present way of farming This might have made women agricultural labourers of Kanyakumari district give more importance to this factor

## 4 3 3 7 Introduction of new machinery and progressive technology

labour efficiency is ensured by the The growth of development and introduction of new and advanced technology To cope up with the increasing (Plotnikov 1965) demand many new scientific foodgrain production innovations agricultural technology 1s getting introduced everyday Mechanisation and modernisation have highly reduced the drudgery involved in women's tasks in terms of weeding pest control harvesting and post harvesting The agricultural labourers especially womenfolk due to their low literacy and technical knowledge, are not fully aware of the merits of the introduction of this new machinery and progressive technology Moreover they are more familiar with the traditional way of farming, resistant to change They still remain highly embedded with a traditional outlook and with no proper orientation towards modern Sharma and Sharma (1981) stated that the level agriculture mechanization adopted on the farm affects the labour efficiency as the higher level of mechanization enables the labour operate larger area per unit time Due to these reasons introduction of new machinery and progressive technology considered as a factor to influence labour efficiency Α significant difference was noticed in the response pattern ofKollam and Kanyakumari district with regard to this factor The high cost of labour and scarce labour availability in Kollam district emphasizes more thrust on machinery and progressive technology and this might be the possible reason for higher proportion of respondents of Kollam district responding favourably to this factor

#### 4 3 3 8 Increasing standard of living

Raising the standard of living as a means of increasing the efficiency of production is of particular importance in backward countries where population tends to press on the soil A worker having high standard of living is more efficient than a worker having low standard of living Good nourishing food suitable clothing ventilated and comfortable home with healthy surroundings is an invaluable aid to efficiency by its action on mental and physical health of workers. The increasing standard of living also provides satisfaction to the women agricultural labourers which in turn influence labour efficiency favourably

## 4 3 3 9 Adaptability to different tasks

Every labourer has her own tastes habits and feelings A worker who takes up that type of work for which she considers herself to be the most suitable and which is in accordance with her taste performs well The role of an agricultural worker a specialised one and the same individual performs all functions interchangeably and there was lack of monotony in work Due to this general nature of work (Singh. 1992) an agricultural worker should normally be able to perform types of work which in a farm are mostly inter related Ιt 13 also necessary that the women agricultural labourers should have

the ability to adapt to the different works and working conditions at a faster rate. It was observed in the study that young women get used to the different tasks at a faster rate than the older lot

## 4 3 3 10 Physical condition of labourers

Health status is a basic factor to judge one s status in the family, the community and the country too The supply of labour force is not dependent merely on the number of workers but their health physical development and efficiency in work (Agrawal and Bansil 1969) The output of labour by a person with good physique and sound health will certainly (other things being equal) be higher than that of a worker whose development and health are not so good Sound health gives greater stamina to stand the odds of the occupation and to work overtime If one is not healthy she can hardly be expected to exert herself fully Most farm work requires muscular strength and has to be done at the opportune time It is often found that a labourer works hard and well for a short time and then slackens off This is generally due to physical and mental weakness The peculiar situation in the farm makes the individual adapt to the environment and to attain the physical target Moreover since they work under the close supervision of the farmer they are compelled to work irrespective of their physical condition Hence only 50 00 per cent of the respondents considered physical condition to be a factor to influence their efficiency

clear that labour efficiency is a dependent Ιt the efficient and effective utilisation of variable on materials and methods Their combination and integration as their mutual interactions, however depend upon well as social and organisational patterns in a cultural It is necessary to identify the specific 1982) (Srivastava factors and orient them in the right direction in order to ensure better efficiency in working

# 4 4 Socio-personal and psychological characteristics of women agricultural labourers

An analysis of the socio personal and psychological characteristics of women agricultural labourers was undertaken by categorising these variables as belonging to low and high groups using the concerned mean scores. This was done with respect to the total sample and the two study districts viz. Kollam and Kanyakumari

# 4 4 1 Distribution and comparison of women agricultural labourers based on socio personal and psychological characteristics

The percentage distribution of women agricultural labourers under low and high groups based on socio personal and psychological characteristics with respect to the total sample

Table 17 Distribution of women agricultural labourers based on the socio personal and psychological variables (total sample)

(n 300)

			( 11	300)
Variable No	Variable name	Low group (%)	High group (%)	Mean score
X1	Age	51 7	48 3	37 73
X2	Education	62 0	38 0	2 56
хз	Caste	84 3	15 7	1 16
X4	Experience in rice farming	58 7	41 3	9 40
<b>X</b> 5	Mass media participation	52 0	48 0	5 68
<b>X</b> 6	Intrinsic motivation	6 <b>1 7</b>	38 3	9 08
Х7	Competition orientation	69 3	30 7	7 10
X8	Independence	51 3	48 7	8 54
х9	Knowledge of paddy	64 0	<b>36</b> 0	5 06
X10	Cosmopolite orientation	59 0	41 0	7 34
X11	Economic motivation	60 0	<b>40</b> 0	16 46
X12	Values related to agriculture	66 7	33 3	12 03
X13	Satisfaction	52 0	48 0	17 50
X14	Gregariousness	50 3	49 7	8 52
X15	Attitude towards scientific agriculture	53 7	46 3	12 62
X16	Innovativeness	52 3	47 7	15 58
X17	Religiosity	48 3	51 7	11 59
X18	Political awareness	5 <b>5</b> 7	44 3	2 50
X19	Alienation	50 3	49 7	17 46

Kollam district and Kanyakumari district are presented in Tables 18 and 19 respectively It could be observed from the tables pattern of distribution followed the same trend regard to nine of the nineteen variable included in the The distribution of women agricultural labourers with regard to age media participation independence satisfaction gregariousness, attitude towards scientific agriculture innovativeness religiosity and alienation in both the high and low group category were almost equal ranging from 45 00 to 50 00 per cent in each With regard to education, experience in rice farming, intrinsic motivation competition orientation knowledge of paddy cosmopolite orientation economic motivation related to agriculture and political awareness nearly 60 00 per cent of the respondents were in the low group category and 40 00 per cent in the high group category respectively Regarding the variable caste there was a visible difference As evidenced any agrarian social system it could be noticed that 84 30 cent of the respondents belonged to low castes (Scheduled and scheduled tribes) and only 15 70 per cent belonged to higher castes

Agreement in this general trend described above noticed in Kollam district in the case of ten variables caste, experience in rice farming, independence knowledge  $\mathbf{of}$ paddy. cosmopolite orientation economic motivation attitude towards scientific agriculture gregariousness, and political awareness There was nearly 60 00 per cent and

Table 18 Distribution of women agricultural labourers based on the socio personal and psychological variables in Kollam district

(n - 150)

per cent respondents in low and high group category respectively to experience in rice farming mass media regard participation knowledge of paddy, cosmopolite orientation economic motivation satisfaction innovativeness religiosity political awareness and alienation A striking difference was noticed in the case of competition orientation and values related to agriculture There was nearly 75 00 per cent in the high group category with regard to competition orientation and values to agriculture This indicates that alongwith sentimental attachment to agriculture the women agricultural labourers also strived hard to soar high in life through competitive spirit

Concordance was more pronounced in the profile pattern of women agricultural labourers of Kanyakumari district with of the total sample Similar proportion of women agricultural labourers belonged to the category of high and group with respect to age caste experience in rice farming intrinsic motivation competition orientation independence economic motivation values related to agriculture, satisfaction attitude towards scientific agriculture gregariousness innovativeness political awareness as seen in the total and There was nearly 50 00 per cent each in high and sample group category with regard to age, independence cosmopolite orientation satisfaction gregariousness attitude towards scientific agriculture and innovativeness With regard to

Table 19 Distribution of women agricultural labourers based on the socio personal and psychological variables in Kanyakumari district

(n - 150)

Variable No	Variable name	Low group (%)	High group (%)	Mean score
X1	Age	49 3	50 7	37 93
X2	Education	70 7	29 3	2 26
жз	Caste	83 3	16 7	1 17
X4	Experience in rice farming	<b>56</b> 0	44 0	9 88
Х5	Mass media participation	43 3	56 7	5 99
<b>X</b> 6	Intrinsic motivation	57 3	42 7	9 37
Х7	Competition orientation	63 3	36 7	7 21
Х8	Independence	48 0	52 0	8 63
ХЭ	Knowledge of paddy	46 7	53 3	4 98
X10	Cosmopolite orientation	52 0	48 0	7 57
X11	Economic motivation	56 0	44 0	16 79
X12	Values related to agriculture	61 3	38 7	12 08
X13	Satisfaction	48 0	5 <b>2</b> 0	17 86
X14	Gregariousness	45 3	54 7	8 63
X15	Attitude towards scientific agriculture	54 0	<b>46</b> 0	12 62
X16	Innovativeness	48 7	51 <b>3</b>	15 85
X17	Religiosity	39 3	60 7	11 77
X18	Political awareness	55 3	44 7	2 37
X19	Alienation	42 7	57 3	17 73

experience in rice farming, intrinsic motivation competition orientation economic motivation values related to agriculture and political awareness nearly 60 00 per cent were in the low group category whereas with respect to mass media participation religiosity and alienation nearly 60 00 per cent were in the high group category Regarding education 70 70 per cent was in low group and 29 30 per cent in high group respectively Even though the literacy level in Kanyakumari district is 78 00 per cent, the situation of female agricultural labourers is far below

Kuttykrishnan and Suchetha (1989) and Kaur (1991) have also reported that illiteracy was found to be prevalent among female agricultural labourers and more than 70 00 per cent had never been to school. All this points to the grim fact that this strata of females have to go a long way to reap the benefits of education.

# 4 5 Relationship between socio personal and psychological characteristics and labour efficiency

Multiple regression analysis and path analysis were employed under the study for establishing the relationship between socio personal and psychological characteristics of women agricultural labourers with labour efficiency. While the former gives the contribution of each variable to labour efficiency keeping other factors constant the latter reveals the direct and indirect effects of the variables on labour efficiency.

# 4 5 1 Contribution of the socio-personal and psychological variables to labour efficiency

The results of multiple regression analysis done with the 19 independent variables against labour efficiency are presented in Table 20. The coefficient of determination worked out was 0.7592 which revealed that over 75 per cent of the variation in labour efficiency was explained by all the variables selected for the study. Hence, the hypothesis that the variation in the labour efficiency of women agricultural labourers would not be explained by the socio personal and psychological variables included in the study was rejected.

partial regression coefficients computed showed that out of the 19 socio personal and psychological variables eight variables namely caste intrinsic motivation cosmopolite orientation economic motivation values related to agriculture gregariousness, attitude towards scientific agriculture innovativeness were highly significant and three factors namely independence satisfaction and alienation were significant the labour efficiency of women agricultural contributing to labourers Hence the hypothesis that there would be no significant contribution of each ofsocio personal and psychological factors towards labour efficiency was rejected nthe case of eleven variables mentioned above The variables which did not exhibit significant regression coefficient were

Table 20 Simple correlation and multiple regression analysis of socio personal and psychological variables on labour efficiency

 Varial No	ole Variable name	Correlatio r	n Regression analysis b value
X1	Age	0 0815	0 0886
<b>X</b> 2	Education	0 0002	0 0002
хз	Caste	0 3154	9 3985 <sup>**</sup>
X4	Experience in rice farming	~0 0344	0 0689
<b>X</b> 5	Mass media participation	0 1044	0 6656
X6	Intrinsic motivation	0 4953	2 3829**
<b>X</b> 7	Competition orientation	-0 0189	0 2436
<b>X</b> 8	Independence	0 1426	1 6328 <sup>*</sup>
<b>X</b> 9	Knowledge of paddy	0 0661	0 3458
X10	Cosmopolite orientation	0 1875	1 5439**
X11	Economic motivation	0 5191	1 3348**
X12	Values related to agriculture	0 1614	1 6360**
X13	Satisfaction	0 1343	0 <b>4595</b> *
X14	Gregariousness	0 2351	1 6852**
X15	Attitude towards scientific agriculture	0 4520	1 6655**
X16	Innovativeness	0 2865	1 2520**
<b>X17</b>	Religiosity	0 0794	0 7913
X18	Political awareness	0 0255	0 2625
X19	Alienation	0 1219	0 9557*
R <sup>2</sup>	0 7592		-

<sup>\*\*</sup> significant at 1 per cent level \* significant at 5 per cent level

age education experience in rice farming mass media participation competition orientation knowledge of paddy religiosity and political awareness. Therefore the hypothesis that there would be significant contribution to labour efficiency by each of these eight variables was accepted. The multiple regression equation predicting the labour efficiency was as follows.

```
Y - 8 65 + 0 0886 X_1 + 0 0002 X_2 + 9 3985 X_3 0 0689 X_4 + 0 6656 X_5 + 2 3829 X_6 - 0 2436 X_7 + 1 6328 X_8 0 3458 X_9 + 1 5439 X_{10} + 1 3348 X_{11} + 1 6360 X_{12} + 0 4595 X_{13} + 1 6852 X_{14} + 1 6655 X_{15} + 1 2520 X_{16} + 0 7913 X_{17} + 0 2625 X_{18} + 0 9557 X_{19}
```

From the prediction equation it could be said that an in intrinsic motivation would lead to an increase in labour efficiency by 2 3829 units, other factors being kept Similarly an unit increase in caste independence constant cosmopolite orientation economic motivation values related to satisfaction gregariousness attitude towards agriculture scientific agriculture innovativeness and alienation would increase in the labour efficiency by 9 3985 an 1 6328 1 3348 1 6360 0 4595 1 6852 1 6655 1 2520 and 0 9557 1 5439 units respectively While positive changes in the above

variables would lead to increase in labour efficiency the variables experience in rice farming competition orientation and knowledge of paddy showed that an increase in experience in rice farming competition orientation and knowledge of paddy would lead to a decrease in labour efficiency by 0 0689 0 2436 and 0 3458 units respectively

# 4 5 2 Direct and indirect effects of the socio-personal and psychological variables of the women agricultural labourers on their labour efficiency

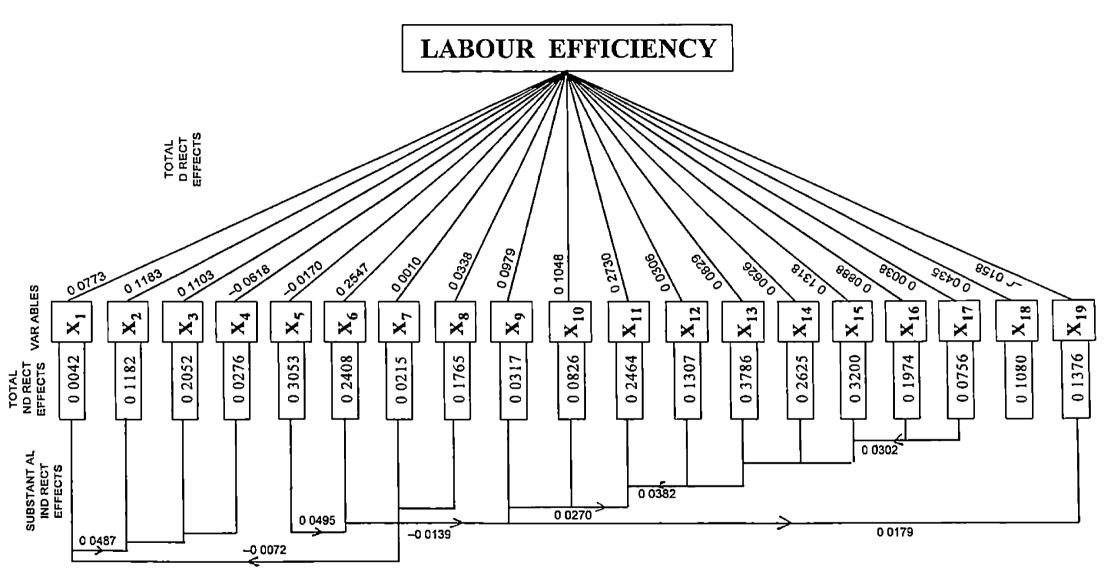
In order to gain insight into the path through which the independent variables exert influence on labour efficiency both directly and indirectly path analysis was carried out with all the independent variables

The results of path analysis are presented in Table 21 (Fig 3) From the table it is evident that the variable motivation had the highest positive and direct effect economic (0 2730) on labour efficiency There was positive and direct effects of intrinsic motivation (0 2547) attitude towards scientific agriculture (0 1318) education (0 1183) caste cosmopolite orientation (0 1048) (0 1103) innovativeness (0 0888) age (0 0773) gregariousness (0 0626) political awareness (0 0435) values related to agriculture (0 0306) and religiosity (0 0038) in that order of importance in terms of their direct effect on the labour efficiency ofwomen

Table 21 Direct and indirect effect of the socio personal and psychological variables on labour efficiency

Varia		Total	Total Total		Substantial indirect effect		
Code	No Variable	effect	direct effect	ındırect effect	1	11	ш
XI	Age	0 0815	0 0773	0 0042	0 0479 (14)	0 04B7 (X2)	0 0460 (X11)
12	Education	-0 0001	0 1183	0 1182	0 0446 (19)	0 0424 (X6)	0 0391 (X11)
13	Caste	0 3155	0 1103	0 2052	0 0831 (16)	0 0774 (XII)	0 0321 (X15)
14	Experience in rice farming	0 0342	0 0618	0 0276	0 0624 (XI)	0 0411 (X2)	0 0148 (X9)
15	Mass media participation	0 2883	0 0170	0 3053	0 0495 (%6)	0 0457 (X9)	0 0437 (X11)
16	Intrinsic motivation	0 4995	0 2547	0 2408	0 1541 (111)	0 0646 (X15)	0 0360 (13)
17	Competition orientation	-0 0225	0 0010	0 0215	0 0159 (X15)	0 0139 (X9)	0 0072 (X1)
18	Independence	0 1427	0 0338	0 1765	0 0670 (%11)	0 0643 (X6)	0 0219 (X3)
19	Knowledge of paddy	-0 0662	0 0979	0 0317	0 0539 (X2)	0 0179 (X18)	0 0137 (X15)
110	Cosmopolite orientation	0 1874	0 104B	0 0826	0 0270 (XII)	0 0141 (116)	0 0140 (13)
111	Economic motivation	0 5194	0 2730	0 2464	0 143B (X6)	0 0663 (X15)	0 0318 (113)
112	Values related to agriculture	0 1613	0 0306	0 1307	0 0463 (X6)	0 0382 (X11)	Q 0249 (X15)
113	Batisfaction	0 2957	0 0829	0 3786	0 1047 (X11)	0 0771 (X6)	0 0310 (X15)
114	Gregariousness	0 3251	0 0626	0 2625	0 0583 (X11)	0 0395 (X6)	0 0292 (X15)
115	Attitude towards scientific agriculture	0 <b>451</b> B	0 1318	0 3200	0 1373 (X11)	0 1249 (X6)	0 026B (13)
116	Innovativeness	0 2862	0 088B	0 1974	0 0721 (111)	0 0495 (X6)	0 0302 (115)
117	Religiosity	0 0794	0 003B	0 0756	0 0352 (X11)	0 0257 (16)	0 0192 (X13)
<b>118</b>	Political awareness	0 0327	0 0435	0 1080	0 0402 (X9)	0 0324 (X2)	0 0169 (11)
119	Alienation	0 121B	0 0158	0 1376	0 0523 (16)	0 0480 (X11)	0 0239 (X15)

Out of 57 substantial effects, 14 each pass through X11, 12 each pass through X6, 10 each pass through X15, 5 each pass through X9, 4 each pass through X2 and X3, 3 each pass through X1,2 each pass through X13 and one each pass through X4, X16 and X18



Out of 57 substan all effects 14 each pass through X 12 each pass through  $X_6$  10 each pass through  $X_5$  5 each pass through  $X_9$  4 each pass through  $X_2$  and  $X_3$  3 each pass through  $X_4$  2 each pass through  $X_5$  5 each pass through  $X_6$  and  $X_8$  10 each pass through  $X_8$  5 each pass through  $X_8$  4 each pass through  $X_8$  10 each pass through  $X_8$  10 each pass through  $X_8$  10 each pass through  $X_8$  11 each pass through  $X_8$  12 each pass through  $X_8$  12 each pass through  $X_8$  13 each pass through  $X_8$  14 each pass through  $X_8$  15 each pass through  $X_8$  16 each pass through  $X_8$  16 each pass through  $X_8$  16 each pass through  $X_8$  17 each pass through  $X_8$  18 each pass through  $X_8$  19 each pass through  $X_8$  19 each pass through  $X_8$  10 each

Fig 3 Diagrammatic representation of direct and indirect effects of the independent variables on labour efficiency

agricultural labourers Knowledge of paddy (0 0979) satisfaction (-0 0829) and experience in rice farming (0 0618) had a substantial but a negative direct effect on labour efficiency The direct effects of independence (-0 0338) mass media participation (-0 0170), alienation (-0 0158) and competition orientation (0 0010) were having relatively less magnitude

Further it could be seen from Table 21 that out of the 57 substantial indirect effects, the variables economic motivation intrinsic motivation and attitude towards scientific agriculture had substantial indirect effects of as many as fourteen, twelve and ten variables, channelled through these variables Moreover the variable knowledge of paddy had indirect effects of five variables channelled through this variable The variables education and caste had indirect effects of four variables channelled through each of the variables Likewise, the variables age and satisfaction had indirect effects of three and two variables channelled through each of the variables respectively The indirect effect of one variable channelled through the variables experience in rice farming innovativeness and political awareness

The results of the regression analysis and path analysis indicated that the variables which had significant partial regression coefficients also had showed relatively higher

From this it could be concluded that the eleven direct effects intrinsic motivation variables namely caste independence cosmopolite orientation economic motivation values related to attitude towards agriculture satisfaction gregariousness scientific agriculture innovativeness and alienation had significant relation with labour efficiency

# 4 5 3 Discussion on the reasons for the nature of relationship of independent variables with labour efficiency

The reason for the observed nature of relationship of these independent variables with the labour efficiency of women agricultural labourers in the study are discussed below

#### 4 5 3 1 Economic motivation

motivational variable of the labour efficiency The Many factors are involved in the equation is a complex issue development of an individuals value system which in turn affects one s perception of the situation surrounding task Generally economic conditions and personal particular situation at a particular point of time may have significant on an individual s behaviour on the work When impact compares favourably with other occupations agriculture ın regular employment and remunerative wages the offering more agricultural labourers develop interest and thereby work with higher efficiency Agricultural labourers remain in the lower most rung of the socio-economic ladder in a society Earning money to meet their day-to day requirements is their prime motive and hence economic motivation being emerged as the most contributing variable to labour efficiency is justifiable. In line with the findings of this study Taylor (1911) Karn (1961) and Rajak and Sarkar (1991) have reported that economic motivation has positive association with labour productivity

#### 4 5 3 2 Intrinsic motivation

Intrinsic motivation exhibited a significant direct effect on labour efficiency of women agricultural labourers The inherent desire to excel in the work one sets to do is a common phenomenon seen in an individual It is manifested to a greater extent in a situation where scarcity and competition prevails The various influences of work experience cultural background aspiration level all affect one s inclination to work and are filtered through an individual s need which lead to motivation to perform the task at some degree of capacity In the present condition where employment is scanty and irregular the intrinsic motivation of women agricultural labourers creates a quest for perfection This leads to a concern for excellence in every field of activity Similar results of a positive association intrinsic motivation and labour efficiency was also reported by Hackman and Lawler (1971) and Gopal and Kumar (1979)

## 4 5 3 3 Attitude towards scientific agriculture

Attitude towards scientific agriculture depicted positive significant association with labour efficiency of women The demand for foodgrain production labourers agricultural increases day by day with the teeming population Under this circumstance scientific agriculture is the solution not only to augment foodgrain production but also to provide This fact has been of in agricultural sector employment well realised by the agricultural labourers as well creating them a constant urge for better performance Padmanabhan (1981) has stated that it is the attitude of an individual that decides his behaviour and hence the labourers with positive attitude towards agriculture might do the agricultural operations efficiently than those with negative attitude Alex (1994)in female agricultural labourers has stated that study on labourers have adjudged the merits of the modern agricultural scientific agricultural practices and are aware of the farmer s significance in foodgrain production This positive attitude towards scientific agriculture has resulted in better role performance in decision making with the farmer This finding derives support from almost similar studies conducted Singh (1978) and Singh and Singh (1982)

## 4 5 3 4 Education

Education had a positive direct effect on labour efficiency of women agricultural labourers Education is

necessary to bring out the best in man this fact is too obvious need any exposition For any economic activity education habit for the development of confidence and  $\mathbf{of}$ required scientific thinking and action for solving emerging problems For these purposes appropriate education at all Such education is equally important even for adults important on their farms and in village in every activity Education more particularly functional and vocational tends to improve the capabilities of farm labour and with the same amount of work achieve better awards But unfortunately the poorer classes the society tend to earn through wages and start working on farm at much earlier ages due to their poor living conditions Padmanabhan (1981) stated that number of illiterates was labourers and he found no significant association among women between education and efficiency However the finding of this study is supported by Ingle and Dharmadhikarj (1987) and Kanwar and Korane (1989)

#### 4 5 3 5 Caste

caste was found to have a significant effect on labour efficiency of women agricultural labourers. Every person inherits certain qualities from the race to which he belongs. A child inherits the skill of his parents by birth. Naturally he will be more efficient if he enters the trade of his parents. Agricultural labour is generally seen to be a caste occupation and hence women agricultural labourers belonging to agricultural

castes are found to be more efficient by virtue of their birth as well as experience Sharma and Sharma (1981) stated that a major factor causing low efficiency of labour in some parts of the country is caste distinction That is the farmers belonging to high castes do not even touch the plough and do not participate in field operations Such traditional values are to be replaced by value of work as the traditional agriculture is changing to commercial agriculture In contrary to the finding of this study Padmanabhan (1981) found no significant association between caste and efficiency of agricultural labourers However the findings of Dewett et al (1948) and Jhingan (1990) go line with this study

#### 4 5 3 6 Cosmopolite orientation

Cosmopolite orientation was found to have a positive significant relationship with labour efficiency of women agricultural labourers Cosmopolite women agricultural labourers move out of ' their local setting and interact with other people, receive certain cues from them which will serve to reinforce their knowledge regarding various improved farming techniques. As a result of this interaction there is scope for widening their horizons of thinking which ultimately leads to better understanding of the work and better performance. The finding of this study is in line with the study of Shilaja (1990) on farm women in which competition orientation was found to have

positive significant relationship with mixed farming productivity

#### 4 5 3 7 Innovativeness

Innovativeness exhibited a positive and significant relationship with labour efficiency Innovativeness acts as indicator of a person s evaluative perception of innovation with different dimensions Innovativeness it has been argued has contributed to the change in farming conditions and still continue to raise the performance level (1981) had Lerner indicated that concern with success was an activity and optimism that it will be attained it can only be sustained by commitment to activism which requires not only passive acquiescence towards innovations from the outside but also a vigorous sense of initiative from within oneself to activate new ways A woman agricultural labourer who is innovative is prepared to change her beliefs attitudes and ways of acting in response to new challenges and development Women agricultural labourers due to high exposure to mass media and social contacts are becoming aware of the various scientific agricultural practices As the women agricultural labourers realise the benefits accrued from this scientific cultivation they try to set a high quantum of production by adopting the same This might be the possible reason for a highly significant positive association of innovativeness with labour efficiency Closely related results were reported by Sagar and Ray (1984) and Gowda (1988)

#### 4 5 3 8 Age

Age was found to have a positive direct effect on the efficiency of women agricultural labourers labour agricultural labourers are being pushed into labour at an early age due to their economic compulsion So also they marry at early age and take up adult roles much early Since they involved in agricultural activities right from their early is possible to have better efficiency as stages it age increases Sharma and Singh (1970) Dipali (1979) Seema (1986) and Korane (1989) also reported that and Kanwar women agricultural labourers involve in agricultural work at an early age

#### 4 5 3 9 Gregariousness

was found to exhibit a highly Gregariousness significant positive influence on labour efficiency of women agricultural labourers In agriculture work is not divided into smaller parts nor workers are given separate work Here the work is done in a lot Workers have to be responsible co-operative because they have to decide about the next piece of work after completing the task in hand The women agricultural labourers were found to co-operate with their fellow workers and helped them in every respect They put primary emphasis on social relations at their places of work An agricultural labourer who has the capacity to move friendly with the fellow

workers creates a conducive environment to work. Such a type of feeling in their mind might be the possible reason for a positive association with labour efficiency. Mathewsom (1931) Schachter et al. (1951) and French (1964) have reported that group cohesiveness has a relation with productivity. Singh (1992) also in his study on female agricultural workers found that they co-operate and help their fellow workers in every respect.

#### 4 5 3 10 Political awareness

Political awareness was found to have a positive direct effect on labour efficiency of women agricultural labourers The women agricultural labourers work in groups in the field and this gives them an opportunity to interact and communicate with others This interaction makes them to acquire much awareness about the political situations and other local happenings Such an awareness makes them more receptive to new ideas and this might be the reason for positive association with labour In contrary to this Singh (1992) reported that the agricultural workers have little awareness about the prevailing political situation and they do not bother to talk about these things while working

#### 4 5 3 11 Values related to agriculture

This variable was found to have a significant positive association with labour efficiency of women agricultural labourers. Values and beliefs have got a central role in the

process and it is assumed that thev are crucial influencing women agricultural labourers goals and behaviour Technological change requires behavioural change on the part farm labourers and behavioural change will not occur until these values change In the present study the women agricultural labourers were found to possess more of traditional values and were resistant to change Interestingly this sentimentality has inculcated in them an attachment towards agriculture and this might be the reason for the positive association with their labour efficiency Padmanabhan (1981) in his study on agricultural labourers found a significant positive relationship between value orientation and efficiency  $\mathbf{of}$ agricultural labourers The finding of this study though not similar confirmity with the studies reported by Supe and Kolte (1972)and Singh and Sohal (1976)

# 4 5 3 12 Religiosity

Women agricultural labourers were found to have a positive direct effect of religiosity on their labour efficiency marked by traditional towards They were outlook their surroundings and were afraid of God more than they were afraid of farmer This belief constantly reminds them that they will the get their wages only by doing work Also they have some fear of the farmer because they get the wages in the evening or soon thereafter because a majority of them work as daily

earners The workers had a staunch belief that if they did not perform well they may have to bear the consequences in their next birth All this made the women agricultural labourers put in more effort thereby increasing their efficiency

#### 4 5 3 13 Independence

Independence was positively and significantly women associated with labour efficiency of agricultural labourers In the absence of menfolk many times women are left with the burden of managing their farm and home alone Due to their continuous involvement in performing various activities they might develop the capacity of taking decisions independently any help from outside Their active participation such activities and farming might have improved their managerial capacity In most of the field situations the agricultural labourers have an opportunity for self expression and in such a situation the increase in their working capacity is inevitable Almost similar results were reported by Shrivastaya and Tyagi (1976) and Vinge (1987)

#### 4 5 3 14 Satisfaction

Satisfaction exhibited a significant positive association with labour efficiency of women agricultural labourers. A contended life in all aspects makes a person alert and helps to develop interest in the work one sets to do. It is human nature to bestow more attention and concentration towards work when

one is free from other mental tensions. Women agricultural labourers were also seen to exhibit similar trend. Lawler and Hall (1970) viewed that the degree of performance is contingent upon the rate of higher order need satisfaction. Sharma (1974) stated that the workers seem to be relatively content with their work groups families neighbourhoods and communities. Agrawal (1979) reported that when a worker has his family day in and day out around him he becomes healthy and vigorous and as a result efficient. This result is supported by the research findings of Vroom (1964). Agrawal and Bansil (1969). Sandhu and Singh (1977) and Singh (1988).

## 4 5 3 15 Mass media participation

Mass media participation was found to have a positive association with labour efficiency of women agricultural labourers Mass media play a significant role in the spread of new ideas It also provides opportunities for repeated exposure to new technologies and motivate towards positive action Due to their repeated exposure to these sources the women agricultural labourers gain knowledge about recent improvements in agriculture As the women agricultural labourers become aware about the benefits of the improved practices through mass media they try to perform such operations in the field in a better way The finding of this study is in line with those reported by Kaur (1982) Renukaradhya (1983) Saradamoni (1983)and Bhagat and Mathur (1989)

#### 4 5 3 16 Alienation

Alienation was found to have a negative direct effect on labour efficiency A woman agricultural labourer with higher level of alienation does not identify herself with work but feels herself apart or alienated from its purposes When work activity does not permit control does not evoke a sense of purpose or does not encourage larger identifications, employment becomes simply a means to the end of making a living and the feels estranged Naturally with such labourer а their efficiency gets reduced Sheth (1971) condition stated that as society moves from simple craft oriented technology to modern mass production system, the worker feels increasingly alienated from his job resulting in progressively decreasing commitment Veroff (1979) stated that a refined analysis of the achievement imagery revealed that women s protocols differ significantly from men's in two respects viz a) a more frequently stated need to work alone without collaboration and b) a more frequently stated need to achieve solely as one s Similar result was reported by Singh (1992) own

#### 4 5 3 17 Competition orientation

Competition orientation had negative association with labour efficiency Agricultural work necessitates a co operative spirit among the workers as most of the work is done in groups. This helps to create a healthy atmosphere for team work. When the

spirit of competitiveness is in its peak the fundamentality of team spirit is lost each trying to overcome the other. This ultimately results in mental disturbance and loss in group cohesiveness leading to a decrease in their efficiency. Contrary to this Shilaja (1990) reported that participation in competition offers an environment of working for excellence which will enable the farm women to manifest their excellence in their field activity

## 4 5 3 18 Knowledge of paddy

is the treasure of truth and facts and is Knowledge pre requisite for performing any activity with perfection In the present study the knowledge of farm women on scientific paddy aspects was assessed and this was found to have association with labour efficiency Most ofthe women agricultural labourers in this study were illiterates or less formal schooling and hence their low knowledge on scientific crop cultivation is justifiable As the women agricultural labourers are involved in the agricultural operations right from an early age they do the work mechanically without any technical For example they may plant seedlings without knowing the name of the variety In such a situation it is possible have no association between knowledge and labour efficiency In line with the present study Padmanabhan (1981) found no relation between knowledge and efficiency It might be because the

number of women labourers studied had little knowledge of scientific agriculture and about 80 50 per cent of the women labourers had only below average knowledge on scientific agriculture

## 4 5 3 19 Experience in rice farming

Continuously going through the same set of movements in particular simplified tasks, gives a greater opportunity for detailed observation and finding out a better way of doing work When a person is engaged constantly in one kind of work the ability to do the work increases because practice makes perfect This statement may not hold true in the case of women agricultural labourers wherein most of the agricultural operations performed by them require little or no skill In the present study it was found that the women agricultural labourers apart from agricultural works engage themselves non in agricultural occupations for most part of the year This might be the possible reason for negative association of experience and their efficiency In line with this observation Padmanabhan (1981) stated that since there were more number of young labourers among the sample of women labourers their period of exposure was also less and hence a significant negative relation with labour efficiency was observed Ramanathan (1995) found no relationship oflabour experience with farmer labour relationship

## 4 5 Employment and wage pattern of women agricultural labourers

Throughout the history of mankind women have economic activity along with men in As a matter ofthe economic function has been the joint responsibility of both all ages In this study the employment of women agricultural labourers in different agricultural and non agricultural operations was given focus and the results are being discussed below

# 4 5 1 Monthwise employment pattern of women agricultural labourers in Kollam District

The monthwise employment pattern of women agricultural labourers in Kollam district are depicted in Table 22 (Fig. 4)

Tt. observed that the total number of days employment of women agricultural labourers in a year was 207 days (approximately 7 months) Of the 207 days of employment per year per woman agricultural labourer 82 days were in agricultural labour accounting for 39 61 per cent and the remaining 125 (60 39 per cent) were in non agricultural labour It was also inferred from the table that there was relatively more employment from January to March and May During the months ofand November December there was relatively slack July-August in employment

Table 22 Monthwise employment pattern of women agricultural labourers in Kollam district (No of days of employment)

	ionth	Agricultural	Non-agricultural	Total
1995	April	2	17	19
	May	9	13	22
	June	9	10	19
	July	3	7	10
	August	2	11	13
	September	r 14	2	16
	October	16	3	19
	November	4	2	6
	December	8	6	14
1996	January	7	16	23
	February	6	19	25
	March	2	19	21
T	otal	82	125	207
	1995	1995 April May June July August September October November December 1996 January February	1995 April 2 May 9 June 9 July 3 August 2 September 14 October 16 November 4 December 8 1996 January 7 February 6 March 2	1995 April 2 17  May 9 13  June 9 10  July 3 7  August 2 11  September 14 2  October 16 3  November 4 2  December 8 6  1996 January 7 16  February 6 19  March 2 19

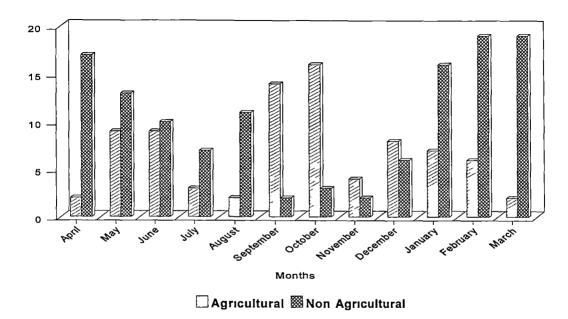


Fig 4 Monthwise employment pattern of women agricultural labourers in Kollam District (No of days of employment)

# 4 5 2 Monthwise employment pattern of women agricultural labourers in Kanyakumari district

A view at Table 23 (Fig 5) brings to focus the monthwise illuctuations in the number of days of gainful employment of women agricultural labourers in Kanyakumari district

The results presented in Table 23 reveal that on an average the women agricultural labourers were employed for 182 days in a year Of this, 78 days (42 86 per cent) were in agricultural labour and the remaining 104 days (57 14 per cent) were in non agricultural labour. The maximum number of days of employment was in January (22 days) followed by March (20 days) and the least number of days of employment was during the months of August September and December

# 4 5 3 Distribution of working days for various operations per person per year

24 shows the distribution of working Table davs for various operations per person per year In the case of agricultural operations in Kollam district the highest number of working days were spent for transplanting followed by harvesting in Kanyakumari district the highest number of working days were spent for transplanting followed by weeding In the case of non-agricultural operations in both the districts maximum

Table 23 Monthwise employment pattern of women agricultural labourers in Kanyakumari district (No of days of employment)

 S1		<b></b>			
No	Month		Agricultural	Non-agricultural	Total
1	1995	April	5	12	17
2		May	7	4	11
3		June	11	8	19
4		July	6	9	15
5		August	2	8	10
6		September	9	4	13
7		October	11	4	15
8		November	9	5	14
9		December	5	8	13
10	1996	January	6	16	<b>2</b> 2
11		February	5	8	13
12		March	2	18	20
Total			78	104	182

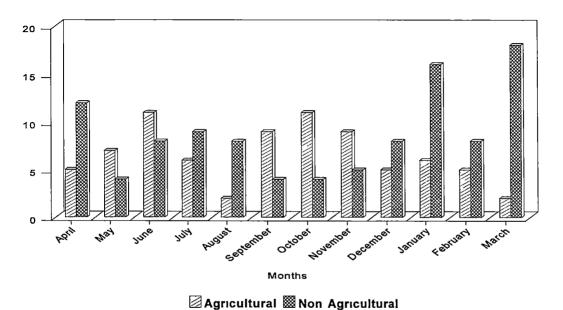


Fig 5 Monthwise employment pattern of women agricultural labourers in Kanyakumari District (No of days of employment)

Table 24 Distribution of working days for various operations per person per year

		Average working days			
S1 No	Name of operation	Kollam	Kanyakumari		
1	Transplanting	24	22		
. 2	Weeding	16	18		
3	Carrying manure	9	14		
4	Harvesting	22	15		
5	Transporting harvested produce	11	7		
6	Irrigation	-	2		
7	Plaiting coconut leaves	14	17		
8	Cashew factory work	53	33		
9	Grading cashew	11			
10	Brick kiln work	47	21		
11	Mat and basket making from palmyra leaves	-	21		
12	Agave fibre extraction	-	12		
	Total	207	182		

number of days of employment were in cashew factory followed by brick kiln work

# 4 6 4 Income and wage pattern of women agricultural labourers in Kollam and Kanyakumari districts

Monthwise income and wage patterns  $\mathbf{of}$ women agricultural labourers were also studied and the results are furnished in Tables 25 to 27 (Fig 6) Wage in kind was converted to wage in cash for convenience in analysis

## 4 5 4 1 Monthwise income of women agricultural labourers in Kollam district

found from Table 25 that women agricultural labourers in Kollam district could get highest income from agricultural labour during the months of September-October this is the peak period for agricultural works The least income from agricultural labour was during April and August Ιt could also be seen that women agricultural labourers get higher income during April May the major share being obtained from non agricultural labour Women agricultural labourers in Kollam district could earn an average annual income of Rs 3610 00 from agricultural labour and Rs 5447 50 from non-agricultural labour Thus the average income per Rs 9 81 from day was agricultural labour and Rs 14 92 from non agricultural labour

Table 25 Monthwise income of women agricultural labourers in Kollam district (in Rupees)

Sl No Month		Agricultural (Rs )			 cultural Rs )	Total income (Rs )		
1	1995	April	110	00	1062	50	1172	50
2		May	435	00	812	50	1247	50
3		June	307	50	325	00	632	50
4		July	127	50	227	50	355	00
5		August	110	00	462	50	572	50
6		September	600	00	85	00	685	00
7		October	705	00	127	50	832	50
8		November	170	00	85	00	255	00
9		December	350	00	105	00	455	00
10	1996	January	300	00	560	00	860	00
11		February	255	00	647	50	902	50
12		March	140	00	947	50	1087	50
	rage an ome (Rs		3610	00	5447	50	9057	50
Ave	rage in	come/day (R	s) 9	81	14	92	24	73

# 4 6 4 2 Monthwise income of women agricultural labourers in Kanyakumari district

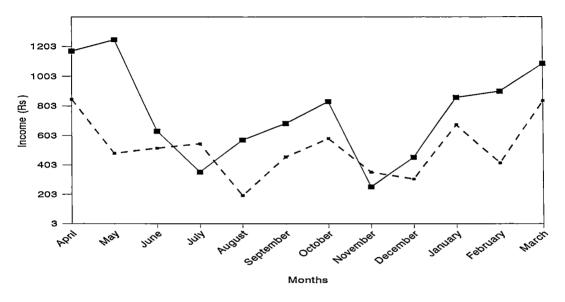
critical examination of the data presented in Table 26 (Fig 6) shows that the women agricultural labourers of Kanyakumari district derived maximum income from agricultural labour during September October and June being the peak for agricultural works During the months of March and August income from agricultural labour was the least Ιt could also be seen from the table that during March-April the women agricultural labourers got higher total income as their involvement in non agricultural operations was more during months It was also noticed from the table that woman labourer could earn an average annual agricultural income Rs 2695 00 from agricultural labour and Rs 3327 50 from non agricultural labour Their average daily income from agricultural labour was Rs 7 38 whereas the same from the non agricultural labour was Rs 9 12

4 6 4 3 Wage rates for various agricultural and non agricultural operations in Kollam and Kanyakumari districts

Table 27 indicates the wage rates for various agricultural and non agricultural operations as revealed from the study

Table 26 Monthwise income of women agricultural labourers in Kanyakumari district (in Rupees)

		-					
S1 No Mo	nth		tural ls )		icultural s )	Total i	
							, ,
1 1995	April	187	50	660	00	847	50
2	May	262	50	220	00	482	50
3	June	362	50	155	00	517	50
4	July	165	00	182	50	347	50
5	August	35	00	160	00	195	00
6	September	307	50	150	00	457	50
7	October	432	50	150	00	582	50
8	November	267	50	87	50	355	00
9	December	167	50	140	00	307	50
10 1996	January	255	00	420	00	675	00
11	February	177	50	240	00	417	50
12	March	75	00	762	50	837	50
Average annual income (Rs )		2695	00	3327	50	6022	50
•	come/day(Rs				12		50



■ Kollam District ■ Kanyakumarı District

Fig. 6. Monthwise income of women agricultural labourers in Kollam and Kanyakumari Districts

Table 27 Wage rates for various agricultural and non agricultural operations (in Rupees per head per day) in Kollam and Kanyakumari districts

5 <b>1</b>		 ¥	Wage rates (in Rs )					
No 	Name of operations	Koll	Kollam			Kanyakumari		
1	Transplanting	40/	to	50/	35/	to	40/	
2	Weeding	35/-	to	50/-	25/-	to	30/	
3	Carrying manure	50/-	to	60/	35/	to	40/	
4	Harvesting	40/	to	50/	45/	to	50/-	
5	Transporting harvested produce	35/-	to	45/-	15/	to	20/-	
6	Plaiting coconut leaves	35/-	to	50/-	15/-	to	20/	
7	Cashew factory work	30/-	to	35/-	35/-	to	40/-	
8	Cashew grading	15/-	to	20/-				
9	Brick kiln work	55/-	to	70/-	50/	to	60/-	
10	Mat and basket making from palmyra leaves		-		15/	to	20/	
12	Agave fibre extraction				20/	to	25/	

It could be seen that for almost all operations both agricultural and non agricultural the wage rates were higher in Kollam district compared to that in Kanyakumari district Among agricultural operations wage rates in both the districts were found to be higher for transplanting carrying manure and harvesting Brick kiln work was found to provide higher wages among the non agricultural operations to the labourers

### 4 5 5 Discussion on employment pattern and wage pattern

### 4 5 5 1 Employment pattern

The results of the analysis of employment pattern of women agricultural labourers in Kollam and Kanyakumari districts in terms of total number of days of employment in agricultural and non agricultural labour are given in Tables 22 and 23

Women who are generally conservative by nature are satisfied in having a sphere of activity at home But poverty low levels of living leave no alternative for women agricultural labourers but to work hard for wages This necessitous nature of the household economy makes it imperative for women workers to seek employment mainly in casual occupations in order to supplement their meagre family earnings Women from rural communities and even households of marginal cultivators seek wage employment During the months of May June and September to November the women agricultural labourers get more

In Kollam and Kanyakumari districts agriculture is employment mainly dependent on monsoon It is mainly during the onset of South West monsoon (May-June) and North East monsoon (September October) various agricultural operations are being done Regarding paddy land preparation for first crop starts during last week of April-May Land preparation application fertilisers and sowing are the operations in paddy cultivation during April May During June land preparation of main field transplanting and top dressing are done During July month second top dressing plant protection and weeding are the main works in paddy fields During September October months harvesting of first crop will be over Simultaneously t111 November land preparation and transplanting for the second crop will be started By January February months the second clop will be ready for harvest During these months fertiliser application weeding and plant protection as done in the first crop are to be done here also Atleast in 10 00 per cent of the total rice area of both the districts after the harvest of second crop pulses like blackgram cowpea are sown

Rice farming system has traditionally involved women for various crop care practices. Their participation differs from state to state and country to country depending on the intensity of cropping and mechanization of the farming system (Roy 1990). In the present study it was found that most women who were compelled to work as agricultural labourers were able to

find atleast during the peak season i e during work transplanting and harvesting Generally women did not take to ploughing but they worked mainly in sowing transplanting weeding and harvesting operations Transplanting being a rush work accounted for the largest number of mandays worked followed harvesting and it is in these operations that women were mostly employed though weeding and transporting manure harvested produce also emerged as predominantly women s work 85 shown by the number of working days But by no means the women labourers found as much work as they wanted agricultural Even when they were getting work for most of the time they were underemployed as they get very low wages or get work for a few hours in a day

Agriculture being seasonal and mostly rainfed the labourers were found to have gained more days of employment in field of non agricultural labour than agricultural labour especially during the lean season During January to April there relatively more unemployment in the field of agriculture and naturally the agricultural labourers go for non agricultural works Such employment productive in non occupations was generally meant agricultural for supplementing family income The major avenue for non-agricultural employment in both the districts was in cashew factory followed by brick kiln work and plaiting coconut leaves. Mat and basket making from palmyra leaves and agave fibre extraction are the other lucrative

non agricultural employment avenues available for women agricultural labourers in Kanyakumari district. Agave a hardy xerophytic spiny plant grown along the edges of fields is a good source of fibre used for making ropes bags, dolls etc. Women agricultural labourers reported that though they were interested in fibre extraction due to non availability of agave leaves could hardly get productive employment in this work. However it served as a leisure time activity providing additional income with no extra investment.

Among the various crops cultivated in Kollam and Kanyakumari districts paddy is the labour intensive crop which requires continuous management right from the beginning till the end when compared to perennial crops Even though paddy crop provides maximum number of days of employment to the women agricultural labourers as compared to other crops women labourers are not needed for all operations in paddy cultivation Their demand is at the peak only during the periods transplanting weeding and harvesting So during the lean seasons the women agricultural labourers find wage employment in all possible non-agricultural sectors This might be the possible reason for the results inferred from Tables 22 total 23

### 4 6 5 2 Income and wage pattern

There has been inadequate understanding and evaluation of women s contribution to the economy in the farm sector More

when the wages earned by the women labourers in agriculture In view of the important role of women concerned agriculture, the present study is undertaken to bring to light the extent of economic contribution by women from agricultural and non-agricultural activities Proverbially wages paid to agricultural labourers are low and meagre and many times not even enough to support a subsistence living Ιt is irony that in spite of the arduous nature of jobs needing a variety of skills, wages continue to be poor

Agricultural wages vary from region to region depending upon nature of work standard of living and supply and demand of labour There are different modes of wage payment which also widely vary from region to region The factors that determine modes of wage payment are mainly tradition and custom and lack of adequate cash with the employers Present study revealed that in Kollam and Kanyakumari districts wages for agricultural labourers were paid as cash or kind or both It has been noticed particularly in the case of paddy harvesting the wage that was This was given after harvesting paid mainly 85 kind and Harvesting was mainly done by the women labourers in Kollam district whereas in Kanyakumari district both women and labourers were engaged in paddy harvesting For threshing in both the districts women as well as male labourers were found to be engaged After threshing and winnowing the wages in kind given at the time of measuring the harvested produce

It was noticed that in Kollam district wages for harvesting were paid in kind at the rate of thirty to forty five 'pakka for every paranilam (14 cents). This is shared among the labourers engaged in harvesting. Usually for harvesting one 'paranilam', two labourers are needed. The payment as kind for harvesting was found to vary with respect to the distance between the paddy field and the threshing yard. In some areas of kollam district wages for harvest is paid as cash at the rate of Rs 40 to Rs 50 per labourer.

In Kanyakumari district also, the wages for harvesting are mainly paid as kind. They are paid generally at the rate of forty naazhi (approximately 12 kg) for every kooru (4 cents). One labourer can harvest at a maximum of one and a half kooru per day. However this wage rate varies with the distance of the threshing yard from the paddy field if the harvested produce has to be carried by head load. If the distance between the threshing yard and paddy field is more the harvested produce is usually transported in lorries.

Wages paid per head per day for agricultural and non agricultural operations in Kollam and Kanyakumari districts as revealed from the study are presented in Table 27. It could be seen from the table that on the whole the wage rates of women agricultural labourers in Kanyakumari district are comparatively lower than in kollam district. The difference is not the result

of any economic factor but is the influence of labour attachment It was observed that practices and bargaining power trade unionism among the agricultural labourers of Kerala strengthens bargaining power thereby enabling them to obtain wage rates It is viewed that the condition ofwomen agricultural labourers cannot be improved unless they are organised Organizations of the agricultural labourers would be essential to protect them from the exploitative forces rural scene to improve their bargaining power and also to act pressure groups for an efficient delivery of the benefits of development programmes

Tables 25 and 26 revealed that in the case offemale agricultural labourers the average daily income was less from agricultural labour than from non agricultural labour This might be due to the fact that the number of days of employment in agricultural labour was much lesser than the number of days ofnon agricultural labour employment in It could also be seen that the total income during January-May was higher compared other months This was due to the fact that during these months the women agricultural labourers could get more employment in non agricultural sector As the wage rates for employment in non agricultural sector is higher as compared to agriculture agricultural labourers preferred such jobs Moreover in most of the occupations like brick kiln cashew factory and

plaiting coconut leaves the wage will be based on the quantum of work done. So the women agricultural labourers were comparatively at ease in the work situation and could work according to their capacity

Thus it could be seen that the women agricultural labourers apart from agricultural work were found to be engaged in some other jobs in the off seasons. However they were found to get employment to a maximum of only seven months a year. The situation of women agricultural labourers in Kanyakumari district is relatively poor compared to Kollam district with a meagre average income of Rs 16 50 the reason being low wage rates. So the major problem of women agricultural labourers though employed is low wage rate which needs further more towards action

# 4 7 Labour efficiency of women agricultural labourers A cursory glance

The essence of the result on labour efficiency of women agricultural labourers is epitomized in the empirical model diagrammatically (Fig 7)

The model depicted in Fig 7 has three segments The dimensions of labour efficiency derived empirically are given in the central segment. They are determination in work situation 'inter-personal relationship confidence adjustability

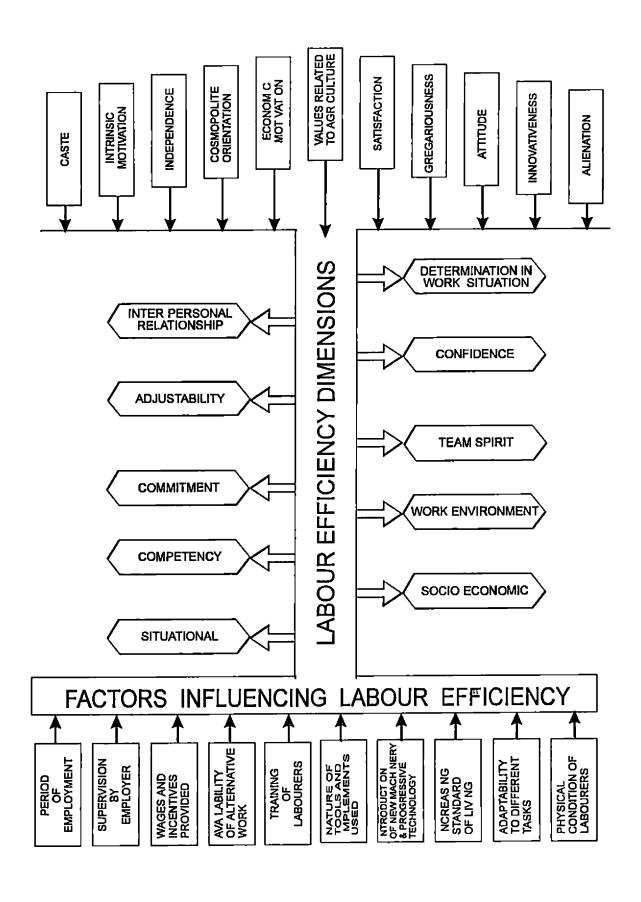


Fig 7 Empirical model of the study

team spirit commitment work environment competency socio economic and situational The upper segment indicates the socio personal and psychological variables of the women agricultural labourers which was found to have a significant contribution towards their labour efficiency. The above segments are connected to the labour efficiency by arrows indicating that these variables influence labour efficiency.

The socio personal and psychological characteristics of women agricultural labourers which significantly influence labour efficiency are caste intrinsic motivation independence cosmopolite orientation economic motivation values related to agriculture satisfaction gregariousness attitude towards scientific agriculture innovativeness and alienation

The segment factors influencing labour efficiency is divided into ten parts. The factors are arranged rank-wise from left to right. The factors influencing labour efficiency in their order of importance are 'period of employment, 'supervision by employer 'wages and incentives provided 'availability of alternative work', 'training of labourers nature of tools and implements used 'introduction of new machinery and progressive technology' increasing standard of living adaptability to different tasks and physical condition of labourers

# 4 8 Strategic model to improve the standard of living of women agricultural labourers

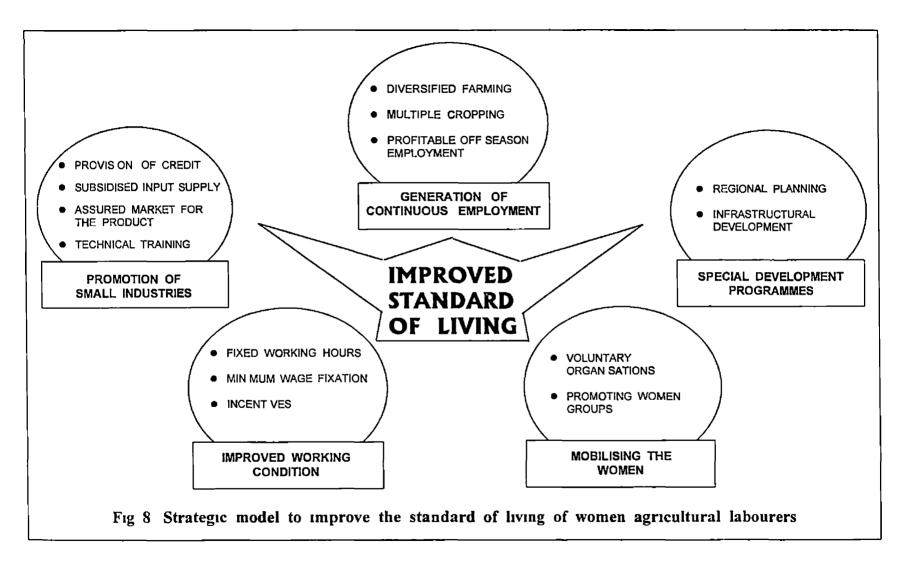
Development is one of the highest relevance in the country where the biggest problem is still poverty. Current framework of national development recognises women as a unique power unit and a potential resource which needs to be developed for the all round development of the society. This is much more true in case of rural women.

Status agricultural labourers has of women been continuously hammering the society in different forms from the primitive communities to this present cosmopolitan-modern Visualizing the paradox of unemployment on one side and scarcity of labour during peak seasons in agriculture attempts are needed to wisely bridge this gap Any attempt to improve the plight the agricultural labourers calls for both the creation ofadditional rural employment opportunities and increasing their income

In view of above a strategic model depicting the ways of improving the standard of living of women agricultural labourers in rice farming system was developed (Fig. 8)

#### 4 8 1 Generation of continuous employment

In farming the nature of work is such that it is generally impossible to avoid a considerable amount of



unproductive labour It should be eliminated as far as possible Diversified farming and multiple cropping are more helpful than the specialized types of farming in making the labour demand more even during the year. Since agriculture is seasonal the next alternative is to develop profitable off-season employment in non farm rural sectors. To increase the productivity of women workers and to make them economically independent subsidiary indoor works such as weaving knitting and embroidery can be popularised.

### 4 8 2 Promotion of small industries

Small scale industries which are dependent on the raw materials available in the rural areas must be developed so that more meaningful employment can be created. Providing credit at preferential interest rate and organizing co-operatives to ensure regular supply of needed inputs and guaranteeing market for the produce makes women agricultural labourers venture into such activities. Systematic training to enhance women s skills in such activities should also be arranged.

### 4 8 3 Improved working condition

Improved working condition in terms of fixed working hours minimum wage fixation and incentives help the women agricultural labourers work at ease and with interest Better wages and incentives help to increase their income which have a direct impact on their standard of living

#### 4 8 4 Mobilizing the women

It can be done through self-initiated efforts power of persuasion as in voluntary organisations and developing means for group dynamism and participation. The strategy to mobilise women by promoting women groups can generate awareness among women create leadership qualities and help them to gain self esteem Women groups can also be very effective in securing proper enforcement of law to protect their rights

#### 4 8 5 Special development programmes

All development programmes aimed at rural employment and income generation should be based on regional planning and be rationalised so as to create productive assets and generate permanent employment opportunities

Thus the above mentioned five fold measures can safeguard the interest of the agricultural workers and can ensure a sound income base thereby improving their standard of living

## Summary

#### 5 SUMMARY

Women play a vital role in the society It is primarily the economic reason that compels women to come out of home for The agricultural manual labour works labourers form significant section of the work force in a village on whom the cultivators are dependent for getting the work done on а farm Indian women in the recent past have been increasingly resorting to productive occupations and paid employment in the modern sector as well Agricultural labour income depends upon the vagaries of the monsoon as also the peculiar characteristics the agriculture prevailing in the region where the village is In so far as the output per labour is one of the major determinants of the general level of economic welfare, labour efficiency is a significant yardstick of economic progress No specific study on this aspect has been attempted so far So an exploratory study on labour efficiency and factors associated with it is expected to be helpful from the academic point of view and for policy decisions Considering the importance of labour efficiency, the present study was taken up with the following objectives

#### 5 1 Objectives

To develop and standardise a scale to measure labour efficiency of agricultural labourers

- To measure the labour efficiency of women agricultural labourers in Kollam and Kanyakumari districts with the developed scale
- 3 To identify the factors influencing labour efficiency of women agricultural labourers
- 4 To study the relationship of socio-personal and psychological characteristics with the labour efficiency of women agricultural labourers
- 5 To analyse the employment and wage pattern of women agricultural labourers in Kollam and Kanyakumari districts

#### 5 2 Methodology

The study was conducted in Kollam district of Kerala and Kanyakumari district of Tamil Nadu. Two blocks each from the two districts and three panchayats each from the two selected blocks were selected at random. A total of 300 women agricultural labourers were selected at random from the two study districts at the rate of 25 each from the selected panchayats.

Labour efficiency, the dependent variable of the study was measured with the help of a scale developed for the study.

The item generation activity based on review of literature and expert discussion resulted in 115 items reflecting various.

labour efficiency lhese items were subjected t aspects of relevancy rating by judges and 58 items were retained after These 58 items were administered to 100 women judges rating agricultural labourers of non-sample villages and their response was got on a five point continuum with scores 5, 4 3 Item analysis was performed on the 58 items Thirty two items which had shown significant discrimination index and item-total score correlation were selected for inclusion in the final scale The scale was standardised by subjecting to various tests The dimensions of the scale were validity and reliability identified through cluster analysis

Sixteen factors influencing labour efficiency were collected by review of literature and discussion with experts Based on judges rating ten factors viz , availability of alternative work adaptability to different tasks increasing standard of living period of employment, training of labourers supervision by employer, introduction of new machinery progressive technology physical condition of labourer nature of tools and implements used and wages and incentives provided were selected for the study Employment and wage pattern were studied from the sub sample by keeping a register with each respondent and the same was verified at fortnightly intervals for one year from April 1995 to March 1996 Then the month wise employment total number of days engaged in different pattern operations and wage pattern were analysed

Nineteen socio personal and psychological variables namely age, education, caste, experience in rice farming, mass participation intrinsic motivation, media competition orientation independence knowledge of paddy, cosmopolite orientation economic motivation values related to agriculture attitude towards satisfaction gregariousness scientific agriculture innovativeness religiosity political awareness and alienation were selected based on relevancy rating to find out the influence of these variables on labour efficiency These variables were measured using the already available scales either as such or with slight modification

The data were collected using a pre-tested and structured interview schedule during December 1995 to February 1996 Mean simple percentage percentage mean score, student's t test regression analysis and path coefficient analysis were the statistical tools used to analyse the collected data in this study

The salient findings of this study are summarised as follows

- 5 3 1 Cluster analysis of the 32 items included in the scale resulted in the formation of ten different dimensions
- 5 3 2 The dimensions of the scale identified based on cluster analysis were determination in work situation inter personal

- relationship, confidence, 'adjustability, team spirit 'commitment 'work environment 'competency, socio-economic and 'situational'
- 5 3 3 The analysis of overall labour efficiency of the women agricultural labourers indicated that majority of them (63 00 per cent) were under low efficiency group
- 5 3 4 There was significant difference between the women agricultural labourers of Kerala and Tamil Nadu with respect to their overall labour efficiency level
- 5 3 5 The district category-wise analysis indicated that in both the districts nearly 60 00 per cent of the respondents were under low efficiency category
- 5 3 6 Dimension wise analysis of labour efficiency showed that majority of them belonged to the high group under the dimension 'adjustability competency' whereas majority had and low efficiency with respect to dimensions such as 'determination in work situation', inter personal relationship, 'team spirit 'socio-economic 'commitment 'work environment' 'situational The respondents were observed to have neither high nor low efficiency in case of 'confidence dimension
- 5 3 8 The proportion of respondents of Kollam and Kanyakumari districts with respect to the factors introduction of new machinery and progressive technology' and nature of tools and implements used differed significantly

- factors influencing labour efficiency in the total 5 3 9 in their order of importance were period of employment employer, wages and incentives provided supervision bу availability of alternative work training of labourers, nature of tools and implements used introduction of new machinery and technology increasing standard  $\mathbf{of}$ living progressive adaptability to different tasks and physical condition oflabourers
- 5 3 10 The multiple regression analysis revealed that the 19 independent variables put together contributed significantly to the labour efficiency of women agricultural labourers and explained 75 92 per cent of the variation in labour efficiency
- 5 3 11 The variables namely economic motivation intrinsic motivation attitude towards scientific agriculture caste cosmopolite orientation innovativeness, gregariousness and values related to agriculture were found to have significant contribution and direct effect on labour efficiency and were considered to be related to the labour efficiency of women agricultural labourers
- 5 3 12 Women agricultural labourers of Kollam district were found to get employment for 207 days 82 days as agricultural labour and 125 days as non agricultural labour

- 5 3 13 Total number of days of employment of women agricultural labourers in Kanyakumari district was 182 78 days as agricultural labour and 104 days as non-agricultural labour
- 5 3 14 During the months of January-March and May there was more employment for women agricultural labourers of Kollam district and during July August and November December there was relatively slack in employment
- 5 3 15 For women agricultural labourers in Kanyakumari district the maximum number of days of employment was in January and March and the least during August September and December
- 5 3 16 In both the study districts the highest number of working days in agricultural labour was spent for transplanting and in non agricultural labour it was in cashew factory followed by brick kiln work
- 5 3 17 The average annual income from agricultural and non agricultural labour was Rs 3610 00 and Rs 5447 50 in Kollam district, whereas it was Rs 2695 00 and Rs 3327 50 in Kanyakumari district respectively
- 5 3 18 The average income per day was Rs 9 81 and Rs 14 92 from agricultural and non agricultural labour in Kollam district and it was Rs 7 38 and Rs 9 12 in Kanyakumari district respectively

5 3 19 The wage rates for both agricultural and non agricultural operations were in general higher in Kollam district compared to Kanyakumari district

#### 5 4 Implications of the study

- 5 4 1 The labour efficiency scale developed in this study can be used to assess the labour efficiency of agricultural labourers in any single crop enterprise as the items of the scale were so chosen to suit various crop enterprises. The scale has been deliberately made simple so that the scale could be easily used in recording the response of the agricultural labourers as well as in computing the labour efficiency score
- 5 4 2 The efficiency scale having clear cut empirically derived dimensions can be used to measure the labour efficiency on these dimensions
- 5 4 3 This empirically derived dimensions can be the foundation based on which necessary programmes for development of labour efficiency of agricultural labourers can be laid upon
- 5 4 4 The study has pointed out that the labour efficiency in general of both the districts were poor Hence greater attention is to be given focusing on the factors bound to influence their efficiency
- 5 4 5 It was revealed from the study that economic motivation intrinsic motivation and attitude towards scientific agriculture

were the important variables of women agricultural labourers in influencing their efficiency. Hence special emphasis is to be laid out on these variables while planning future labour development programmes

5 4 6 It was observed from the study that the maximum period of employment available for a woman agricultural labourer was 7 months and the remaining 5 months go unproductive. Hence it is suggested that more avenues of employment has to be created for the agricultural labourers

#### 5 5 Suggested lines of future research

- 5 5 1 The present study has been undertaken to assess the labour efficiency in rice production system only. Hence it is suggested that similar studies may be taken up in future to access the labour efficiency of agricultural labourers involved in other crop cultivation.
- 5 5 2 The present study was conducted in the state of Kerala and Tamil Nadu To know whether regional differences exist within the State studies may be undertaken in future to analyse the labour efficiency of women agricultural labourers within the states as well
- 5 5 3 Sexual discrimination regarding labour efficiency need to be analysed under different regions

- 5 5 4 The study revealed that labour efficiency is low in both the study districts In depth studies may be carried out to explicit the possible reasons so that action can be carried out in these lines
- 5 5 5 The intra household distribution of labour and time use and the influence it makes on their efficiency reserved for farm work need to be studied

## References

#### REFERENCES

- Aggarwal P C 1973 The green revolution and rural labour
  Shri Ram Centre for Industrial Relations and Human
  Resources New Delhi p 148
- Agrawal A N 1979 Indian economy nature, problems and progress Vikas Publishing House Pvt Ltd Kanpur p 547
- Aganwal G D and Bansil P C 1969 Economic theory as applied to agriculture Vikas Pub New Delhi
- Alexander K C 1974 Agricultural labour unions A study in three south Indian States NICD Occasional Research paper I NICD Hyderabad
- Alexander K.C. 1981 Peasart Organisations in South India
  Indian Social Institute Kalpana printing House New
  Delhi p 30
- Alexander K C 1982 Agricultural development and social transformation A study in Ganganagar Rajasthan

  Journal of Rural Development 1 1 17
- Alex P Jiju 1994 Role of agricultural labourers in decision bу making in paddy production farmers Thiruvananthapuram district M Sc (Ag ) Thesis (Unpub ) College of Agriculture Vellayani
- Alphonsa A K 1978 A study of Padannas of Nedupuzha Urpub

  Research Report Department of Sociology Univ of

  Kerala Thiruvananthapuram

- Anantharaman, M 1991 Managerial efficiency of cassava farmers
  Ph D Thesis (Unpub) College of Agriculture
  Vellayani
- Anastasi, Anne 1961 Ps/chological testing The Macmillan
  Co New York pp 105 170
- Anbalagan S 1974 A study of factors influencing adoption of package of practices for H Y V of paddy Post Graduate Research or Extension Tamil Nadu Agric Univ Coimbatore
- Babu, R R 1987 A study on adoption behaviour and economic performance of grape growers of Bangalore and Kolar districts M Sc (Ag ) Thesis (Unpub ) Univ of Agric Sci Bangalore
- Baby K Bijimol 1995 Cause and effect analysis of in migration of agricultural labourers M Sc (Ag)
  Thesis (Unpub) College of Agriculture Vellayani
- Badiger C L 1979 A study on the participation of farm women in decision making on farm and home aspects in Dharwad district of Karnataka State M Sc (Ag) Thesis (Unpub) U A S Bangalore
- Balaraman S N 1985 Sex discrimination in farm wages in Tamil
  Nadu Ind 1 Agric Econ 40(3)
- Banki I S 1974 Dictionary of Cupervision and Hanagment Systems Research Los Angeles
- Bansil P C 1975 Agricultural problem f Irdia Vikas Publishing House Pvt Ltd Delhi p 188

- Barkat E K 1987 Pattern of employment in a rural area of
  Bangladesh Rural Devpt Abstract 10(2) 120
- Barnard C S and Nix J S 1973 Farm planning and central Cambridge University Press Cambridge
- Barnett H G 1953 Innevation The basis of cultural change
  Mc Graw Hill Book Company New York
- Beal G M and Sibley D M 1967 Adoption of agricultural technology by the Indians of Gautemala Rur Sociel Rep (62) Dept of Sociology and Anthropology lowa State Univ Ames Iowa
- Benjamin F 1954 Introduction to factor analysis D Van Nostrand Company New York
- Bennett Spencer and Bowers David 1976 An introduction to multivariate techniques for social and behavioural sciences. The Machillan Press Ltd. London
- \*Besen S M 1971 Education and productivity in U S manufacturing Some cross section evidence 7 Pc I Ecol 1 6
- Bhagat R and Mathur A N 1989 Mass media and farm women Intellectual Publishing House New Delhi
- Bignen, E J 1970 Cluster analysis survey and evaluation of techniques Gronigen Tilburn University Press London
- Biplab D 1980 The new agrariar technology and India Macmillan Co of India p 339

- Bishnoi, R N 1966 Pattern of employment and the nature and causes of unemployment in agriculture Indian Journal of Agricultural Ec nomics 21(2) 51-61
- Blauner Robert 1965 Alieration and freedem The fact ry worker and his indu try University of Chicago Press Chicago
- \*Bonean C A 1960 The effect of violation of assumption underlying the t test Psychological Bulletin 57(1) 49-64
- Brief, A P and Aldag R J 1975 Fmployee reactions to job characteristics A constructive replication Journal of Applied Psychology 60 182 186
- Bronislaw M 1964 Labour Productivity Mc Graw Hill Book Co New York p 28
- Census of India 1981 p 15
- Chakravarthy S 1976 Women power in agriculture furuk chetra 24(4) 8 12
- Chakraverty M L Singh J P and Atibudhi H N 1989 Economic analysis of employment income and consumption pattern of tribal farmers 7 Rur Devt 8(1) 97 108
- \*Chambers R and Harriss J 1977 Comparing twelve South Indian villages In search of practical theory In Green Revolution Technology and change in Rice growing areas of Tamil Nadu and Sri Lanka B H Farmer (Ed ) Macmillan Delhi

- Chandran S A 1989 Impact of development programmes of promoting pepper production in Kerala M Sc (Ag)

  Thesis (Unpub ) College of Agriculture Vellayani
- Chansarkar B A 1987 Applied multivariate analysis Himalaya
  Publishing House Bombay p 28
- Chatfield Christopher and Collins J Alexander 1980 Introduction to multivariate analysis Chapman and Hall London
- \*Chaudhari D P 1968 Education and agricultural productivity in India Ph D Thesis (Unpub ) Univ of Delhi
- Chauhan J B S 1983 Agricultural labour in India Social change 13(3)
- Cherrington D J Reitz H J and Scott Jr W E 1971 Effects of contingent and non-contingent reward on the relationship between satisfaction and task performance Journal of Applied Psychology 55 531 536
- Choudhary D P 1984 Education and Agricultural Productivity in India Ph D Thesis Univ of Delhi
- Clark Donal T and Gottfried Bert A 1957 Dictionary of

  business and finance Thomas Y Growell Company New

  York p 47
- Cole, W E and Sanders R D 1985 Internal migration and rural unemployment in the third world American Econ mic Review 75(3) 481 494
- Collin P H 1986 A business dictiviary Oxford Univ Press
  Delhi p 334

- Cramer C L and Jensen C W 1994 Agricultural economics and agri business John Wiley and Sons Inc Singapore p 79
- Cummings T G and Bigelow, J 1976 Satisfaction job involve ment and intrinsic motivation An extension of Lawler and Hall s factor analysis Tournal of Applied Pychology 61 523 525
- Dak T M Sharma M L and Jain R 1986 Social and institutional framework of female participation in agriculture Indian 7 Soc Wk 47(3) 285 291
- Dantawala 1986 Indian agricultural development since independence Oxford and IBH Publishing Co Pvt Ltd

  New Delhi p 411
- Davis H S 1951 The meaning and measurement of productivity
  In Industrial Productivity L R Tripp (Ed ) Industrial
  Relations Research Association Illinois
- Deb, P C Sharma M L and Nirbhalı S 1968 Rationality in decision making in the adoption of improved practices

  7 Res 1 125 128
- Deere C D and Leal de Leon M 1982 Women in andear agriculture International Labour Organisation Geneva
- Devi Sindhu F 1994 Differential preference of work by agricultural labourers and their employment and wage pattern in Thiruvananthapuram district M Sc (Ag)

  Thesis (Unpub) College of Agriculture Vellayani

- Dewett K K Singh G and Varma J D 1948 Elementary economic theory S Chand and Co Pvt Ltd 8th edition pp 125 127
- Dhondyal, S P 1959 Problems of Indian agriculture Friends publications Meerut
- Dipali M N 1979 A study on the knowledge and participation of rural women in agricultural operations with respect to paddy crop and their value orientation in Dharwad district M Sc Thesis (Unpub ) Univ of Agric Sci Dharwad
- Directorate of Economics and Statistics 1972 Studies in the economics of farm management in Kerala : 1962 63, 1963-64 and 1964-65 Ministry of Agriculture Government of India
- Dovrings F 1967 Productivity of labour in agricultural production Agricultural Experimental Station Bulletin 726 Urbana Univ of Illinois College of Agriculture
- Drucker, Peter 1974 Management tasks responsibilities practices Allied Publishers Pvt Ltd New Delhi p
  45 46
- Dwivedi R S 1985 Haragement of human resources Oxford and IBH Publishing Co New Delhi
- Earl OH 1968 Economics of agricultural production and resource use Prentice Hall of India Pvt Ltd New Delhi p 24

- Edwards A L 1957 Techniques of attitude scale construction Appleton century crofts Inc. New York
- Evans, Bergen and Evans, Cornalia 1957 A dictionary of contemporary American usage Random House New York p 1200
- \*Evans, W D 1953 In Employment and wages in the United States W S Woytinsky and Associates, New York The Twentieth Century Fund p 63
- Feaster J C 1968 Measurement and determinants of innovativeness among primitive agriculturists Rur S(C16 1 33 339 348
- Finley William W Sartain A Q Tate W M 1955 Human behaviour in industry Mc Graw Hill Book Co New York
- Fong M S 1982 Women s work in agriculture Background paper to the Technical Seminar on women < work and employment 9 11 April Delhi
- Forster G W and Leager M C 1950 Elements of agricultural economics Prentice Hall Inc New York
- French W 1964 The personnel management process Houghton Mifflin Co Boston
- Fromm Erich 1955 The same secrety Rinehart and Co New York
- Gangadharan K K 1993 Adoption of improved agricultural practices by pepper growers of Idukki District Unpub M Sc (Ag ) Thesis, KAU Vellayani

- Ganguli C 1975 Studies in Indian economic problems J N
  Ghose and sons Calcutta pp 105-106
- Ganguli Topodhan 1958 Industrial tension Industrial Health
  Research Unit Indian Council of Medical Research New
  Delhi
- Garg J S 1959 Approach to agricultural labour problems in India Rural India 22(6) 227 230
- Gautum N and Meenakshi 1992 Women participation in farming of Himachal Pradesh Yurukshetra 40(6) 17 19 26
- Ghosh PK Sharma SD and Raj GD (Eds.) 1988

  Encyclopaedia dictionary of management Anmol Pub

  New Delhi
- Gilmer B V H 1961 Attitude, jcb atisfaction and industrial morale McGraw Hill Book Co New York p 255
- Giri V V 1965 Labour problems in Indian industr/ Asia Pub House Bombay
- Goankar R R 1992 Significance of women labour Kuruk hetra
  40(6) 12-14
- Goode W and Hatt P K 1952 Methods in social research
  Mc Graw Hill Koyakusha Ltd Tokyo
- Goodman S 1987 The implications of computerization and microelectronics on women s employment in the South East Asia in C Ng (Ed ) Technology and Gender Women s Studies Unit Department of Extension Education Centre for Extension and Continuing Education Universiti Pertanian Malaysia Selangor pp 64 83

- Gopal K Hari and Kumar R Ravi 1979 Company satisfaction in relation to certain job attitudes and role stress variables India: Journal of Applied P<ych(l(q) 16(2) 61-67
- Government of India 1951 Report of the First Agricultural

  Labour Enquiry Committee Ministry of Labour

  Government of India New Delhi
- Government of India 1956 Report of the Second Agricultural

  Labour Enquiry Committee Ministry of Labour

  Government of India New Delhi
- Government of Kerala 1976 The Acts and Ordinarces of Kerala
  1974 The Law Department Government Secretariate
  Thiruvananthapuram
- Gowda M J C 1988 A study on the consequences of adoption of watershed management practices by small and marginal farmers of Kolar district M Sc Thesis (Unpub ) Univ of Agric Sci Bangalore
- Greenwald D 1965 The Mc Graw Hill dirtionary of modern economics A handbook of terms and orgnizations Mc Graw Hill Book Company London p 286
- Guilford J P 1971 Psychometric methods Tata Mc Graw Hill Publishing Co Ltd New Delhi
- Gulathi L 1984 Protile in female poserty Hindustan Publi shing Corporation Delhi pp 16 31

- Hackman I C and Lawler E C 1971 Employer relations to Job characteristics Journal of Applied Psychology 55(3)
  259 286
- Hanson W D 1970 Genotypic stability Theor Appl Genet 40 226 231
- Haque T and Sirohi AS 1986 Agarian reforms and istitutional changes in India Concept publishing company New Delhi pp 116-119
- Harrell, T W 1967 Industrial ps/chcleg/ Oxford and IBM Pub
  Co New Delhi pp 260-274
- Hart VB Bond MC and Cunningham, LC 1942 Farm management and marketing John Wiley and Sons New York pp 104 107
- Harvey J 1978 Modern economics The Mac Millan Press Ltd London
- Hayani Y and Ruttan VW 1970 Agricultural productivity differences among countries The American Economic Review 60(5) 895 911
- Heady E O and Jensen H R 1964 Farm management economics

  Prentice Hall of India Pvt Ltd New Delhi p 400 427
- Herzberg F Mausner B Peterson R O and Capwell D F 1957

  70b attitude\*, review of research and prinical Psychological services Pittsburgh

- Hicks H G and Gullett C R 1981 Maragement Mc Graw Hill Kogkusha Ltd Tokyo p 571
- Hinge B J and Dhongade M P 1971 Pattern of employment in a village in Poona District Rural India 34(1&2) 25
- \*Hirriyaniah Y T 1983 A study on rationality in decision making by sugarcane cultivators of Mandya district in Karnataka State Ph D Thesis (Unpub) U A S Bangalore
- Hirsch J 1947 Productivity in war and peace American

  Economic Review 37 402
- Hobbs D J Beal G M and Bohlen J M 1964 The relations of farm operator values and attitude to their economic performance Iowa State University Rur CC1 I Rep 33
- Homans, G C 1941 The we term electric researches in fatigue of workers Reinhold Pvt Co , New York pp 56-65
- Horring J 1964 Concept of productivity measurement on a national scale OECD Pocumentation in Food and Agriculture Paris p 10
- Hulin C L 1971 Individual differences and job enrichment the case against general treatments In J R Maher (Ed ) New perspectives in job enrichment New York Van Nostrand

- Hulin C L and Blood M R 1968 Job enlargement individual differences and workers responses Paychological Bulletin 69 41 55
- Ingle P O and Dharmadhikarj N 1987 Personal and socio economic status of agricultural women labour Maharashtra 7 Ext Educ 6 27 32
- Jacobs R and Solomon T 1977 Strategies for enhancing the prediction of job performance from job satisfaction

  Journal of Applied Psychology 62(4) 417 421
- Jaiswal N M and Singh D S 1985 Pattern of employment wage structure and income of women labour in rural areas of District Jaunpur Uttar Pradesh Indian 1 Agric E(n Special issue of the 45th session of the Annual Conference of the Society held from 27th to 29th Dec
- Jayaraman T K 1979 Seasonal migration of tribal labour An irrigation project in Gujarat Economic and Political Weekly 14(41) Oct 13
- Jayasankar K and Narayan K V 1983 Wages and conditions of agricultural labour a case study *Phadi Gram Jy q* 29(7) 277 280
- Jha S 1990 Agricultural labour Deep and deep publications
  New Delhi
- Jhingan, M L 1990 Micro-economic theory Konark Publishers
  Pvt Ltd New Delhi pp 266-271
- Johanssen H Robertson Andrew and Drech E F L 1968

  \*\*Management glossary Longmans Greens and Co Ltd London p 146

- Mamoria C B 1976 Agracultural problems of India Kitab Mahal Allahabad pp 368 400
- Mann G S and Singh K 1977 Income and employment of small/marginal farmers and agricultural labourers in Punjab Ecor mic Affairs 22(12) 12 14
- Mansingh Paul J 1990 Women agricultural labourers in rice farming system Unpub M Sc (Ag) Thesis TNAU Coimbatore
- Marothia D K and Sharma S K 1985 Female labour participation in rice farming system of Chattisgarh region Indian 7 Agric Econ Special issue of the 45th session of the annual conference of the society held from 27th to 29th December 1985
- Marshal Alfred 1961 Principles of Economics Macmillan and Co Ltd New York p 54
- Mathew M K 1989 Development of a managerial activity scale

  \*Psychological studies 34(2) 111 118
- Mathew Jon S B 1931 Restriction of cutput among unorganised workers Viking Press New York
- Mc Nemar G 1962 Psychological statistics John Wiley and Sons Inc New York pp 375 376
- Mead, C T 1980 The economic activities of children in a village in Bangladesh Rural household studies in Asia (Eds) Binswangu H P Robert Evenson et al Singapore University Press pp 242 243

- Johl S S and Kapur T R 1989 Fundamentals of farm busines
  management Kalyani publishers, New Delhi pp 319-320
- John P M 1976 Marx on alteration Minerva Associates
  Calcutta
- Johnson G R 1977 Analysis of genotypic similarity in terms of mean yield and stability of environmental response in a set of maize hybrids Crop Science 17 837 842
- Johnson TW and Stinson JE 1975 Role ambiguity role conflict and satisfaction Moderating effects of individual differences Journal of Applied Psychology 60 329 33
- Jose A V 1978 Agricultural labour force in Kerala A note on the dimensions of the problems Centre for Development studies Thiruvananthapuram
- Kahlon AS and Singh K 1980 Economics of farm management in India theory and practice Allied Publishers Pvt Ltd New Delhi
- Kanwar V K and Koranne K D 1989 Position paper on hill farm
  women in Central Himalayas International conference
  on appropriate agricultural technologies for tarm
  women Future research strategy and linkage with
  devel pment systems. Abstract- Indian Council of
  Agricultural Research New Delhi
- Karn H W 1961 Work and conditions of work In Industrial

  psychology Gilmer B H (Ed ) Mc Graw Hill Book Co

  New York P 255

- Karthikeyan A 1986 Training needs of agricultural labourers in the cultivation of cotton crop Unpub M Sc (Ag) Thesis TNAU Coimbatore
- \*Kaur S 1982 Comprehension and use of information a study of correspondence course for farm ladies in Punjab Ph D Thesis in Agric Ext Punjab Agric Univ Punjab
- Kaur S 1991 Plight of women agricultural labourers

  \*Vuruk<hetra 34(9) 13
- \*Kavanagh, M J and Halpern M 1970 The impact of job level and sex difference on the relationship between life and job satisfaction Acad Manage 1 12(3) 66 73
- Kelley T L 1939 The selection of upper and lower groups for the validation of test items Journal of Educational Psychology 30 17-24
- Koch, E L 1961 The effect of externally mediated rewards on intrinsic motivation Journal of personality and Cocial psychology 18 105 115
- Koontz H O Donnell Cyril and Weithrich H 1986 Essential

  of management Mc Graw Hill Book Co New York p

  564
- Korman A K 1968 Task success task popularity and self esteem as influences of task liking fournal of Applied Psych logy 52 484 490
- Kumar B 1982 Profile of agricultural labourers in Mau tahsil

  of Bunda district G B Pant Social Science Institute

  Allahabad

- Kureshi A and Dutt Meenakshi 1979 Dimensions of alienation a factor analytic study Psychologia 22 99 105
- Kuttykrishnan A C and Suchetha K 1989 Status of women in rural labour households of a Kerala village Journal of Rural Development 8(6) 661 672
- Lal D 1976 Agricultural growth real wages and the rural poor Eccrimic and political weekly 11(26) A47
  A61
- Lalita K and Sharada D 1988 Socio economic and living conditions of farm labourers Journal of Rural Development 7(3) 343-350
- Lawler E E and Hall D T 1970 Relationship of job characteristics to job involvement satisfaction and intrinsic motivation 7 App Psych 54 305 312
- Lerner D 1981 Literacy and initiative in Turkish village development In Crouch BR and Chamala S (Eds.)

  Extension education and rural development (Vol. 1)

  John Wiley and Sons Ltd. New York
- Lin CS Bins MR and Lefkovitch, LP 1986 Stability analysis where do we stand? Crop Science 26(5) 894 900
- Lukose Ani 1982 Role of labour movements on agrarian relations in Kerala Ph D Thesis (Unpub ) University of Kerala Thiruvananthapuram
- Malhotra P C 1949 Indian labour movement A survey S Chand and Co Delhi p 67

#### xviii

- Meera B 1981 Impact of farm women s training in agriculture

  M.Sc (Aq ) Thesis (Unpub ) College of Agriculture

  Vellayani
- Mehta M M 1955 Measurement of industrial productivity The World Press Ltd Calcutta pp 55 59
- Mencher J P 1980 The lessons and non lessons of Kerala of Kerala agricultural labourers and poverty

  and political weekly Special Number Oct 1781 1802
- Menon, J S 1995 Taxonomic analysis of agricultural modernity of farmers M Sc (Ag ) Thesis (Unpub ) College of Agriculture Vellayani
- Menon P K K 1972 The his/try of freedom movement in Kerala

  Vol II (1885-1935) Government of Kerala 1972

  p 57
- Mies M 1987 Indian w mer in <ub<!<terce and agricultural labour Vistar Publications New Delhi
- Milton M S and Wallace L T 1977 Agriculture, economics and resource management Prentice Hall of India Pvt Ltd New Delhi
- Miner J B 1965 Studies in management education Springer New York
- Misra V N and Lalvaiah P B 1957 Employment and earnings of agricultural labourers in Western Uttar Pradesh

  Indian 1 Agric Econ 12(2) 48 57

- Mitchell G D (ed ) 1975 A dictionary of sectology Routdlege and Kegal Paul London
- Matra N K, Gupta D D and Majumdar A K 1984 Work pattern and job satisfaction of agricultural change agents.

  Two related aspects for increasing efficiency of extension system Paper presented in the workship (recharging perspectives in extension N I R D Hyderabad
- Mohan S 1988 The meaning of managerial effectiveness A synthesis of some views Modern mgt 5(2) 49 56
- Mohanty G 1988 Textbook of industrial and organizational psychology Oxford and IBH Pub Co New Delhi pp 320 328
- Mongia J N 1976 Readings in Indian labour and ocial weltare
  Atma Ram and Sons Delhi 541
- Morecka Zofia 1964 New techniques and labour productivity

  In Labour productivity (Eds.) Dunlop J.T. and

  Diatchenko V.P. Mc Graw Hill Book Co. New York
- Moser C and Young K 1981 Women of the working poor
  In titute of Development Studies Bulletin 12(3)
  48-54
- Moulik T K and Lokhande M R 1969 A rating scale for measuring leadership behaviour In Singh K N Singh S N and Lokhande M R (Eds) Hea urements in exten ion reearch Division of Agric Ext Indian Agric Res Inst New Delhi

- Mulay S 1988 Transfer of farm technology and its impact on farm women International conference on appropriate agricultural technologies for farm women. future recearch strategy and linkage with development systems,

  Abstracts ICAR New Delhi
- \*Mungomery V E Shorter R and Byth D E 1974 Genotype and environment interactions and environmental adaptation
  I Pattern analysis application to soyabean populations Australian Tournal of Agriculture Research 25 59-72
- Munix A 1992 Agricultural productivity and reginal development Manak Publications Pvt Ltd Delhi p

  13
- Muthiah M 1981 Farm leadership for agricultural development

  A critical analysis Ph D Thesis (Unpub ) Tamil Nadu

  Agricultural University Coimbatore
- National Sample Survey Report of Employment and Unemployment 1972 73 The Cabinet Secretariat New Delhi
- Nehru S Motilal 1993 Job efficiency of panchayat level agricultural officers of Department of Agriculture in Kerala Ph D Thesis (Unpub ) College of Agriculture Vellayani
- Organ D D 1975 Effects of pressure and individual neuroticism on emotional responses to task ambiguity 7 urnal f

  Applied Psychology 60 397-400
- Orpen C 1978 Relationship between job satisfaction and job performance among western and tribal black employees

  Journal of Applied Psychology 63(2) 263 265

- Padmanabhan V B 1981 A study on the influence of labour efficiency in the adoption of improved agricultural practices by farmers and factors related with it Unpub M Sc (Ag ) Thesis College of Agriculture Vellayanı
- Pandey U K Malik H S Suhag K S and Rai L 1988

  Participation of rural women in Haryana agriculture

  Agricultural situation in India 42(11) 969 74
- Panikar P G K 1979 Employment income and food intake among agricultural labour households Eccromic and P litical weekly 14(34) 1464 1470
- Pant S C 1965 India labour problems Chaitanya Publishing House Allahabad pp 363-364 368 370
- Parmar B D 1987 Rural labour market An empirical study of farm wages in Sourashtra region Indian Jurnal f
- Pasour E C Jr 1981 A further note on the measurement of efficiency and economics of farm size Journal of Agricultural Economics 32(2)
- Patnaik U 1987 Peasant class differentiation A study in method with reference to Haryana Oxford University Press Delhi
- Pestonjee D M 1988 Second handbook of psychol gical and ocial in truments Concept Pub Co New Delhi p 274
- Pillai V R and Panikar P G K 1965 Land reclamation in Yerala Asia Publishing House pp 118

# xxii

- Plotnikov, K 1965 Factors influencing the economic development of socialist countries In Problems in economic development (Ed ) Robinson, E A G Macmillan and Company Ltd London
- Prokopenko Joseph 1987 Productivity management Oxford and IBH
  Publishing Co New Delhi p 28
- Prudensky G A 1964 Labour productivity concept factors and growth reserves In Labour productivity (Eds.)

  Dunlop J P and V P Diatchenko Mc Graw Hill Book
  Co New York
- Punjabi, J and Sadhu, A N 1988 New agricultural strategy and rural women Journal of Rural Development 7(3) 299
- Rabinowitz S Hall, D T and Goodale J G 1977 Job scope and individual differences as predictors of job involvement independent or interactive? Academy of Management Journal 20 273 281
- Radhakrishna D 1969 Determination of efficient farmers A discriminant analysis approach Indian 1 Agrl Ec n 24 (1)
  79 84
- Rajak M P and Sarkar A 1991 Agricultural productivity in tribal Chotanagpur Social Change 21(3) 56 63
- Rajan C V 1987 How new technology affects women workers Yurukshetra 35(8) 8 10
- Rajappa P 1976 Human factors in industrial productivity
  Ph D Thesis University of Kerala, Thiruvananthapuram

### xxi11

- Ramachandran VK 1990 Wage Labour and unfreedom it agriculture Clarendon Press, Oxford p 46
- Ramanathan S 1995 Farmer labourer relationship in rice production systems A case study Ph D The < 1 < (Unpub ) College of Agriculture Vellayani
- Rane A A 1983 Economics of agriculture Atlantic Publishers and Distributors New Delhi pp 168 171
- Rao A R 1976 Agricultural labour In (Ed ) Mongia J N

  Readings in Indian Labour and Social Heltare Atma Ram

  and Sons New Delhi pp 660 661
- Ravichandran V Santhamani M, Krishnakumar K N and Ravi K C 1990 Aspirations and employment pattern of women agricultural labourers Tamil Nadu Tournal of Extension Education 1(3&4) 197-201
- \*Reddy TR 1986 A study on selected personal socio psychological characteristics and organisational factors influencing the productivity of village extension officers in T&V system of Andhra Ph D Thesis (Unpub ) University of Agricultural Sciencs Bangalore
- \*Renukaradhya, B N 1983 A critical study on farmers training programme on selected command areas of Karnataka State

  Ph D Thesis (Unpub ) Uriv of Agric Sci Bangalore
- Report of the National Commission on Labour 1969 Ministry of Labour Government of India New Delhi

# xxiv

- Reynolds L G 1964 Labour economics and labour relatives
  Englewood Chiffs N J Prentice Hall Inc
  pp 453-458
- Robey D 1974 Task design work values and work response An experimental test Organisational Behavior and Human Performance 52(14) 273
- Roethlisberger F and Dickson W J 1939 Management and the worker Harvard Univ Press Cambridge
- Rogers E M and Shoemaker F E 1971 Communication of Intovation: A crosscultural approach The Free Press New York
- Rosenberg Jerry M 1978 Dictigrary of business and management John Wiley and Sons New York p 549
- Roy S 1990 Productive role of women in rice farming system in Punjab Social change 20(2) 90 94
- Ruh R A White J K and Wood R R Job involvement values personal background participation in decision making and job attitudes Academy of Haragement Journal 18 300-312
- Rural Labour Enquiry Report (1975) Government of India Ministry of Labour New Delhi
- Russell N P and Young T 1983 Frontier production functions and the measurement of technical efficiency 'Journal' (f agricultural economics 34 (2)
- Saal F E 1978 Job involvement A multivariate approach

  Journal of Applied P ychology 63(1) 53 61

- Sach deva R K 1961 Conditions of agricultural larbour in India Rural India 24(7) 257 260
- Sachdeva R K 1961a Women labour in agriculture fural India 24(1) 101 103
- Sadhu AN and Singh A 1989 Furdamental of agricultural economics Himalaya Publishing House Bombay
- Sagar R L and Ray G L 1984 Factors contributing to the farmers produtivity of crops Indian 7 Ext Educ 20(1&2) 20 28
- Saikia A 1983 Seasonal variation of female participation Yurukshetra 31(19) 15 16
- Sandhu NS and Singh R 1977 Determinants of job satisfaction among the agricultural extension officers of Punjab Indian Journal of Extension Education 13(1&2) 42 47
- Sanghvi P 1969 Surplus marpower it agriculture aid e onomic development with special reference to India Asia Publishing House Bombay p 96
- Sankaran S 1970 Indian economy Margham Publications
  Madras p 577
- Sankaran S 1986 India: economy Problems, Policies and development Margham Publications Madras
- \*Saradamoni K 1983 Declining employment for labour increasing involvement by land owning women Hamen in rice farming Grower Publishing Company Ltd England

#### xxvi

- Sawer JB 1973 Predictors of the farm involvement in general management and adoption decisions Rur Social 38(4) 413 425
- Saxon E A 1965 Special concepts of productivity

  Productivity Special issue in agricultural

  productivity 6(2&3) 226
- Schachter E N Mc Bride D and Gregory D 1951 An experimental study of cohesiveness and productivity

  Human relations 4 229 238
- Schuler, R 1973 Worker background and job satisfaction

  Industrial and Labour Relations 23 207 219
- Schuler RS 1975 Determinants of job involvement Individual vs organizational An extension of the literature Paper presented at the meeting of the Academ/ of Management New Orleans
- Scott W D Clothier R C Mathewson S D and Spriegel W R

  1941 Personnel Management 3rd ed Mc Graw Hill New
  York
- Scott W D Clothier R C and Spriegel W R 1961 Personnel

  Hanagement 6th ed Mc Graw Hill New York
- Seema B 1986 Role of farm women in the decision making process of a farming community in Trivandrum district Unpub M Sc (Ag ) Thesis College of Agriculture Vellayani
- Sen, D 1993 Role transition of women in agriculture some issues Journal of Rural Development 12(5) 497

# xxvii

- Sen Gita 1985 Women agricultural labourers regional variations in incidents and employment In Devaki Jain and Nirmala Banerjee (Eds.) Homen in poverty, t/ranry of the how chold investigating essays on Homen shork Shakti Books Vikas Publishing House New Delhi
- Sentilnathan 1991 Labour use pattern and demand for casual labour in crop production Journal of Rural Development 10(2) 187-197
- \*Sethi R M 1982 Female Labour in Agriculture A case of Punjab Department of Sociology Punjab University Chandigarh
- Shafi Mohammad 1981 Agricultural pr ductivity and regional imbalances Concept Pub Co. New Delhi
- Shah A and Rathore S 1993 Women labourers in unorganised sector in the district of Jodhpur Rajasthan 7 urral of Rural Development 12(4) 441 450
- Shakhatreh H I A 1992 The determinants of female labour force participation in Jordan Rural Devpt Abstracts
  15(3) 226
- Sharma A N 1984 Ecosomic structure of Indias agriculture
  Himalaya Publishing House Bombay p 143-167
- Sharma A N and Sharma, V K 1981 Element of farm management Prentice Hall of India Pvt Ltd New Delhi
- Sharma BR 1974 The India: 11 Justrial wirker Vikas Publishing House Delhi p 23

# xxviiı

- Sharma D K and Singh T R 1970 Participation of rural women in decision making process related to farm business

  Ind J Extr. Edr. 6(1&2) 43 48
- Sharma N P 1990 Bonded agricultural labourers and their working conditions Kurukshetra 39(2) 18 20
- Sharma O P 1972 Comparative study of scales of Likert and Guttman A technique for measuring attitude of extension personnel In Singh P R R (Ed ) Studie in Extension Education N I C D, Hyderabad
- Shepard, J 1970 Functional specialization, alienation and job satisfaction Industrial and Labour Relations Review 23 207 219
- Sheth NR 1971 The problem of labour commitment Ec n mic and Political Weekly 6(13) 27th February
- Shilaja S 1990 Role of women in mixed farming Ph D Thesis
  (Unpub ) Univ of Agric Sci Bangalore
- Shrivastava O S and Tyagi B P 1976 Principle of Economic Jai Prakash Nath and Co Meerut pp 140-147
- Siegel, A L and Ruh R A 1973 Job involvement, participation in decision making personal background and job behavior Organizational Behavior and Human Performance 9 318 327
- Siegel I H 1961 Aspects of productivity measurement Productivity NPC Tournal of India 3(1) 33

#### xxix

- Siegel JP and Bowen D 1971 Satisfaction and performance

  Causal relationships and moderating effects

  of Vecational Behavior 1 263 267
- \*Singh A K 1981 Study of some agro economic socio psychological and extension communication variables related with the level of fertilizer use of farmers Ph D Thesis (Unpub ) Bidhan Chandra Krishi Vidyalaya Kalyani West Bengal
- Singh Arun Kumar 1986 Tests, measurements and relearch methods in behavioural sciences. Tata Mc Graw Hill Publishing Company Ltd. New Delhi
- \*Singh A N 1972 A study of characteristics expectations and listening behaviour of the listeners and non listeners of farm radio programmes and its impact on acquisition of knowledge Ph D Thesis I A R I New Delhi
- Singh Harnek 1992 Role and commitment of agricultural workers Vohra Publishers Allahabad
- Singh K and Chander S 1983 Involvement of rural women in farm credit Agric Barkers 5(4) 22 25
- Singh R and Sohal T S 1976 The value orientation of farmers of the villages at various levels of farm mechanization Indian 7 Ext Educ 12(1&2) 1 4
- Singh R K and Chaudhary B D 1979 Biometrical methods in quantitative genetic analysis Kalyani Pub Ludhiana
- Singh R R and Singhal I C 1966 Lab ur problems Raton prakashan Mandir Agra pp 278 281

- Singh S 1978 Achievement motivation, decision making orientations and work values of fast and slow progressive farmers of India J coc Psychol 106 153 160
- Singh S K 1988 Productivity of indu trial workers Vohra
  Publishers Allahabad
- \*Singh S N 1967 Value orientation and adoption behaviour of Indian cultivators Ph D Thesis (Unpub ) Iowa State Univ Ames Iowa
- Singh, TR and Singh, SN 1982 A study on interplay of belief values and attitudes of farming couples on rational and adoption behaviour under different innovation situation Indian 7 Ext Educ 18(1&2) 73
- Sinha Nishi 1995 Towards the target of full employment Yojana 39(14) 21
- Sinha P and Sharma A K 1980 Happy life dimensions of satisfaction Indian Journal of ocial Work 11(4) 369 379
- Sink, D Scoot 1985 Productivity management: planning measurement, evaluation, control and improvement John Wiley and Sons New York p 513
- Sisodia J S 1985 Role of farm women in agriculture a study of

  Chambal command area of Madhya Pradesh Indian 7

  Agric Econ 40(3) 223 230
- Smith H C 1955 Psychology of industrial behaviour Mc Graw Hill Book Co Inc New York p 216

- Sokal PR and Sneath PHA 1963 Principles of numerical taxonomy WH Freeman and Co
- Srivastava J P 1982 Labour productivity: Some recommendations Oxford and IBH Pub Co New Delhi
- \*Stark, O 1981 Research on rural to urban migration in LDC the confusion frontier and why we should pause to rethink a fresh David Horowitz Institute Tel Aviv (Mineographed)
- Stone E F 1975 Job scope, job satisfaction, and the Protestant ethic A study of enlisted men in the U S

  Navy Journal of Vocational Behaviour 7 215-224
- Stone E F 1976 The moderating effect of work related values on the job scope job satisfaction and relationship Organizational Behaviour and Human Performance 15 147 167
- Stone E F and Mowday R T 1977 Higher order need strengths as moderators of the job scope job satisfaction relationship \*\*Tournal of Applied Psychology 62(4) 466 471
- Subramony, S 1979 A comparative study of successful and non successful supervisors in industry Ph D Thesis (Unpub) University of Kerala Thiruvananthapuram
- Sudharani P and Raju V T 1991 Participation of women in agricultural operations Ird J Extn Ein 27(1&2) 50 59

# **tixxx**

- \*Sumathy U B 1987 A study on achievement motivation and management orientation of small coffee growers in Chickmagalur District, Karnataka State M Sc (Ag)
  Thesis (Unpub) U A S Bangalore
- Sundharam K P M 1970 Indian economy A descriptive analysi
  Ram Chand and Co Delhi
- \*Supe S V 1969 Factors related to different degrees of rationality in decision making among farmers Ph D Thesis (Unpub ) IARI New Delhi
- Supe S V and Kolte N V 1972 Values and adoption of farm innovations Irdian 1 (c Mk 32 10 16
- Supe S V and Singh S N 1969 Measurement of rationality in farmer s decision making Rationality quotient In Singh K N Singh S N and Lokhande M R (Eds)

  Measurement in extersion research instruments developed at IARI. New Delhi
- \*Suresh K A 1983 The economics of cardamom plantations in Kerala Ph D Thesis (Unpub ) Univ of Cochin Cochin
- Sutermeister R A 1969 Perple and productivity Mc Graw Hill Book Company New York
- \*Talukdar R K 1984 Productivity of agricultural development officers in Haryana A factor analysis study Ph D Thesis (Unpub) Haryana Agricultural University Hissar
- Tandon R K and Dhondyal S P 1971 Principles and methods of farm management. Joshi publications Kanpur

#### xxxi11

- Taylor FW 1911 The principles of scientific management Harper and brothers New York pp 129 130
- Terborg J R 1977 Women in management A research review Journal of Applied Prychology 62(6) 647 664
- The Hindu 1987 Problems of agricultural workers their status and their needs The Hindu Sept 22 1987
- \*Thimmaraju G 1989 Study on achievement motivation and economic performance of coconut growers in Tunkur District M Sc (Ag ) Thesis (Unpub ), Univ of Agric Sci Bangalore
- \*Thurstone L L 1946 Comment Amer J Social 52 39 50
- Todaro M P 1971 Income expectation rural-urban migration and employment in Africa International Labour Review 387 413
- Torrington D 1974 Encyclopaedia of personnel management Gower Press Ltd Great Britain
- - Tyron R C and Bailey D E 1970 Cluster analysis Mc Graw Hill Company London
  - Verma Yoginder S 1990 Uriversity management and admiristration Deep and deep publications New Delhi p 303

#### xxxiv

- \*Veroff J 1979 Process, V J impact in men s and women s achievement motivation Psychol Wem 0 1(3) 228 293
- |Vinge M D 1987 | Homes entrepreneurs in India | Mittal Pub | Delhi
- Wroom V H 1964 Work and motivation Wiley New York
- Wanons JP 1974 Individual differences and reactions to job characteristics 7 curral of Applied P ychcloq/ 58 616 622
- Whitehead, A 1985 Effects of technological change on rural women A review of analysis and concepts In T Ahmed (Ed) Technology and Rural Momen Conceptual and empirical issues George Allen and Unwing London pp 27.66
- Walkening E A and Johnson P 1958 A case study in decision making among a farm owner sample in Wisconsin American Sector Rev 6(1&12)
- Wyllie J 1960 Farm management E & F N Spen Ltd London
- Yadav A Sangwan V Singhal S 1992 Preferences of rural women for participating in income generating activities in villages of Mahendergarh District Haryana Rural Development Abstracts 15(1) 41
- Yadav R and Azad 1987 Role of women in allied enterprises for rural development Yurukshetra November 16 18

 $<sup>^{</sup>st}$  Original not seen

# Appendices

#### APPENDIX I

## KERALA AGRICULTURAL UNIVERSITY

Dr B Babu Professor and Head Department of Agricultural Extension College of Agriculture Vellayani 695 522

Dear Sir/Madam

Mrs T Rajula Shanthy, Ph D Scholar in this Department has taken up a research study on Comparative analysis of characteristics of women labourers engaged in rice farming in the social systems of Kollam and Kanyakumari districts. One of the Objectives of the study is to find out the relationship between labour efficiency and socio personal and psychological characteristics of women agricultural labourers

For this purpose twenty nine socio personal and psychological variables have been identified based on review of literature and discussion with experts which are listed in the Appendix

In view of your expert knowledge and experience I request you to offer your valuable rating of the relevancy of these variables in the five point continuum of Most relevant to Least relevant Please put a tick mark against each of the variables to indicate your judgement or the degrees of relevancy of the variables

Further you are welcome to add additional variables if any relevant to the study Kindly rate all the variables and return the proforma to the researcher in the stamped envelope enclosed at the earliest

Yours sincerely
Sd/
B BABU

APPENDIX IT

Independent variables with their mean percentage scores

Sl No	Variables Me	an :	perce	ntage	score
1	Annual income		52	7	
2	Type of house		71	7	
3	Type of family		65	0	
4	Material possession		51	7	
5	Marital status		56	0	
6	Dependency		57	0	
*7	Mass media participation		79	7	
8	Family background		68	0	
9	Social participation		68	3	
10	Place of working		74	3	
*11	Intrinsic motivation		85	0	
*12	Cosmopolite orientation		81	3	
*13	Economic motivation		76	6	
*14	Attitude towards scientific agriculture		87	3	
15	Credit orientation		71	7	
<b>*</b> 16	Gregariousness		81	3	
*17	Age		77	3	
*18	Education		78	0	
*19	Caste		77	7	
*20	Experience in rice farming		77	0	
*21	Competition orientation		<b>8</b> 0	7	
*22	Independence		77	6	
*23	Knowledge of paddy		81	3	
*24	Values related to agriculture		80	7	
*25	Satisfaction		80	3	
*26	Innovativeness		75	3	
*27	Religiosity		78	3	
*28	Political awareness		75	3	
<b>*</b> 29	Alienation	_	82	3	

<sup>\*</sup> variables selected for the study

#### APPENDIX - III KERALA AGRICULTURAL UNIVERSITY

Dr B Babu Professor and Head Department of Agricultural Extension College of Agriculture Vellayani 695 522

Dear Sir/Madam,

Mrs T Rajula Shanthy Ph D Scholar in this Depart ment has taken up a research study on Comparative analysis of characteristics of women labourers engaged in rice farming in the social systems of Kollam and Kanyakumari districts under my guidance, the objectives being development of a scale to measure labour efficiency identifying the factors affecting labour efficiency

In view of your high academic qualification and vast experience in the field of Agricultural Extension/Management we request you to act as one of the judges

Labour efficiency is the physical and mental ability of an individual to do productive work in the right and just manner to achieve the desired result

Items presumably related to labour efficiency selected from related literature and discussion with experts are provided in the appendix

You are requested to kindly spare a few minutes of your valuable time and express your frank opinion about the items presented. Please put a tick mark against each item to indicate your judgement on the degree of relevancy of items to labour efficiency of agricultural labourers. Also offer your rating for the factors influencing labour efficiency.

Care has been taken to make the list exhaustive Still there may be scope for addition Please do that if you think it necessary

Please send the appendix duly filled up to the researcher in the self addressed stamped envelope enclosed

Thanking you in anticipation

Yours sincerely Sd/

B BABU

#### APPENDIX IV

# Items generated with mean percentage scores based on judges rating

Sl No	o Items	
	PSYCHOLOGICAL DIMENSION	
*1	When you are with a group which is assigned to do a specific task you take the initiative to get things done	82 80
2	You prefer to do your work in a new manner	75 00
3	You search new ways for overcoming difficulties in the farm	<b>75</b> 50
4	You tend to form small groups to effectively influence decisions	76 10
5	You look for support for your action and proposals	71 10
*6	You prefer to do things on your own drive	84 40
7	You feel confident to do things when others prompt you	<b>7</b> 0 50
8	You prefer to follow the leader rather than lead the group if an option is given	71 10
9	You are always punctual in your work	69 40
10	You prefer to have neatness in the work you do	63 30
11	You have interest to work in the field	76 10
*12	You are sincere in doing the allotted work	88 90
13	You voluntarily report the mistakes committed by you	79 40
14	You work with patience even in a disturbed situation	73 30

# Appendix IV contd

Sl No	Items	Mean percentag score	;e
*15	You like doing something difficult to prove that you can do it	84 30	
16	You prefer such works which provide opportunities of increasing competence	72 70	
17	You are faithful to the interests of the farm	71 10	
18	You want to maintain a high level of performance in your work	67 20	
19	You have favourable attitude towards agricultural labour	70 00	
20	You get satisfaction in doing agricultural work	70 50	
*21	You feel no obstacle can stop you from achieving your final goal	86 10	
*22	You are generally confident of your own ability	<b>85 6</b> 0	
*23	You are bothered by inferiority feelings	83 30	
*24	You usually work out things for yourself rather than get someone to show you	85 00	
*25	You do not get discouraged easily	84 40	
*26	You find yourself working about something or other	er 85 00	
*27	Life is a strain for you in much of the time	80 00	
*28	You feel that if you do not perform well you have to bear the ocnsequences in your next birth	ve 89 40	
29	You want work irrespective of its nature	56 70	
<b>*3</b> 0	You work with full dedication	87 20	
31 -	Time is valuable You feel uneasy when it swasted	is 77 70	

# Appendix IV eontd

 S1 No		Items		Mean		
			score			
32	2	You do not postpone for tomorrow what you can do today	75	50		
33	3	You believe in goal setting and its attainment	71	10		
*34	1	You feel responsibility in work	83	80		
3	5	You feel meaningless because of non sharing of profits by farmers	65	50		
		WORK DIMENSION				
36	6	If you become 15 years old and start life over again you will choose the same occupation	76	10		
3'	7	You do your work just mechanically	67	20		
3	8	You get affected by the drudgery involved in working in the farm		80		
3	9	You are able to carry instructions in your mind	68	30		
4	0	You are able to apply instructions with discretion to the varying conditions	62	<b>2</b> 0		
4	1	You are capable of making suggestions to improve the quality of work you are doing	71	10		
4	2	You are committed to work because of living in the same village		10		
*4	3	You have alternatives to avoid stress and strain	82	70		
*4	4	You are willing to do any type of work at any time	83	80		
4	5	You spare enough time for bringing up your family	73	30		
4	6	You think of doing other work when under strain	<b>7</b> 7	70		
*4	7	You have entertainment in work	80	80		
4	8	You know about the extent of work	66	<b>7</b> 0		

# Appendix IV contd

S1 No	Items pe	an	tage
*49	You get time for relaxation while working	83	80
*50	Work should come first even if you cannot get rest	85	50
*51	You try to excel in the work you set to do	91	10
*52	Whenever a work is given to you you like to begin it at once and continue it till it is done	82	20
*53	You enjoy work as much as play	80	00
*54	You succeed in your occupation even if you have been neglectful of your family	7 =	50
*55	You work like a slave at everything you undertake to get a result	88	<b>9</b> 0
*56	You have determination and driving ambition to achieve certain things in life even if these qualities make you unpopular		40
*57	You can learn a new work easily	83	80
*58	You can operate all implements used in rice farming	88	90
*59	You have the ability to perform any type of work	83	30
*60	Ability to learn from experiences makes you produce quality work	80	50
*61	High retention of work procedures makes you work with perfection	84	40
*62	You have adequate knowledge to produce quality work	k 85	00
	SITUATIONAL DIMENSION		
63	You get fair wages for the work performed and would never leave for another job	79	40
*64	Incentives given to the best workers makes you work hard	85	00

S1	No	Items	Mean percer score	ntage
# 65	5	You expect appreciation from the employer for you work	r 78	30
*66	3	Reasonable assurance that in the event of injurior disablement your dependents would be suitable provided for makes you give your best		40
*67	7	Wages that are sufficient to meet minimum physica and social needs make you work with satisfaction		00
*68	3	You can work continuously for more than six hours	85	00
*69	3	You never get tired of working in the farm	8 <b>7</b>	80
*70	)	Small working hours with tea and lunch break arrest makes you put in more work	nd 88	90
*71	1	You can work with the same efficiency throughouthe working time	at 87	20
*72	2	You are least affected by the time of working	91	10
*73	3	You have inconvenience in starting work in earl morning	ly 68	30
*74	1	More travel time between home and place of working makes you tired soon	ng 76	40
*75	5	Proper location of the farm/farm house makes you work easier	ır 80	00
*76	5	Frequent interruption in your regular work make you work less than your capacity	es 91	10
*77	7	You are least affected by the necessary amenitie (food water etc ) provided in the field	es 85	00
78	3	You prefer to work in places which are near to your residence	to 73	80
*79	9	You can work effectively even if you travel more	88	90
80	0	The wage obtained will not be sufficient after meeting the travel expenses along with other personal expenses if working place is far		<b>3</b> 0

١

- Sl No	Me Items pe	- ean ercentage ore
81	You can bestow more attention to your family if your working place is near	<b>7</b> 5 00
	SOCIAL DIMENSION	
*82	You can work with all types of fellow workers	86 60
*83	You have good relation with other labourers at work	83 00
*84	Team spirit makes you work with excellence	91 10
85	You prefer to work with people of your own caste	<b>6</b> 5 50
*86	You co operate easily with others to get a work done	88 90
*87	You feel embarassed while working with new groups	83 30
*88	Competitive spirit among labourers makes you to excel in your work	88 90
*89	You can work with any type of employer	90 00
<b>*</b> 90	Good rapport with the farmer makes you work hard	88 90
*91	You feel as if you are working on your own farm when your employer considers your suggestions	89 40
*92	You are reluctant to work when the farmer himself works in the field	83 80
*93	An otherwise efficient labour may be no good if management is not competent enough to make the best use of him	77 70
*94	You voluntarily help others in completing a work	70 50
*95	You have the ability to work without supervision	83 30
96	You need better understanding of the employer to work well	67 20
*97	You usually remain cheerful in spite of trouble	83 90
98	You always freely express your ideas	<b>76</b> 10

Sl No	Items	lean erce core	entage
*99	Criticism disturbs you very little	82	10
100	Your mood gets easily influenced by people around you	1 8 <b>3</b>	30
101	You tend to tolerate discomfort for the sake of others	74	40
102	You try to influence other people and be friendly	<b>7</b> 0	00
*103	You remain in uniform spirit most of the time	90	00
104	Your working capacity gets influenced by your family life	. 76	<b>6</b> 0
105	It makes you no difference if people agree with you or not	1 78	30
106	You feel that people are talking about you	73	00
107	You easily become angry even if a minor thing is not done systematically	5 75	50
108	You never get satisfied with whatever the employer does	e 77	20
109	You argue with your employer even for petty matter	, 77	70
110	You have difficulty in expressing negative feeling to others	∍ 71	60
111	It is human warmth and feelings for each other that makes a farm successful	r 73	80
112	You used to help the farmer by giving your opinion	r 69	40
113	You work well when you get fair treatment by the farmer	e 66	70
114	You readily obey the instructions given by the farmer	∍ 71	60
115	The farmer gives due weight to your opinion	84	40

<sup>\*</sup> Items selected

### APPENDIX - V

Item analysis Discrimination index and total score correlation of items

		-			
Sl No	Item	na	scrim: ation adex	i.	Total score r
1	When you are with a group which is assigned to do a specific task you take the initiative to get things done	2	08*	0	1374
2	You prefer to do things on your own drive	2	43 <sup>*</sup>	0	1395
3	You are sincere in doing the allotted work	1	50	0	1526
4	You like doing something difficult to prove that you can do it	1	58	0	1670
*** 5	You feel no obstacle can stop you from achieving your final goal	5	07**	0	6583 <sup>**</sup>
*** 6	You are generally confident of your own ability	9	0 <b>8**</b>	0	7438**
7	You are bothered by inferiority feelings	0	62	0	1247
8	You usually work out things for yourself rather than get someone to show you	2	07*	0	1743
9	You do not get discouraged easily	0	32	0	1221
***10	You find yourself working about something or other	11	09**	0	5783**
11	Life is a strain for you in much of the time	0	<b>3</b> 2	0	1127
***12	You feel that if you do not perform well you have to bear the consequences in your next birth	5	10**	0	1987*
***13	You work with full dedication	7	11**	0	6920 <sup>**</sup>

## Annexure V contd

51 No	Item	Discrimi Total nation score index r
***14	You feel responsibility in work	8 79** 0 4236**
15	You have alternatives to avoid stress and strain	4 09** 0 1258
***16	You are willing to do any type of work at any time	6 59** 0 4723 <sup>**</sup>
***17	You have entertainment in work	7 35** 0 3291**
***18	You get time for relaxation while working	6 91 <sup>**</sup> 0 7258 <sup>**</sup>
19	Work should come first even if you cannot get rest	1 57 0 1827
***20	You try to excel in the work you set to do	5 23** 0 3179**
21	Whenever a work is given to you you like to begin it at once and continue it till it is done	0 52 0 1071
22	You enjoy work as much as play	1 83 0 1123
***23	You work like a slave at everything you undertake to get a result	5 05** 0 4237 <sup>**</sup>
24	You have determination and driving ambition to achieve certain things in life even if these qualities make you unpopular	1 47 0 1918
***25	You can learn a new work easily	4 39** 0 5739**
26	You can operate all implements used in rice farming	2 <b>80**</b> 0 1159
27	You have the abulty to perform any type of work	0 59 0 1342
28	Ability to learn from experiences makes you to produce quality work	1 87 0 1469

S1 No	Item	Discrim	i- Total score r
29	High retention of work procedures makes you to work with perfection	1 62	0 1291
***30	You have adequate knowledge to produce quality work	5 07 <sup>**</sup>	0 6619 <sup>**</sup>
***31	Incentives given to the best workers make you work hard	3 84**	0 8304 <sup>**</sup>
***32	Reasonable assurance that in the event of injury or disablement your dependents would be suitably provided for makes you give your best	6 89 <sup>**</sup>	0 7214**
33	Wages that are sufficient to meet minimum physical and social needs make you work with satisfaction	1 74	0 1901
34	You can work continuously for more than six hours	1 23	0 1237
35	You never get tired of working in the farm	2 14*	0 1753
***36	Small working hours with tea and lunch break and rest makes you put in more work	8 18**	0 7238**
***37	You can work with the same efficiency throughout the working time	10 06**	0 7321**
***38	You are least affected by the time of working	8 96 <sup>**</sup>	0 3247**
***39	Proper location of the farm/farm house makes your work easier	5 81 <sup>**</sup>	0 4281**
***40	Frequent interruption in your regular work makes you work less than your capacity	10 65*	0 5623**
***41	You are least affected by the necessary amenities (food water etc provided in the field	11 09**	0 2891**

## Appendix V contd

S1 No	Item	Discrimi- nation index	Total score r
***42	You can work effectively even if you travel more	5 <b>38**</b> 0	2940 <sup>*</sup>
***43	You can work with all types of fellow workers	<b>4</b> 21** 0	6281 <sup>**</sup>
***44	You have good relation with other labourers at work	10 74** 0	7238**
*** <b>4</b> 5	Team spirit makes you work with excellence	9 03** 0	2219 <sup>*</sup>
46	You co operate easily with others to get a work done	3 44 <sup>**</sup> 0	1211
47	You feel embarassed while working with new groups	1 43 0	1728
***48	Competitive spirit among labourers makes you to excel in your work	10 88** 0	6502**
***49	You can work with any type of employer	7 92** C	6243**
***50	Good rapport with the farmer makes you work hard	<b>8</b> 53** 0	7213**
***51	You feel as if you are working on your own farm when your employer considers your suggestions	3 88 <sup>**</sup> (	4237**
***52	You are reluctant to work when the farmer himself works in the field	5 31** 0	2321*
53	You have the ability to work without supervision	1 80 0	1357
***54	You usually remain cheerful in spite of trouble	5 54** (	2691**
55	Criticism disturbs you very little	1 27 0	1359
56	Your mood gets easily influenced by people around you	1 47	2138*

# Appendix V contd

S1 No	Item	Discrimi nation index	Total score 'r
		3-	-
***57	You remain in uniform spirit most of the time	5 08** O	2962 <sup>* *</sup>
58	The farmer gives due weight to your opinion	2 49* 0	1379

<sup>\*\*\*</sup> Items selected

\*\* Significant at 0 01 level

\* Significant at 0 05 level

APPENDIX - VI

# Factors influencing labour efficiency with their mean percentage scores

S1 No	Factors	Mean -	percentage score
*1	Availability of alternative work		80 0
*2	Adaptability to different tasks		85 0
*3	Increasing standard of living		91 7
*4	Supervision by employer		91 7
5	Size of the family		71 6
*6	Training of labourers		90 0
7	Size of farm business		71 6
8	Leisure time activities		65 0
*9	Period of employment		83 3
10	Family responsibility		76 6
11	Labour union practices		68 3
12	Migratory character		66 6
*13	Introduction of new machinery and progressive technology		88 3
*14	Physical condition of labourer		93 3
*15	Nature of tools and implements used		87 1
*16 -	Wages and incentives provided	_	83 4

<sup>\*</sup> Factors selected

#### APPENDIX - VII

Employment and wage pattern for the fortnight (from to )

Sl No			
Name and address of respondent			
Sl Name of No operation	Place	No of days worked	Wages earned per day

# APPENDIX VIII

# D matrix of 32 items of labour efficiency scale

1	1484																
1	2396	1	1428														
1	1156	1	3605	1	3405												
1	2993	1	4628	i	4312	1	1421										
1	2963	1	4298	1	4441	1	2277	1	1447								
1	2901	í	3364	1	3847	1	3016	1	2773	1	2976						
i	3337	í	3175	1	3908	1	3476	1	3275	1	3577	1	٦256				
1	3684	1	3081	1	3677	1	3780	1	3496	1	4160	1		1	2982		
i	3465	1	3406	1	3506	1	3658	1	4180	1	4004	1	4619		3925	1	7588
1	2816	1	3137	1	3272	1	3527	1	4557	1	4350	1	3812		4522	1	
i	3576	1	3282	1	3615	1	3701	1	3735	1	4131	1		1	4143	1	4405
i	3016	1	4271	1	3973	1	3166	1	2752	1	3000	1	3349	1		1	_
1	3067	i	3556	1	4241	1	3070	1	2843	1	3257	1	3052	1	4456	1	3549
1	2953	1	3425	1	4080	1	3072	1	3003	1	3162	1	4276	1		1	3986
1	2953	1	2744	1	3458	1	2022	1	2567	1	3220	1		1	362B	1	4235
1	3748	1	3627	1	4463	1	3726	1	4032	1	4252	1	3696	1	3445	1	4546
1	4518	1	3804	1	4488	1	3725	1	4074	1	3112	1		1	3811	1	3539
1	3919	1	4043	1	₹785	1	4004	1	3833	1	3845	1	4210	1		1	3490
1	2503	1	7799	1	7676	1	3085	1	3377	1	2962	1	3763	1		1	
1	7307	1	3652	1	3962	1	3039	1	3146	i	3234	1		1		1	4743
1	3512	1	3607	1	3522	i	3599	í	3350	1	3169	1	3831	1	2785	1	4083
1	3952	1	3662	1	4053	1	4303	1	3892	1	3860	1	3536	1	3372	1	3680
1	3475	1	3878	1	3598	1	3925	1	4167	1	3909	1		1	3279	1	3006
1	3793	1	3850	i	4419	1	2948	1	3797	1	2666	1	3331	1	3944	i	3892
1	4526	1	4180	1	4481	1	3488	1	3463	1	3745	1	4118	1	4652	1	3767
1	4130	1	4214	1	4304	1	3527	1	3315	1	3780	1	3971	1	3393	1	440
1	3370	1	3745	1	4146	1	3074	1	3459	1	3434	1	3433	1	3935	1	3722
1	4317	1	4074	1	5012	1	4363	1	4582	1	٦655	1	3971	1	3736	1	3459
1	1910	1	2769	1	3511	1	1827	1	3232	1	2905	1	2904	1	2701	1	3851
1	1697	1	2953	1	3821	1	1811	1	2619	1	2636	1	2497	1	2432	i	3087
1	2206	1	3886	1	4101	1	2121	1	2259	i	3093	1	2654	1	3533	1	<b>3431</b>

```
1.2437
1.3197
        1.2723
1.4675
       1.3355
                 1.2130
1.4375
        1.4896
                 1.3692
                         1.2384
1.3789
        1.4376
                 1.3522
                         1.3553
                                  1.2709
1.3637
        1.3929
                 1.3931
                         1.3589
                                  1.3093
                                           1.1529
1.3455
        1.3957
                 1.3618
                         1.3694
                                  1.4288
                                           1.3499 1.2043
1.3921
        1.4207
                 1.3435
                         1.3866
                                  1.3898
                                           1.3707 1.3149 1.1840
1.3767
        1.2585
                 1.3846
                         1.3466
                                  1.4008
                                           1.4089 1.3436 1.3692 1.2424
1.3172
        1.2652
                         1.2559
                                           1.3550 1.3397 1.4392 1.3952 1.3188
                 1.3235
                                  1.3321
1.3777
        1.3816
                 1.4343
                         1.3667
                                  1.3784
                                           1.3646 1.3334 1.3605 1.3845 1.4429
1.4032
                                           1.3540 1.3868 1.3660 1.3782 1.4400
        1.4297
                 1.3642
                         1.3337
                                  1.3658
                                           1.3542 1.3563 1.2968 1:3363 1.4503
1.3011
        1.4444
                1.3414
                         1.3298
                                  1.4527
1.4375
                                           1.4014 1.3024 1.3483 1.3775 1.4145
        1.3564
                 1.3816
                         1.4414
                                  1.4288
                                           1.3959 1.2852 1.3268 1.3274 1.3377
1.3677
        1.3393
                         1.3662
                                  1.3720
                1.3828
1.3749
                                           1.3766 1.3920 1.3146 1.3238 1.3784
        1.3627
                 1.3675
                         1.3797
                                  1.3734
1.3136
                         1.3333
                                           1.2897 1.3297 1.2525 1.3010 1.4020
        1.3964
                 1.3543
                                  1.3845
1.3292
                                           1.3600 1.2851 1.2365 1.3498 1.3792
        1.3611
                 1.3107
                         1.3651
                                  1.3323
1.3601
        1.4094
                1.4101
                         1.4583
                                  1.4445
                                           1.4297 1.4289 1.3156 1.3311 1.4203
1.3905
        1.4462
                1.3437
                         1.3436
                                  1.3427
                                           1.3006 1.3350 1.3956 1.4135 1.3790
1.3483
        1.3637
               1.3444
                         1.3015
                                 1.3005
                                         1.3290 1.2303 1.2726 1.2793 1.3189
1.3693
               1.3940
        1.3229
                        1.3233 1.3586
                                         1.2966 1.2593 1.3152 1.2990 1.3460
1.2356
1.3119
        1.1641
1.4173
        1.3859
                1.2578
1.4297
        1.4253
                 1.3034
                         1.2620
1.3535
        1.4435
                 1.4856
                         1.3911
                                  1.2942
1.3810
        1.4200
                1.3913
                         1.3926
                                  1.4034
                                          1.2435
1.3011
                         1.3849
        1.3813
                 1.3367
                                  1.3897
                                           1.4294 1.2758
1.2961
        1.2887
                 1.3552
                         1.3879
                                  1.4014
                                           1.3989 1.3753 1.1012
1.4028
        1.3659
                 1.3868
                         1.3915
                                  1.3966
                                           1.3793 1.4066 1.3246 1.1702
1.3309
        1.3615
                 1.3546
                         1.3513
                                  1.3814
                                           1.3343 1.4062 1.4081 1.3778 1.3842
1.3226
        1.3658
                 1.3509
                         1.2538
                                  1.3374
                                           1.3227 1.4222 1.3484 1.2958
                                                                         1.3870 1.0548
1.3168
        1.3380
                1.3564
                         1.3314
                                  1.3670
                                          1.3252 1.3718 1.3250 1.3123 1.3577 1.1805 0.9508
```

#### APPINDIX IX

		_
٨	Gener	1

- 1 Name of the respondent
- 2 Name of the village
- 3 Name of the block and District
- B Specific

1 Age Years

2 Education Illiterate/Can read and

write

3 Caste

4 Experience in rice farming Yes/No

5 Mass media participation

A 1 Do your family own radio/TV Yes/No 2 Do you listen to radio/TV Yes/No 3 Do your family subscribe

newspaper Yes/No
Do you read newspaper Yes/No

Regularly Occasionally Never

- B 1 Listen/Watch women s programme
  - 2 Listen/Watch agrl programme
  - 3 Read news relating to farm women
  - 4 Read news relating to agriculture

SA A UD DA SDA

#### 6 Intrinsic motivation

- a) Doing my work well increase my feeling of self esteem (think favourably of himself)
- b) When I do work well it gives me a felling of accomplishment
- c) I feel a great sense of personal satisfaction when I do my work well
- d) When I perform my work well it contributes to my personal growth and development

#### 7 Competition orientation

- a) The key points of success should not be divulged to other woman agrl labourers
- b) It is of no use to keep information on what other WAL are doing
- c) Crop competitions should be organised
- d) Through better working one gets recognition from the farmer
- e) It is not good for a women agrl labourer to become too ambitious in life

Agree / Disagree

#### 8 Independence

- a) If an agrl labourer wants a thing to be done she must do it herself
- b) Independence in decision making is the most important quality of a successful agrl labourer
- c) A financially successful women agrilabourer is one who stands on her own
- d) Women agrl labourer should teach her children to be able to make their deci sion independently
- e) A women agrl labourer is at her best when she is free self reliant and avoids all outside help
- f) Now a days women agrl labourers can no longer afford to be independent

#### 9 Knowledge of paddy

- a) Name of a high yielding variety
- b) Seed rate recommended/acre
- c) How to raise nursery
- d) Spacing recommended while transplanting
- e) Manurial recommendation/acre

#### Appendix IX contd

f) Fertilizer recommendation/acre

Basal N P K
Top dressing N P K

- g) Common pest of paddy
- h) Common disease of paddy
- Insecticide recommended for controlling pests of paddy
- j) Fungicide recommended
- k) Irrigation frequency and depth
  - of water in the fields
- Weeding frequency and time of weeding
- m) Time of harvest

#### 10 Cosmopolite orientation

Agree/Undecided/Disagree

- a) A women agrl labourer can learn everything she needs only through experience in her own village
- b) All the things that a women agrl labourer needs to know for her own benefit are not necessarily found in her own village
- c) All the needs of a women agrl labourer can be entirely met with in her own village
- d) In the present days of increased transport and communication facilities women agrl labourer should know more about the things happening outside the village

#### 11 Economic motivation

SA A UD DA SDA

- a) A women agrl labourer should work towards larger economic profits
- b) The most successful agrl labourer is the one who makes the maximum profit
- c) A women agrl labourer must earn her living but the important thing in life cannot be defined in economic terms

1

- d) It is difficult for the women agrl labourer s children to make good start unless she provides them with economic assistance
- e) In addition to the job as an agrl labourer I like to take up some other enterprise to earn more money
- f) I would work hard without rest in order to earn maximum money to run my family
- g) All I want from my job is to make just a reasonable living for the family

#### 12 Values related to agriculture

Agree/Disagree

- a) God s blessings is the most important condition necessary for a good crop
- b) An agil labourer should not be sentimental in selling away old cattle
- c) It is below the dignity of a person of good social standing to engage in activities such as raising poultry even though they can be profitable
- d) It is below the status of a woman belonging to a respectful family to work as a labourer in another man s farm
- e) Only those persons whose occupation by tradition is the keeping of animals would succeed in dairy
- f) It is below the dignity of an educated young woman to do field work
- g) One should try to start important agrl work during auspicious periods
- h) It is due to displeasure of God on human beings that it does not rain regularly in some occasions

1

 a) To what extent does your prestige and status satisfy you

entertainments

your financial

b) To what extent are

c) How much satisfied are you with your housing facilities

present for your satisfaction

- d) To what extent are you satisfied in fulfilling your aspirations to achieve better and higher
- e) How much are you satisfied in terms of assistance from state or any agency of state

is

- condition
- g) How satisfied are you with your workh) To what extent are you satisfied with
- the educational facilities available to you and your family
- 14 Gregariousness

f) How satisfactory

Most Freq Less Rare freq freq

- a) I stay at home during the social affairs in my village
- b) I enjoy social gathering first to be with people
- c) I like working with many people around me
- d) It is very difficult to adopt scientific cultivation by an ordinary farmer
  - e) It will be possible to solve all our food problem if all the farmers adopt scientific cultivation

#### Appendix IX contd

#### 16 Innovativeness

Yes Undecided No

- a) Do you want to learn a new way of farming
- the Agrl Extn workers gives talk on cultivation aspects would you attend

Yes Undecided No

- the Govt would help you to establish a farm elsewhere would you move
- d) Do you want a change in your life
- e) Do you want your children to be agrl labourers
- f) It is better to enjoy today and tomorrow take care of itself
- g) One should try to farm the way his parents did
- h) A man s future is in the hands of God

#### 17 Religiosity

18

Yes No

- a) You believe in fate
- b) You believe in hell heaven
- c) Work does not create any hindrance religious affairs
- d) You work only due to the fear of God
- e) You give donation to religious places
  f) You start work only after praying
- g) You pray to God everyday
- h) You go to religious places

# Political awareness

Correct / Incorrect

ĺ

- a) Who is the Member of Legislative Assembly of your area
- b) Who is the Member of Parliament your area

#### Appendix IX contd

- c) Who is the Chief Minister of India
- d) Who is the Prime Minister of india
- e) Who is the President of India

#### 19 Alienation

Agree / Disagree

- a) I feel I am not happy as others are
- b) I feel it is safer not to confide in anyone
- c) I fell disgusted to see others success as I know I could be far more successful had I been treated fairly
- d) I feel one can be more contented by withdrawing from situations that are full of risks and uncertainties
- e) I feel I am good for nothing
- f) I feel love and affection doesn t matter as much in life as working relationships
- g) I feel there are no well-defined objectives to guide me
- h) I feel dissatisfied even with my best performance
- I feel one is free to adopt her own way of life
- j) I think I am the best judge of my actions
- k) I like to do things all on my own
- I feel it is not difficult for me to take a decision in the face of moral conflict

PART P

- 20 Items to measure labour efficiency
  - 1 Determination in work situation SA A UD DA SDA
  - 1 You work with full dedication
  - 2 You feel responsibility in work
  - 3 You are willing to do any type of work at any time
  - 4 You feel no obstacle can stop you from achieving your final goal
  - 5 You usually remain cheerful in spite of trouble
  - 6 You remain in uniform spirit most of the time
  - 7 You feel that if you do not perform well you have to bear the consequences in your next birth
    - 8 You are reluctant to work when the employer himself works in the field
      - Small working hours with tea and lunch break and rest makes you put in more work
        - 2 Inter-personal relationship
  - 10 You can work with any type of employer farmer
  - 11 Good rapport with the employer farme makes you work hard
  - 12 You feel as if you are working on your own farm when your employer considers your suggestions
  - 13 You can work with the same efficiency throughout the working time
  - 14 You are least affected by the time of working

#### Appendix IX contd

- 3 Confidence
- 15 You are generally confident of your own ability
- 16 You find yourself working about something or other
  - 4 Adjustability
- 17 Frequent interruption in your regular work makes you work less than your capacity
- 18 You are least affected by the amenities (food water etc ) provided in the field
- 19 You cannot work effectively if you travel more
  - 5 Competency
- 20 You can learn a new work easily
- 21 You have adequate knowledge to produce quality work
  - 6 Team spirit
- 22 Competitive spirit among labourers makes you excel in your work
- 23 Team spirit makes you work with excellence
  - 7 Commitment
- 24 You try to excel in the work you set to do
- 25 You work like a slave at everything
  - 8 Work environment
- 26 You have entertainment in work
- 27 You get time for relaxation while working

ł

#### Appendix IX contd

- 9 Socio economic
- 28 You have good relation with other labourers at work
- 29 You can work with all types of fellow workers
- 30 Reasonable assurance that in the event of injury or disablement your dependents would be suitably provided for makes you give your best
- 31 Incentives given to the best workers makes you work hard
  - 10 Situational
- 32 Proper location of the farm/farm house makes your work easier
- 2 State whether the following factors influencing labour efficiency

Yes / No

- a) availability of alternative work
- b) adaptability to different tasks
- c) increasing standard of living
- d) supervision by employer
- e) training of labourers
- f) period of employment
- g) introduction of new machinery and progressive technology
- h) physical condition of labourer
- i) nature of tools and implements used
- j) wages and incentives provided

# Abstract

# COMPARATIVE ANALYSIS OF CHARACTERISTICS OF WOMEN LABOURERS ENGAGED IN RICE FARMING IN THE SOCIAL SYSTEMS OF KOLLAM AND KANYAKUMARI DISTRICTS

BY

T RAJULA SHANTHY, M Sc (Ag)

ABSTRACT OF THE THESIS

Submitted in partial fulfilment of the requirement
for the degree

DOCTOR OF PHILOSOPHY

Faculty of Agriculture

Kerala Agricultural University

DEPARTMENT OF AGRICULTURAL EXTENSION

COLLEGE OF AGRICULTURE

VELLAYANI, THIRUVANANTHAPURAM

1996

#### ABSTRACT

The study aimed at analysing the labour efficiency of women agricultural labourers. The study was conducted in Kollam district of Kerala and Kanyakumari district of Tamil Nadu. A total of 300 women agricultural labourers were selected, 150 from each district using random sampling.

The labour efficiency was measured with the help of a scale consisting of 32 items developed for the study. The data on the labour efficiency of women agricultural labourers and on the nineteen socio-personal and psychological characteristics of the women agricultural labourers were collected using a structured interview schedule.

The dimensions of labour efficiency identified empirically were 'determination in work situation inter personal relationship' 'confidence', 'adjustability', team spirit 'commitment work environment, 'competency 'socio economic and situational

In general the women agricultural labourers of both the districts were low in labour efficiency

The dimension wise analysis of labour efficiency showed that majority of them belonged to high group under the dimensions 'adjustability' and competency' whereas majority had low efficiency with respect to the other dimensions

The factors influencing labour efficiency was in the order of period of employment supervision by employer wages and incentives provided availability of alternative work training of labourers nature of tools and implements used introduction of new machinery and progressive technology, increasing standard of living adaptability to different tasks and physical condition of labourers

The variables namely caste intrinsic motivation independence cosmopolite orientation economic motivation values related to agriculture, satisfaction, gregariousness attitude towards scientific agriculture, innovativeness and alienation were found to be significantly contributing to labour efficiency

Total number  $\mathbf{of}$ days  $\mathbf{of}$ employment ofwomen agricultural labourers in Kollam district was 207 (82 as agricultural and 125 as non-agricultural labour) in Kanyakumari district it was 182 (78 as agricultural and 89 non agricultural labour)

The peak season of employment was January - March in both the districts There was relatively slack in employment during July-August and November December in Kollam district and during August-September and December in kanyakumari district

The average annual income from agricultural and non agricultural labour was Rs 3610 00 and Rs 5447 50 in Kollam district, whereas it was Rs 2695 00 and Rs 3327 50 in Kanyakumari district respectively