
EFFECT OF IRRIGATION FREQUENCIES AND MULCHES ON THE YIELD OF

SUMMER CHOLAM (Sorghum vulgare Pers.)

Ву

T. ABRAHAM JACOB, B. Sc. (Ag.)



DISSERTATION SUBMITTED IN PART FULFILMENT FOR THE AWARD OF THE DEGREE OF MASTER OF SCIENCE IN AGRICULTURE (AGRONOMY) OF THE UNIVERSITY OF MADRAS

FACULTY OF AGRONOMY,
REGIONAL POST-GRADUATE TRAINING CENTRE,
AGRICULTURAL COLLEGE AND RESEARCH INSTITUTE,
COIMBATORE.,

CONTENTS

CHAPTER		PAGE
x	INTRODUCTION	3
II	REVIEW OF LITERATURE	5
III	HATERIALS AND METHODS	26
IV	EXPERIMENTAL RESULTS	33
٧	DISCUSSION AND CONCLUSIONS	44
VI	SUMMARY	60
	ACKNOWLEDJENENTS	
	REPERENCES	
•	APPRINDICES	•
	ILLUSTRATIONS	

LIST OF ILLUSTRATIONS

PLATE:	**	Effect of treatments on the yield of grein
	11	Effect of treatments on the yield of straw
	III	Comparison between the values of the produce
	IV	Comparison of cost of treatments over common cultivation expenses
	V	Economics of treatments
	VT	Effect of treatments on weed growth

In India, water is sold to the cultivator on an acre basis, and there had been not much stress on how efficiently he uses the irrigation water. In consequence, adequate return on the huge capital outlay are not being secured now, and irrigation systems are at present working at a loss in almost all States. Lift irrigation methods also leave much to be desired. The second Finance Commission has drawn attention to the deterioration which had occured in the net receipt from irrigation projects and had suggested inter alia, economy in the use of irrigation supplies.

Efficient irrigation practices, in addition to the saving in cost of water utilized, serve to irrigate extra land, resulting in increased production and extra income from, land which otherwise would have remained unproductive.

One basic question therefore arises, which needs clarification, as to what extent the soil moisture supply can be reduced without causing decline in yield?

Availability of water over a wide range of soil moisture content, and more especially its equal availability over that range is a matter of some dispute. According to one school of thought, water is either available or not evailable to plants, and it is equally available over the entire range from field capacity down to the wilting point, where it becomes unavailable to plant growth.

In contrast, it was shown by many others that growth of plants was slowed down by decreasing soil moisture, and it ceased before the soil moisture content fell to the wilting percentage. Growth of many plants were reported to be increased with increasing soil moisture elect to saturation.

Cholem (Sorghum vulgare FERS.) is reputed for its herdiness and high water use efficiency, and an investigation with that crop, on the problem of water availability and the limit to which irrigation frequencies could be reduced, without hempering its productive capacity, was thought to be worth while.

Besides that, another question also arose, as to the possibility of avoiding or limiting the loss of moisture from the soil, now considered 'unavoidable'.

Losses by evaporation from the soil is considerably higher in semi-arid regions than in humid areas and committute the single largest loss of water from the field.

Ways and means of cutting down this weste, had been the object of many investigations in the past. Many have tried creating a soil mulch and spreading foreign materials over the soil surface, with varying degrees of success. The economic aspect of the problem i.e., the possibility of growing crops in more eres with the same irrigation water is of vital importance.

Nork on this subject in Madras State and elsewhere is extremely limited. In an earlier study on the water requirement of cholam Co.18 in Madras State (Dhanapalan Mosi, Daniel and Mariakulandai, 1958) three levels of irrigations were found to be on a par and the possibility of raising Co.18 cholam under the lowest level of moisture, without any loss of yield was shown. On other crops like, cotton, vegetablesetc., the effect of straw and polythene mulches in covering moisture was demonstrated. The efficacy of soil mulch on moisture conservation was also evident from many previous works.

An investigation into the combined effect of these two factors, was however lacking.

Hence, with the above objects in view, this experiment was conducted to find out the relative effect of three frequencies of irrigation (three moisture regimes) and four types of mulches, on the yield and other attributes of Co. 18 cholam.

CHAPTER II

REVIEW OF LITTERATURE

1. MISTURE AND PLANT GROWTH

is needed in much larger quantities than any other (Russel, 1961). Scarcity, over abundance and excessive movement of water, may, and do result directly in injury to plant life and in umbalancing soil conditions conducive to plant growth. Its importance in crop production had received attention from the early days of scientific thought in agriculture, and Johnson (1877), discussing the reasons for tillage, a very widely adopted agrenomic practice, had suggested modification of water storage in the soil, as its main objective.

Dumenil (1950) found moisture, as the most important factor limiting corn yields and placed even nitrogen only second to it. Nolson (1956) considered all farm practices like, fertilization, adjustment of plant population and tilling of the soil as an essential arrangement for making the best use of existing moisture. The beneficial effect of enough water on growth and crop yield was recognized by many workers Gallstead, 1937; Cole and Mathews, 1940; Painter and Leamer Ross, 1952; Fernandez and Laird, 1957; Sasso 1957; and Baver, 1960).

Opinion, however, is divided on the response of plants to varying moisture regimes (Lety and Peters, 1957;

Baver, 1960; Robins and Domingo, 1962). The nutrient content of plants were also found to vary according to the moisture regime (Mederski and Wilson, 1960).

Increasing food production is the need of the hour and water and its use is the one factor that can influence the same most. The land is plentiful and water scarce, and according to Widston (1912) and Russel (1961) the most efficient way of using the water was to apply small amounts of water over large area, rather than large amounts on small area.

in fact, workers on this problem have pointed out excessive water use, (Howard and Howard, 1909) and showed possibilities of limiting irrigations to the minimum (Khan and Desai, 1941; Mitra and Sabnis, 1945; Khan and Mathuram, 1947). With the irrigation potential that is being developed at a huge cost in this country, planning for better cropping systems and practices to reap maximum advantage of available moisture in irrigation project areas was emphasized by Shankaranarayan and Mahta, (1961).

Among the different crops, efficiency of millets in general and choles in particular, to with-stand drought conditions and yet to give appreciable yield was observed by many (Griggs and Chantz, 1914; Glover and Lampkin, 1957; and Satnaswamy, 1960).

Different moisture regimes affect plant growth and crop yields differently. Different external factors too.

in their turn effect the moisture regime in the soil.

Methods by which the moisture regime can suitably be
altered or controlled are now well known. Mulches are
considered to be potential means by which some control on
moisture and related factors could be influenced. Some
aspects of all these phenomena are reviewed in the following pages.

Plents grow equally well under different moisture regimes:

Veinmeyer and Hendrickson (1929, 1931, 1934, 1937 and 1942) have concluded that water is equally available to the plant over the entire range from field capacity down to the near wilting point. Adams (1942) and Donesn and Mc Gillivary (1943) seem to hold the same view. Kelly, Hunter and Hobbs (1945) found no difference on plant growth under varying degrees of soil moisture stress, and in fact, found that plants grow so well under severe moisture stress to which they were subjected.

Wheat yields in the loasy soils of Berlin, were no different in years when varying degrees of drought prevailed (Baumann, 1951). He could repeat the findings with pot culture experiments. Wheat yields under different levels of irrigation were found to be the same (Rao et. al. 1956; Gauthem, 1961). The same trend was observed in Quayule and sweet potato (Eunter and Kelly, 1946; Jones, 1961; and Veihmeyer and Hendrickson, 1961). Shallow and deep irrigation had no significant offect on plant growth and yield (Sinha, 1959).

Nutrients other than Phosphorous did not show great variations with moisture stress (Sourget and Carson, 1962). The retarding effect of temporary moisture stress, on growth rate was partially compensated by a rapid growth rate following release of moisture stress in corn (Kemper et. ml. 1961).

Plent growth best at medium moisture regimes:

Another school of thought holds the view, that plant grows best at medium levels of soil moisture conditions. With cotton and gram, Khudari (1962) found, soil moisture between field capacity and 75%, the most condusive for best plant growth and 50% moisture of field capacity was the lowest on which plants could be grown economically.

Growth and yield of maire was best when irrigation was resorted to, when available soil moisture was depleted by 20%, then that by 60% of the field capacity (Vazquez, 1961).

Vittum, Peck and Carruth (1959), obtained more number of marketable cobs per plant, more cob weight, more unhusked maize and increased net yield of cut maize with medium moisture levels. Turnov (1961) also obtained better maize yields with medium moisture. Medium levels of irrigation was found to give the most economic returns too (Vittum, Peck and Carruth, 1959).

Growth of plents are proportional to moisture levels:

Yet enother school of thought believes that ultimate growth of plents depend on the quantity of water supplied

end is approximately proportional to the moisture levels in the soil. A number of studies (Lewis, 1935; Magness, 1935: Furr and Taylor, 1939; Wadleigh and Ayers, 1945; Wadleigh, Gauch and Magisted, 1946; Davis, 1849) had shown that water was not equally available over the entire range down to the wilting point. The dry weight of plent tops and roots developing in the soil was found to increase linearly with increasing soil moisture (Mederski and Wilson, 1950). Wheat growth and yield was proportional to the soisture supply in the soil (Brown end Shrader, 1959; Singh, 1960; Jackovska. 1961). The same trend was observed in maize by Alaggia (1957). Gard (1959) and Gard ot. al. (1961). Growth of guayule shrubs were shown to be proportional to the moisture regime maintained by irrigation (Wedleigh, 1946; Wadleigh, Gauch and Magisted. 1946 and Tingey 1952). Growth of many a crop plant like maize. cotton, barley etc., were shown as roughly inversly proportional to the suction of water in the soil, decreasing continuously as the suction rises from about 1 atmosphere i.e., just drier than the field capacity (Davis, 1840; Adams, Velhmeyer and Brown, 1848; Reynes, 1948; Kheeb, 1957; Anthony and Ogborn, 1950; Bourget and Carson, 1962; Khudari, 1962).

James et. al. (1958) found, plant height, dry matter, N. P. M. Mg. and Ca content of corn higher at higher levels of moisture. Increased growth and grain yield in cholem was reported with increasing soil moisture levels by Brown and Shrader (1959) and Musick and Grimes (1961).

Effect of high moisture contents in the soil

Maintenance of a very high level of moisture in the soil is not considered good. A study of water saturated soil (flooded and with 100% moisture of its water holding capacity) on barley plants showed that in the early phase of plant growth, it effects an acute change in the course of physiological processes i.e., lowering of the absorptive function of roots in regards to water and nutrients, and an increase in the exidative processes, which suppress the plant growth and development and thereby lowers the yield (Savickaja, 1959). He however observed that such condition during the critical periods of plant did not produce such determinel effect on the yield and only slightly lowered the yield by stimulating certain growth processes.

Soil moisture near field capacity was not the best for cotton and gram (Khudari, 1962). He found that frequent irrigations provided little oxygen to the roots, thus reducing the rate of absorption of nutrients. Increased uptake of fertilizer Phosphorous was reported in oats at moisture levels nearing field capacity (Simpson, 1960).

Rffect of too little soisture in the soil:

Growth rate and total leaf area decreased with very dry conditions in the soil. This phenomenon was reported in wheat (Konovolov, 1959; Scerbakov, 1959; Jackowiska, 1961; Robins and Domingo, 1962), in corn (Robins and Domingo, 1963; Denmend and Shaw, 1960) and in barley (Orchard, 1961).

Severe yield reduction in gusyule was reported by Hunter and Kelly (1946). With moisture at near permenent wilting point very little growth of cotton and gram was noticed by Khudari (1962).

Numer et. al. (1960) reported reduction in wheat yield under soil moisture stress; but increased protein content of the grain resulted.

Decrease in soil moisture content to near permanent wilting point resulted in decrease in respiration intensity especially in young leaves, and remoistening increased it only temporarily (Carlier, 1961). Reduced cob size and wedness fertilization from non-receptive silks resulted from depletion of moisture to the wilting point, during tasseling stage in corn (Robins and Domingo, 1953).

Asana and Saini (1958) observed inhibited stem growth, hastening of the yellowing of leaves and stem, and reduced grain numbers but increased grain size in wheat as a result of intermittent simulated drought during the post dehiscence stage. The same condition at the time of grain filling was found to increase at first the rate of ripening by increasing the translocation of nitrogen substances to the grain (Konovolov, 1959). At milk ripe stage, however, moisture deficiency caused ultimate lowering of grain yield due to lessened intensity of photosynthesis, and greater expenditure of organic substances through respiration.

ability in recovering the appearent pattern of stomatel behaviour after sowere drought lesting for a fortnight or more, and their recovery followed fairly closely behind the restoration of turgidity to the leaves (Glover, 1959). Extraction of greater portions of water from lower depths was reported as the moisture stress increased (Gerd, 1959).

Grain vield in Felation to Soil moisture:

Cole and Mathews (1940) associated high mile yields, with large quantities of water in the soil at the time of planting. Higher wheat yields with high levels of moisture during plant growth was reported by Sesso (1958) in Italy, Brown and Shrader (1959) in Kansas and by Singh (1960) in India.

Increased maize yields were obtained when irrigation to meet the soil moisture losses were practiced (Alaggia, 1959; Gard, 1968; Gard, 1961; Trumov, 1961). Reduction in grain yield in wheat was reported by Robins and Domingo (1952) due to severe soil moisture stress. Similar trends in other crops were also reported (Kreeb, 1957 and Bourget and Garson 1969).

Bendelow (1858) found that irrigation increased grain yield and malting qualities of barley. But it lowered the nitrogen content of the grain. Yield reduction in wheat was found to be true even when the depoltion of soil moisture

was only for short periods (Jackowsks, 1961). Similar conditions, during tasseling, for one to two days reduced corn yield by 22% and for six to eight days by 50% (Robins and Domingo, 1953).

In cholam too, grain yield was higher when unlimited moisture conditions was provided, compared to limited irrigation regimes, and the yield was about four times higher than that obtained from non-irrigated plots (Musick and Grimes, 1961).

Straw vield in relation to moisture:

The direct effect of drought according to Russel (1961) was fundamentally on the amount of leaf the crop was able to carry. Moderate drought on an established careal crop caused an appreciable loss of leaf, and therefore straw, without any loss of grain. Widston (1912) found that when irrigation was provided to a crop grown under soderately dry conditions, increasing the amount of irrigation water would correspondingly increase the amount of leaf, and hence straw yield, much more than that of the grain.

Straw yield in wheat was found to affect linearly with increasing or decreasing moisture, when the plants were subjected to such changes in the reproductive stage (Sasso, 1958; Jackowska, 1961). Similar trend was also reported in maise (Trunov, 1961). Leaf area was greater under higher levels of moisture than lower levels (Mann, 1957; Jaros 1959).

Dry matter production in reletion to moisture regime:

Dry matter accumulation according to Mann (1859) was influenced more by moisture than by nutrients. Linear increase in dry weight with increasing moisture was reported in maine (Mederski and Wilson, 1960). Orchard (1961) reported reduced dry matter production and leaf area in barley under soil moisture stress, and reported modification of the above effect when water was provided later.

Root growth in relation to soil moisture regime:

According to Russel (1961) the soil affected plant primarily through its effect on the root system and the rate of root growth in turn depend on the temperature, water and air supply in the soil and on the amount of carbohydrates the aerial parts of plant translocated to the root system; and on the competition they suffered from other roots. With the exception of equatic plants and a few epiphytes, plants absorb practically all their water through roots and the effectiveness of roots as absorbing surface depends on the extent of the root system and on the efficiency of individual The importance of root system for proper maintenance roots. of water balance in the plant and as a characteristic of drought hardy varieties was observed by Ivanov (1923), Khanna and Reheia (1947) and Misra (1956). Extensive root system was shown to absorb water from greater volume of soil (Talanov. 1926).

Low levels of moisture was found to increase the root depth in plants (Weaver and Himmal, 1930; Bennet and Doss, 1960) and the root weights (Mubbard, 1938 and Bennet and Doss, 1960). Increase in the number of roots per plant and more root hairs under such conditions was observed by Hubbard, (1938) and Kmock et. al. (1957). As the soil moisture stress increased, maine roots extracted more water from lower depths (Gard, 1959).

Holch (1931) and Duncam (1941) found root growth in tree seedlings, inversly proportional to the available soil moisture content. Cannon (1911), Weaver (1920) and Weaver and Crest (1922) found that the depth of penetration of root system depended on the depth to which the soil was wetted. But Shentz (1927) and Breazale and Crider (1934) were of the opinion that roots of at least certain species would penetrate into soil below permenent wilting point. However, Hendrickson and Veihmeyer (1931), Reed (1939), Kaufman (1948) and Muller (1946) considered such a possibility most unlikely under field conditions.

High soil temperature may limit root growth as also low temperature. Arndt (1945) found the optimum soil temperature for root elongation between 33 and 36°C.

Competition with crop plants and weeds were found to reduce root growth considerably (Weaver and Kramer, 1932; Polychenko, 1937; Yocum, 1937; Coile, 1940).

Miller and Coffman (1919) reported that cholam had twice as many secondary roots as maize and the roots more fibrous, resulting in the better ability of the former to with stand severe moisture stress.

2. MULCHES AND MULCHING

Buckman and Brady (1961) designated mulches, as any material used at the surface of soil primarily to prevent the loss of water by evaporation, or to keep down weeds. They varied from the top soil itself stirred and used as soil or dust mulch to several other foreign materials like organic residues. More recently a host of ertificial materials have come into use on a wide scale.

Literature on the various kinds of mulching materials that have been tried over the years reveal the differing opinions as to whether or not they are beneficial for plant growth. Numerous types of mulches have been tried from rocks and stones, to slowly decomposing materials like saw dust, chips and shavings of wood, alfalfa and bean straw, hay, and manure (Lamb and Chapman, 1943). However, as reviewed by Jacks et al. (1955) the majority of the writers conclude that mulches are useful in moisture conservation and tend to increase yields. Baver (1960) was of the opinion that artificial mulches greately retarded evaporation, protected the soil from direct rays of the sun and wind currents, consequently the soil was kept cool and the vapour pressure

of the air within the mulch was more nearly the same as that within the soil eir.

Polythene mulches are presently being used in increasing amounts by market gardeners, and pineapple growers
(Emmert, 1956; Clarkson and Frazier, 1957; Carolus and Downes,
1958; Anon, 1959).

Hanks and Woodruff (1958) found the primary effect of mulches as increasing the length of vapour path, and the energy absorbed by the mulch had little influence on the water loss. Soil covering conserved moisture, kept soil temperature higher than that of bare soil and decreased frost penetration (Eimern, J. Van, 1961).

In centrast to the findings of the workers mentioned above many do not corroborate the beneficial effect of mulching. Cahoon, Stolzy and Morton (1961) with mulches of light and heavy wood shavings and black polythene, found water depletion the same, or when varied, of no significance. It was shown that moisture differences may exist in the top 0 to 6 inches of soil under the treatment, but when the entire root zone was considered the mulches did not conserve moisture, in amounts large enough to enable the grower to change his irrigation schedule. They also showed that the downward movement of water was not in any way different in the mulched plots then that in the unsulched.

Effect of mulches on soil temperature and plent growth:

Apart from affecting the soil moisture, mulches are found to influence the soil temperature. The offects of soil temperature on plant growth are manifold. With increased soil temperature emergence was hastened and earlyness promoted in maize (Willis et. al., 1957). They found growth rate linear over 60 to 80°F. Burrows and Larson (1962) reported that growth rate of maize progressively retarded with decreasing soil temperature. Willis (1957) found 75°F at a soil depth of four inches to be the best soil temperature for maize growth in central lows.

Increased uptake of Phosphorous with increasing soil temperature was reported by Simpson (1969). Dormaer and Ketcheson (1960) found increased 'NP' uptake by maize, and Nielson <u>et. al.</u> (1960) found increased 'NPR' uptake at higher soil temperature ranges. Bever (1960) reported high rate of organic matter decomposition and mineralization of organic nitrogen with increasing soil temperatures.

Brouwer (1959) obtained better growth of pees in Hoagland's solution at 11, 15 and 1900 compared to that at 700. Dry matter production also followed the same trend. High soil temperature accelerated plant development and hastened maturity, besides increasing grain yield in cholam (Adams, 1962). Lower maize yields under some mulches was attributed to the low soil temperature under them (Anon, 1960; Burrows, 1960).

Effect of mulches on weed control and plant growth:

Weed competition has remained always as an important factor limiting crop yields, and yet due to lack of proper understanding, high cost of labour or other inherent difficulties, weed control has never achieved perfection.

Russel (1961) opined that permitting weeds to compete with crop plants was the greatest hazard to higher yields.

Aspinall (1960) was of the opinion that root competition reduced growth more than did shoot competition, although the influence of the latter increased with time.

As the density of weeds increased, decrease in the yields of grain, cobs, stalks, and strew, dismeter of maize stalk, ear weight, light intensity beneath the crop, and soil temperature were reported by Knake and Sliefe (1952). They made the general observation that, the total dry matter yield of crop and weed, and the yield of weed free crop were not much different.

Li (1960) and Nieto (1960) obtained increased yields of cotton in weeded plots. The same trend was observed in cotton by Chaugule and Khare (1961), in bajra (Pennisetum typholdes) by Khan and Mathur (1961), in wheat by Khan (1968) and Sinzer (1961), and in legumes by Smartt (1961) and Staniforth (1962).

From the very early times mulching as a cultural practice was intended to eliminate weeds from cultivated

fields. Robinson (1957) from Jamaica reported complete control of weeds in coffee plantation by adopting mulching.

Mathur (1960) reported effective control of nut grass (Cyperus rotundus LINN) by trash mulching in sugarcane fields.

Comparing different plastic films Spice (1959) did not observe any weed control under transparent film, as it allowed passage of sum light. Admas et. al. (1958) obtained perfect weed control with black polythene film. Similar results were obtained in cotton in Coimbatore using black polythene film (Anon, 1961).

Mulching material include both the top layer of soil itself suitably disturbed to form a blanket on the surface, and any foreign materials, not already on the land. Foreign materials like saw dust, wood shavings, corn stalk, straw, trash etc., all of organic origin, and artificial materials like paint sprays, asphalt, tin foil, paper and polythene are used in mulching. Besides soil mulch, the most commonly available materials in each class, viz., trash and black polythene were used in this experiment. Previous work on the above three types of mulches are reviewed hereunder.

Soil mulch or the dust mulch:

and increasing plant growth and crop yields is a matter of discord from the time it was propounded first. The classical experiments by King (1907) was the first scientific approach

to the problem of evaporation of water from soils, and conservation of moisture under soil mulch.

blasse (1969) found that with repeated shallow cultivation during spring and summar months, the soil moisture content in the soil was affected favourably. Dotsenko (1960), was of the opinion that in the presence of a dry surface layer, the rate of evaporation would decrease with increasing thickness of the dry layer. A fine tilth containing predominently, soil crumbs of 2.5 m.m. diameter was more efficient in slowing down water loss from bare soil then coarse clods on the surface or no tillage (Holmes, Greacen and Gurn, 1960).

Moisture conservation was best under clean cattivation or dust mulch, then under grass sward, cover crop, saw dust, ryp straw, peat, 400 guage polythene or leaf mulch and it gave the highest yields in cereals and fruit crops tried (Johansson, 1959; Soczek, 1959; Randhawa et. al. 1960; Rubin et. al. 1961). Loosening the top layer of moist soil decreased evaporation for a short period; but the decrease in evaporation was not persistent over a long period (Abramqua and Bolshakov, 1960). They however, found that the practices increased absorption of autumn precipitation by the soil.

The beneficial effect of dust mulch in conserving soil moisture was not observed by many workers. Veihmeyer (1927), Baver (1960) and others have shown that evaporation losses are confined mistively to shallow depths, and most of the water is lost through evaporation, before the moisture content is lowered sufficiently to create a dust mulch on the surface.

Whatever may be the merits of dust mulch in conserving soil moisture, many workers have obtained beneficial results with the practice, as reflected in crop growth and yield. Birch (1960) found that drying increased the amount of organic matter that went into solution on moistening, and recommended it as a good practice to dry out the soil prior to irrigations.

Tresh mulch:

Benefits like conservation of moisture, prevention of erosion, increased humus, increased thickness of serable layer, elimination of weed competition, and economy in its use were attributed to trash mulching (De Silva, 1957). The marked effect of a sandy soil, taking entirely a different character and becoming granulated, after trash blanketing over some years, have been recorded (Anon, 1958).

Appreciable moisture conservation under trash cover was reported by Escer (1884); Johansson (1959); Miggirews (1959); Baver (1960); Larson, Burrows and Willis (1960); Mathur (1960); Onehev (1960); Randhawa (1960); Eimern, J.Van (1961) and Lehne (1961). Increased yields with trash mulching was reported in maize (Collings, 1961), in sugarcane (Blundell, 1964; Bose, 1954; Mathur, 1960), in cotton (Gupta and Sharma, 1969), in grape point tebacco (Onchev, 1960) and in root crops (Lehne, 1961).

Lugo-lopiz et. al. (1952); Leake (1954); Bollen and Lu (1957); Peterson and Englebert (1957) and Larson, Burrows and

Willis (1960) reported no benefit or decrease in crop yields, especially in poor soils and in the absence of any additional nitrogen, while Willis (1957) and Burrows and Larson (1962) reported definite reduction in crop yields and prolonged growth periods, due to the application of trash mulch.

Many have observed the benefit of trash cover in supressing weed growth (Landrau and Samuels, 1952; De Silva, 1957; Mathur, 1960). Peterson and Englebert (1957) reported better erosion control while Karnetz (1959) and Russel (1961) reported the insulating effect of the trash layer in preventing exchange of heat.

Poor meration, due to high moisture and low soil temperature, both caused by the mulch, limited release of available nitrogen from soil organic matter (Parker, Larson and Bartholomew, 1958). Reduced yields due to the above defects and lower soil temperature was reported by Wollney (1883); Ap Griffith (1861); King (1963); Anon (1960); Oncheve (1960) and Burrows and Larson (1962).

Polythene anulch:

Of late, polythene films are being used in increasing quantities for mulching purposes especially in row crops and orchards, and Vicek (1961) claimed conservation of moisture, promotion of collulose decomposition and nitrification, increased Co2 production, hastening of maturity and increased yields as some of its beneficial effects.

Polythene mulch was found to result in the least deplation of soil moisture (Shaw 1959; Randhawa, Singh and Dudani, 1960; Shadbolt, Mccoy and Whiting, 1962). Some workers, however, have questioned the benefit of polythene mulch in conserving soil moisture. They were of the opinion that the warmer surface evaporated more moisture, and depending on the temperature-moisture relationships, actually, losses in moisture was more under a polythene mulch (Lemon, 1956; Cahcon, Stolzy and Morton, 1961).

A more profound influence of polythene mulch was on the temperature of the soil (Waggoner, 1958; Honma et al. 1959; Clarkson, 1960; Vicek, 1961 and Shadbolt, McCoy and Whiting, 1962). Maximum daily temperatures were somewhat higher and minimum temperature lower under black polythene (Honma et al. 1959; Voth and Bringhurst 1959; Clarkson 1960; Waggoner 1960, Shadbolt, McCoy and Whiting 1968). Plastic covers were found unsafe for plant growth where temperature is usually too high (Army and Hudspeth, 1960).

Clarkson (1960) and Shedbolt, McCoy and Whiting (1962) observed that black polythene mulch reduced the movement and leaching of nitrate and thereby increased the utilization of it by the crop. Over feeding with nitrogen was found harmful as conservation of nitrogen under polythene mulch was considerable (Clarkson, 1960).

The literature reviewed in the preceding pages show the response of crops to varying soil moisture regimes. Though both extremes of soil moisture were found generally harmful, the variation in between the extremes were sufficient to affect crop yields differently and some crops were capable of adapting to restricted moisture conditions better. Mulches were found to influence the moisture regime, soil temperature and weed growth and thereby the yield and other attributes of crop plants.

work in India on the effect of different moisture regimes and different types of mulches on crop growth and yield and more especially on a popular irrigated millet like cholem was sparse. Studies on the combined effect of the above two factors are virtually lacking.

And it is just the setate of offeirs - so relatively little accomplished, so much still to do, and the need so very great - that makes this field of work, necessary and attractive.

CHAPTER III

MATERIALS AND METINGS

The experiment was laid out in Field No.77, Central Farm, Agricultural College, Coimbators, in the summer season of 1962. The soil is of the black loamy type representing the typical garden land soils of the Coimbators tract. The detailed analysis of the soils are furnished in the appendix.

Variety:

cholem was selected. It is a cross between Agnikodel and Co.9, a pure line selection from Kesarivellai. The grain is of good quality and the straw is juicy and an excellent fooder much relished by cattle. This variety is a heavy yielder with duration of about 95 days. The seeds were obtained from the Millet Breeding Station, Coimbatore and the germination was found to be 94%.

Menuring:

acid, in addition to a basal dressing of five tens of farm yard manure per sere, being the dose recommended in the Fertilizer Workshop (1950) held at Coimbatore. The farm yard manure and P205 in the form of super phosphate were incorporated by ploughing in, at the time of the last ploughing. Mitrogen was applied as ammonium sulphate and was broadcasted and raked in just before sowing.

Sowings

Sowing was done on 13th March 1962, by dibbling the seeds in lines, 18 inches apart. The seedlings were thinned later, to keep a spacing of six inches in the line.

The crop was dusted with BHC 10% to control earhead bug attack as soon as the pest was noticed. The harvesting of the grain was done on 28th and 29th June and that of straw on the 4th and 5th July, 1962.

Experimental details:

(a) Lay out:-

Design Split plot

Number of treatments Twolve

Number of replications Six 4

Size of plots (gross) $21'-2'' \times 21'(1.02 cents)$

Size of plots (nett) 18'-2" x 18'(0.75 cents)

Specing 18" x 6"

Since the investigation was to compare irrigation frequencies (major treatments) and different types of mulches as they affect the moisture regime (minor treatments), the split plot design was thought to be the most suitable.

The plant population was maintained constant, in all the plots, by proper thinning out and gap filling.

Irrigation frequencies:

As the local practice for cholen is to irrigate the crop once in 7 to 10 days, one treatment was to irrigate the

erop once in 7 days so as to maintain a high moisture regime, and another treatment, slightly above the local practice i.e., irrigation once in 14 days was given, with an object to find out, whether irrigation frequencies can be slightly extended, on their own or with the sid of some mulches. To find out the ability of mulches in conserving moisture, and to assess whether irrigation can be reduced substantially by its application, a third treatment, which a very wide frequency i.e., irrigation once in 21 days was also included to form the three major treatments.

Mulching tried:

Hosing with hand hos to loosen the soil and to form a dust mulch as they dry on, was done two days after irrigation. Chopped sugarcane trash at 3 tons/acre was applied evenly in between the cholem rows to form the trash mulch. Black polythene film (100 guage) 14.5 inches wide, obtained from Messrs Union Carbide Company (Pte) Ltd., was spread in the cholem rows and weighed down to the soil by pressing soil at both ends. No intercultivation but hand weeding formed the centrol.

The treatments were denoted by the following symbols:

Irrigation frequencies:-

- In Irrigation once every seven days
- In Irrigation once every fourteen days
- In Irrigation once every twentyone days

Mulches:-

M1 - No cultivation but hand weeding (control)

Mo - Soil or dust sulch

Ma - Trash mulch

Ma - Polythene mulch

Method of application:

All the plots irrespective of the treatments, received the same irrigation water till the 24th day after sowing, when first weeding, thinning and gap filling was done. The mulches were applied three days after.

Thereafter the plots received controlled irrigation as per schedule, except during periods of heavy rainfell, so as to get 3 acre inches of water at a time. The quantity of irrigation water was determined by placing a right angled 'V' notch calibrated as per the formula of Roe (1950) at the head of irrigation channel. Care was taken to wet the entire distributory channels before water was let into the plots.

Soil physical characters studied:

- (1) Soil moisture: Soil moisture determinations were made by the gravimetric method by taking soil samples from the O-9" depth two days after each irrigation and one day prior to the next irrigation.
- (2) Soil temperature: Soil temperatures were recorded at 8 A.M. and 2 P.M. During a short period soil temperature

were recorded at 6, 8 and 10 A.M., 12 Noon and 2, 4 and 6 P.M. to study the variations in the soil temperature. The measurements were confined to the top 3 inches layer only.

- (3) Soil nitrogen: Soil enelysis for nitrogen and other major nutrients were done at the beginning and at the close of the experiment to assess the nitrogen variations in the soil.
- (4) Weed growth: As mulches influence weed growth an assessment of weed growth in the different treatments was considered necessary. Fresh weight of weeds removed at each weeding was taken for this purpose.

Plant characterisation studied:

Many workers have reported relationship of some plant characteristics to yield of crops. Hence the following observations were made:

- (1) Height of plants: Positive correlation between plant height and crop yields were reported by Kottur and Chaven (1927; 1928) and Venkataraman and Subramanyan (1933) in cholam. To study the aforesaid relationship, two measurements, one on the 60th day after sowing and another on the 90th day were taken. The height of the plants were taken from the first node at the base to the beight of the youngest leaf or to the tip of the panicle, as the case may be.
- (2) Number of leaves and leaf area: The essentiality of leaves and the influence of leaf area at the time of grain

filling in wheat was observed by Mosolov and Panova (1953) and Watson and French (1961). The number of leaves per plant were counted on the 60th and 90th day. Also the length of leaves and the maximum width were taken out and the leaf area was calculated according to the formula suggested by Stickler et al. (1961).

- (3) Langth of serhead:- Harper et al. (1931) and Venketaramen and Subramanyam (1933) found a positive correlation between the length of earhead and yield in cholam. Hence, this character was included in the study. The length of earheads were measured from the base of the lowest branching of the rachis from the peduncle to the tip of the penicle as a whole.
- (4) Breadth of earhead: The maximum breadth of the earhead was measured by placing it in between two wooden blocks and by adjusting them, so that they touched the periphery of the earhead, and the inside measurement of the blocks were recorded on a meter scale. This data was collected since Patel and Patel (1927, 1928) and Ayyenger at al. (1925) found a positive correlation between this characteristic and yield in cholem.
- (6) Diameter of the peduncles- Venksteremen and Subramanyan (1933) and Ayyangar ot al. (1935) found, diameter of the peduncle in cholen related to grain yield. In the present study the thickness or diameter of the peduncle at

a standard distance of 5 cms., below the base of the panicles was measured with a vernier caliper.

(6) Root studies:- The effect of root system on plant growth is well known. The root system was carefully extracted and their number and dry weight were recorded for the studies.

Mield characteristics like grain yield, straw yield and dry matter production were observed. For all studies 15 plants were selected at rendom, and were tagged at the beginning of the experiment.

CHAPTER IV

EXPERIMENTAL RESULTS

The various observations made during the course of this experiment, and the yield of grain and straw were statistically enelysed. Analysis of variance (vide appendix) indicated that differences between different frequencies of irrigations were not statistically significant in regard to certain characters like plant height, length of earhead, grain and straw yield etc., at the two higher moisture regimes, while the lower moisture regime was inferior in many respects. In most cases different types of mulches gave highly significant differences except in the case of root characteristics and leaf measurements.

The results are furnished below:

1. Height of plants:-

A. Influence of moisture regime: The mean plant height recorded at 20 days after sowing is furnished in Table I.

Table I							
Testunts		Nean height of plants (in cms)		C.D. (Pa0.05)	100 MP		
11	(irrigation	174.34					
18	once in 7 days) (irrigation once in 14 days)	176.37	0.84	2.43			
î ₉	(irrigation once in 21 days)	154.50					

Conclusions: Ig. In. Ig.

Plent height in fortnightly end weekly irrigation treatments were on a par, and significantly superior to that under irrigation once in 21 days.

B. Influence of mulching: The different types of mulches had no influence on plant height. The mean measurements are given in appendix XIV.

2. Number of leaves per plant:-

A. Influence of moisture regime: The mean number of leaves recorded are furnished in appendix XV. There was no difference between the treatments.

B. Influence of mulches: There was no significant difference between no mulch and mulch trantments. The data is furnished in appendixXVI.

3. Total leaf area per plant:

A. Influence of moisture regime: Different moisture regime due to frequencies of irrigationshad no effect on the total leaf area per plant. The measurements are given in appendix XVII.

B. Influence of mulching: The different types of mulches did not exhibit any influence on the leaf area per plant. Appendix XVIII furnishes the mean leaf area per plant.

4. Number of roots per planti-

A. Influence of moisture regime: The mean number of roots per plant observed under different moist regimes

are furnished in appendix XIX. There was no significant differences between the different moisture regimes.

B. Influence of mulching: The differences between the treatments were not significant. The measurement on different mulches are given in appendix XX.

5. Weight of roots per plant:-

A. Influence of moisture regime: Among the moisture regimes the differences of one over the other, on the weight of roots per plant, were not significant (vide appendix XXI).

B. Influence of mulching: There were no significant differences between the different types of mulches (vide appendix XXII).

6. Length of earnead: -

A. Influence of moisture regime: The mean length of earheads recorded under the various moisture legimes due to irrigation frequencies are given in Table II.

Table II			
Treatments	Hean height of earhead (in cms)	8.8.	C.D. (P:0.05)
	n danh rain, dalat ngan injan ngair naur dann sam sami yang man sain, dank dilay ranh dalay naur jahih salah salah salah	· · · · · · · · · · · · · · · · · · ·	· · · · · · · · · · · · · · · · · · ·
11	10.84		
12	10.25	0.11	0.31
13	9.85		
	·		in the same and last one and age gain to the wife last day.

Conclusions: I, I2, I3

The higher two moisture regimes have registered

Significantly longer earheads than the lowest moisture regime. Between irrigations once in seven days and 14 days the difference was not pronounced.

B. Influence of mulching: The length of earheeds as affected by the different types of mulches are furnished in table III.

Table	III
1 10 13 1 10	2 3 3
心心 化水子医动物 外界	MATE THE COLUMN

Prestments	Mean length of earhead (in one)		C.D. (Ps0.05)
N ₁	9,80	mak mengan pengan bang bang-mangan akan mengan pengan bang-	
Na	10.33	0.09	0.26
Ks	10,20		***
	10.26		

Conclusions: No. No. No. No.

Application of mulches have significantly increased the length of earneads, but among the mulches, there were no difference.

7. Brendth of earhead:-

A. Influence of moisture regime: There were no significant difference between the treatments (vide appendix XXIII).

D. Influence of mulching: Table IV gives the mean breadth of earhead, as affected by the different mulch treatments.

Table IV

Tre	stments	Hean breadth of earhead (in cms)		C.D. (P=0.05)
M ₁	医乳球 医多种 医多种 医多种 医多种 医多种 医多种	4.05		v. 1
H2		4.33	0.063	0.180
Мз		4.08	V. V.	
N ₄		4.23		

Conclusions: No. 14. No. No.

While soil mulch was significantly superior to trash and no mulch, polythene mulch was on a par with it. Polythene, trash and no mulch treatments showed no differences.

C. Interaction: The interaction between irrigation treatments and mulches on the mean breadth of earliesds are shown below:

Table V

Sub plot		erheeds (111 cms)		Main blot	
		· · · · · · · · · · · · · · · · · · ·	11	12	13
1			4,26	4.14	3.77
42			4.39	4.44	4.18
Ma	·	a a	3.89	4. 0 5	4.28
N 4			4.24	4.37	4.10
	8. B.	0.110	C. D.	0.314	

Conclusions:

(1)	Mulches	Moisture regime
	H ₁	<u>11. 12</u> . 13
	K ₂	<u>12, 11, 13</u>
		I_3 , I_2 , I_1
٠.		12, 11, 13
(5)	Hoisture regimes	Mulches
1	11	16 Mg Mg Mg
	I2	M2, M4, M1, M3
,		13, No. M4, N1

frequencies were on a pary and with no mulch the higher two moisture regimes were significantly superior to the lowest moisture regime though between them there was no difference. With trash mulchy however, the interaction differedy and the lowest moisture regime was superior than the highest, though the medium regime was on a par with both.

At the highest and lowest moisture regime, trash mulch and no mulch respectively, were significantly inferior to others, which were on a par. With fortnightly irrigations, however, soil and polythene mulch were significantly superior to trash, while no mulch was on par with all others.

8. Disagter of Feduncles-

A. Influence of moisture regime: The difference were not significant. Moisture regime had no influence on the diameter of peduncle (vide appendix XXIV).

B. Influence of mulching: In table VI below the mean diameter of peduncle observed under different mulch treatments are given.

	Table VI	and the same and the same and the same and	
Treatment	Heen disseter of Feduncie (in cas)	5.8.	C.D. (P=0.05)
***	0.883		
	0.945	0.011	0.031
Y 3	0.925	** *****	******
	0,927		

Conclusions: No. Ma. Ma. Ma. Ma.

Application of mulches had significantly increased the diameter of poduncle, but emong the mulches there were no difference.

3. Grain Vield:-

A. Influence of moisture regime: Table VII indicates the mean yield of grain per plot registered by the various irrigation treatments.

A STATE OF THE SECOND STAT	Table VII	,	
Trestments	Meen grein yield per plot (in gms)	S.E.	C.D. (P:0.05)
	61.42 61.00 64.67	1.41	4.44

Conclusions: I1. I2. I3

The closer two irrigation frequencies of seven days and 14 days were on a par, and have recorded significantly increased yields over the wider irrigation frequency viz., irrigation once in 21 days.

B. Influence of mulching: The mean grain yield recorded with the various types of mulches are furnished in table VIII.

Table VIII			
Treatments	Mean grain yield per plot (in gas)	G.B.	C.D. (F:0.05)
И1	68.22	1.40	3.99
H ₂	66.22		
43	57.11		
Ma	60.56		
	Nga 1950 tanà na min man man kao ang pangan man kao man kao min min nyaé 200 taon taon man mini Taon kao Tao T	****	s and and and the and and and and and and and and and

Conclusions: No. M4. M3. M1

All the mulches have registered significantly increased yield over no mulch. Among the mulches, soil mulch was significantly superior, to the other two and polythene mulch significantly superior to trash.

10. Strew violds:-

A. Influence of moisture regime: The strew yield per plot obtained with the different moisture regimes are furnished in the table below: (Table IX)

Table IX

Treatments	Heen straw yield per plot (in kgs)		C.D. (P:0.06)
11	37.65		
IS	3 9. 1 5	1.49	4.25
13	33.36	***	n die eer het die

Conclusions: 12, 11, 13

×5

The two closer frequencies of irrigation were on a par and significantly superior to the wider frequency of irrigation.

B. Influence of mulching: Table X indicates the mean straw yield recorded with the various types of mulches.

Table X			
Treatment	Hean straw yield per plot (in kgs)	S.B.	C.D. (P ±0. 05)
沙茶涂油等中有效等类质的等等等等	净香菜等等等等等等等等等等等等等等	And Andreas and the same and the	
N ₁	33.17		
¹⁴ 2	41.71	1.17	3.34
Ma	34.89	-2. ◆ sh €	560-a
H ₄	37.13		_ *
· · · · · · · · · · · · · · · · · · · 	※教育衛衛衛衛衛衛衛衛衛衛衛衛衛衛衛衛衛衛衛衛衛衛衛衛衛衛衛衛衛衛衛衛衛衛衛衛	and the second s	塞賽車車車車車車車車車

Conclusions: No. 14. 19. 11

while soil mulch and polythene mulch were significantly superior to no mulch, trash mulch is on a par with no mulch.

Again polythene and trash mulch are on a par while soil mulch is superior to all other treatments.

11. Weed infestation and influence of mulching: -

Table XI furnishes the weight of fresh weeds registered under the different mulches tried.

Treatments	Mean weight of fres weeds per plot (in kgs)	h S.B.	C.D. (P*0.05)
**************************************	18, 15		1966 (1966 (1966 (1966 (1966 (1966 (1966)))
H ₂ ·	7.54	0.33	0.93
Ha	10.43	· .	
M	12.35		

Conclusions: M1. M4. M3. M8

Differences between mulches; in the matter of weed growth under them were pronounced and significant. Soil mulch was the most efficient followed by trash and polythene mulches.

12. Reonomics:

The yield of grain and straw per sore with different treatment combinations were worked out and their value estimated at 0.36 nP and 0.05 nP respectively per kilogram.

Table XII furnishes the details.

Profit or loss over control (per sere)

Treatments		Value of produce	Reting	Differ- ; ence over control	Cost of treatment over control (Control b.71.63nP)	Profit or loss over control
		ls. DP	ik hin inde alle alle sale sale	b.nP	B. 12P	B. IP
11 -	N ₁	305.31	100	**	Made Allife	· ***
	H ₂	375.05	123	46 9.74	+21.25	448.49
	Хз	911.19	102	+ 5.91	•13.66	- 7.79
	Me	353,71	116	149.39	+498.97	-4 50,58
1 ₂ -	M	323.25	106	+17.99	-21.04	438.98
	H ₂	374.75	123	•69.43	• 0.20	•69.23
	Мэ	330 . 97	108	*25. 66	- 7.39	*33.04
	Ha	347.13	114	+41.82	484.82	-443,40
13		247.99	81	-57.20	-31.57	-25.76
	H ₂	354.66	116	+49.34	-10.32	+59.66
	Мэ	288.78	95	-16.59	-17.91	• 1.32
	***	295.86	97	• 9.45	+467.41	+457. 96

It is clear from the foregoing table that the treatment combination I2M2 (irrigation once every 14 days and dust mulching) has given the maximum profit per acre.

CHAPTER V

DISCUSSION AND CONCLUSIONS

The present investigation was taken up to study as to what extent the soil moisture supply can be reduced without causing decline in yield and the possibility of limiting the loss of moisture through evaporation using different types of mulches. A popular, high fertility, high yielding cholem strain Co.18, was selected for the study.

Field experiments were laid out during 1962 summar season in the Central Farm, Coimbatore, with three frequencies of irrigation and four types of mulch treatments. The plant characters which contribute directly or indirectly to the yield were also studied to find out how far they were influenced by the varying soil physical conditions.

The data were enalysed statistically. Indications are that the moisture regimes and the mulches have a positive influence on a good number of plant characters and yield of grain and straw. The inter-action effect, however, did not come out as significant in the case of majority of characters studied.

PLANT CHARACTERS

1. Height of plants:

Influence of moisture regime - The height of plants are positively influenced by moisture regime due to different

irrigation frequencies, though the differences between the two higher moisture regimes were not significant (Table I). It is possible that the water supply under the two higher moisture regimes might have been more near to the requirements of the crop, and at the lower moisture regime plants have suffered scarcity and consequently cell division and cell enlargement might have been reduced resulting in decreased growth of that moisture regime. One of the first effect of water deficituis a decrease or cessation of elongation of stems and this process is dependent on the turgid conditions of the cell (Heyns, 1940; Broyer, 1950; Burstrom, 1956; Clelend and Bonner 1956).

Influence of mulching - The mulches tried have in no way influenced plant height. It is probable that the lower temperature fluctuation under mulch might have neutralised the effect of a higher moisture

2. Number of leaves per plant:

Influence of moisture regime - The verying moisture regime had no effect on the number of leaves per plant. Within limits, the number of leaves produced per plant may be dependent on factors other than moisture.

Influence of mulching - Mulches too had no influence on the mean number of leaves per plant. The variations in soil temperature and soil moisture depletion under mulches are in

effect opposite to each other and the possible response of the crop on the matter of the number of leaves produced might have been nullified by this conflicting effect.

3. Total leaf area per plant:

Influence of moisture regime - The total leaf area per plant was not related to the soil moisture regime. This finding is in contrast to that of Watson (1947, 1956) and Wadleigh and Gauch (1948). This deviation from the general trand reported by many workers may be due to the fact that the range of moisture content simulated in this experiment might have been not enough to adversly affect the leaf area, or other factors like the critical stages of plant growth, which would have had influence on the leaf area, might have interfered, nullyfying possible response.

Influence of mulches - Leaf area was independent of the influence of mulches. Many workers have associated higher crop yields to higher leaf area. Yet the fact that the influence of mulches was not felt on the leaf area, leaves the significant difference in yields to the possibility of variation in photosynthetic efficiency per unit leaf area.

4. Number of roots per plant:

Influence of moisture regime - The effect of various moisture regime was not felt on the number of root per plant. As an inverse relationship exist between soil moisture content and meration as suggested by Raney (1949) and Taylor (1949)

the insufficiency of exygen which is essential for root growth and escobic respiration, might have limited root growth at the higher two moisture regimes.

Influence of mulching - The effect of mulching too, was not felt on the number of roots per plant. The counter balancing nature of the prominent physical characteristics under the mulches viz., soil temperature and moisture depletion may be the reason for this apparent nonresponse.

5. Weight of roots per plant:

ince.

Influence of moisture regime - Mean weight of roots per plant was not different under the different moist regimes.

Influence of mulching - The apparent uniformity in weight of roots follows the trend observed in the matter of mean number of root produced per plant.

Despite the fact that the root systems were uniform in many respects, variations in other yield attributes and yield of grain and straw were observed. Extension of root to dry soil from a moist area, and utilization of moisture from that zone was shown to be real by Hunter and Kelly (1946), but at the same time they were shown to be inefficient in absorbing radio active phosphorous from the dry soil, and the fact that, equally developed root system under low moisture regime could not give the same effect to the plant in many yield attribute, and yield, may be due to the fact that they were unable to utilize the essential plant nutrients in the dry soil.

6. Length of earhead:

Influence of moisture regime - Noen length of carbead (Table II) under the two higher levels of moisture was significantly superior to the low moisture regime. This finding is in consonence with the general trend and the higher moisture utilization and nutrient uptake under the higher moisture regime might have been instrumental in registering the longer earheads.

Influence of mulching - Though veriation in soil temperature and moisture content were not much different under no mulch and soil mulch, and the same were widely varying from that of trash and polythene mulches, and yet the fact that the earhead length recorded under the 3 mulches was significantly superior over no mulch (Table III) shows factors other than soil temperature and moisture under the mulch are responsible for the variation. Difference in weed growth, which was much pronounced, and better nutrient evailability and resultant utilization may be the reason for this behaviour. This is in conformity with the finding of Kneke and Slife (1962).

7. Breadth of earhead:

Influence of moisture regime - It was interesting to note that the moisture regime had no influence on the breadth of earheads though its length was effected by it. It is possible that the increase in the yield of grain due to the moisture regime had not resulted in a similar increase in the breadth of the earhead.

Influence of mulching - The effect of the different types of mulches on the breadth of earhead is in keeping uniformity with most other characters (Table IV). Increase in the breadth is in the order as is found with length of earhead and also grain and straw yield. Soil mulch had the most pronounced effect and was significantly superior to trash and no mulch through on a par with polythene mulching. More than the factors like soil temperature and moisture, the weed growth and consequent nutrient variation in the upper layer of soil might have influenced this value. Knake and Slife (1962) have pointed out the profound influence of weed growth on the earhead characteristics in Maize. Vittum, Peck and Carruth (1959) too had observed the effect of moisture variations on the earhead characteristics in maize.

Interactions of mulches and moisture regimes - The interaction of moisture regimes and mulching are presented in Table V. From the table it can be seen that with soil and polythene mulches, there was no significant difference between moisture regimes due to irrigation frequencies. With no mulch, the two higher moisture regimes were significantly superior. This could be due to higher moisture content prevailing with the closer two irrigation frequencies and the too low a moisture regime due to the combined effect of a wide irrigation frequency and higher evaporation losses under a bare soil surface in the other treatment. With trash mulch, however, the wider irrigation frequency, was significantly superior to the closest

frequency, the medium one being on a par with both. A very high resultant moisture regime due to the closest irrigation frequency and comparatively cooler soil atmosphere might have been instrumental in the lower values in the closer irrigation frequency with trash mulch.

8. Dismeter of peduncie:

Influence of moisture regime - The diameter of the peduncle was not influenced by moisture regime. But a careful observation had revealed that the higher moisture regime had resulted in an increase in the diameter of the peduncle from 0.892 cms to 0.928 cms., though the difference were not significant.

Influence of mulching - Though the response in diameter of the peduncle to the mulches were on a par, all of them were significantly superior to no mulch (Table VI). This is in line with the effect on grain yield recorded, and indicates its relationship with diameter of peduncle. Better weed control and consequent nutrient availability and uptake might have been the factors that influenced this most.

9. Grein vield:

Influence of moisture ragime - It can be observed from the data that variation in soil moisture ragimes had significantly varied the yield of grain in cholam (Table VII).

As regards the various moisture regimes tried, the highest moisture regime due to closest frequency of irrigation

had given the maximum yield followed by medium and low meisture regimes, though there was no significant difference between the high and medium moisture regimes. But the low moisture regime due to very wide irrigation frequency had resulted in low yield and the other two treatments were significantly superior to it. Thus the yield of grain decreased with increasing soil moisture stress. The percentage of yield compared to high moisture regime, were 99.3% with medium, and 89% with the low moisture regimes. It is clear from this that cholam cannot withstend severe moisture stress conditions beyond that created by irrigation frequencies of 14 days, without serious reduction in yield. This trend was observed in several crops previously and is in line with the findings of Brown and Shreder (1959) and Music and Grimes (1961).

From the results obtained it can be seen that the medium moisture regime due to irrigation once in 14 days gave equally good yields as that obtained with double the number of irrigations in the high moisture regime.

the increase in yields due to the moisture regimes may be due to the cumulative effect of growth and yield attributes. It was found by earlier workers that a positive correlation exists between yield of grain and height of plants (Patel, 1923; Kottur and Chavan, 1927, 1928; Venkataraman & Subramanyan 1933; Krishnamoorthy, 1962). It is significant here, that response in plant height to moisture regimes was also significant, being higher at the high and medium levels of moisture and the yield of grain too was in the same way influenced.

Length of earhead is another factor that has shown similar response in this experiment. Harper et al. (1931) and Rengaswamy Ayyengar et al. (1955) have found correlation between the length of earhead and yield of cholam. The influence of moisture regime on the length of earhead was also similar in that, the high and medium moisture regimes had given significantly longer earheads and its influence was felt on the grain yield.

In many other instances like the number of roots per plant, the mean weight of roots per plant, breadth of earhead and diameter of peduncle the same trend was observed.

Influence of mulching - The influence of different types of mulches on the yield of grain is shown in Table VIII. It was of interest to note that the effect of mulches on the grain yield of cholam was highly significant. This shows that sorghum could utilize the benefits that accrue out of the mulch treatments in the matter of producing more grain. This is in consonence with the finding of Adams (1962) in Sorghum and Goczek (1959); Randhawa et al. (1960); Collings (1961); Robin et al. (1961) in other crops.

The different types of mulches had showed significant effect on the yield of grain, and had effected most other characteristics which are correlated with yield. Yield characteristics

istics like length of earheads, breadth of earheads, diameter of peduncle, were all influenced by the mulching treatments. Environmental conditions like soil moisture regime, soil temperature fluctuations, and above all the weed competition was intimately influenced by the mulches.

At all moisture regimes, it was seen that the soil mulch had given the meximum yield. Influence of mulches on the yield characters that might have positively affected the grain yield was also of the same trend, though it was of no significance in the case of length of earhead and diameter of peduncle. most significant reduction in weed competition might have been the factor most instrumental in registering the highest yield under soil mulch. High crop yield in weed free treatment had been reported by Aspinall (1960); Neleto (1960); Khan and Mathur (1961); Knake and Slife (1962). The sparse weed growth might have left more nutrients in the soil for the crop to utilize for its grain production. Temperature fluctuations too was of the highest order under soil mulch, and notwithstanding the fact that, moisture content was adversely affected, had resulted in better growth and higher yield. It is to be remembered that subsequent irrigations might have nullified the adverse effect of the moisture stress, as reported by Birch (1960) and Orchard (1961) and have resulted in increased yields due to the more availability of nutrients on rewetting.

Yield of grain under polythene mulch was significantly superior to that under no mulch and trash mulching and was

lower then the yields obtained with dust mulch. This is not in conformity with the findings of Vlock (1961) and Clarkson (1960). The yield characteristics under all treatments were closly trailing behind that of soil mulch though they were of no significance. Moisture conditions were altered in that higher moisture content in the top soil was recorded. However, soil temperature fluctuations were less. Weed growth was much intense, and the more serious nature of it can be conceived only when it is remembered that all of it were in the same root zone as that of the crop plant, and only this can account for the lower yields compared to dust mulch. The physical competition of weed roots and the nutrient demand at the very same absorption zone of the crop might have restricted the nutrient uptake of the crop and resulted in lower yields despite the better moisture conservation obtained under polythene mulch.

Grain yield under trash mulch was lower than that obtained with polythene and soil mulch, though it was significantly superior to no mulch. This finding in comparison with no mulch is in line with the findings of Collings (1961); Blunder (1964) and Bose (1964). Weed growth in trash mulched plots was less than that under polythene and moisture conservation and all soil temperature fluctuations were more or less same as under polythene, but the yield was significantly lower than that under polythene. This could be attributed only to the probable locking up of mitrogen for the decomposition of the mulch, the bulk of which was decomposed during the growing period. This view was

13.7

expressed by Loake (1954); Bollen and Lu (1957); and Larson, Burows and Willis (1960) as the reason for lower yields under some tresh mulches.

Severe weed competition combined with the maximum moisture depletion might have caused the lower yield in the no mulch plots.

while assessing the relative merits of the different treatments it can be seen that the higher two moisture regimes between them have not materially effected choism yields, even though differences in quantity of water supplied was to the tune of about 100% over the other. What is of importance in this finding is that a medium moisture regime with irrigations once in 14 days is quite sufficient for higher choism yields and any water that is used over and above it, is a waste and could be otherwise used. The benefit that accrue out of the practice of hosing to create a dust mulch and west removal is singularly outstanding, in its efficiency in increased crop production and also in its economy.

In general, it was found that, while there was no difference in grain yield between the high and medium soil moisture regimes, the low moisture regime had resulted in eignificant reduction in yield. All mulches tried had significantly influenced the grain yield.

Yield data under different treatment combinations (vide Appendix XII) shows that mulches had positively influenced grain yield, sufficient to alter the effect of moisture regime. It is interesting to note that soil, trash and polythene mulches with medium moisture regime and soil mulch in combination with the low moisture regime had not only maintained the same grain yield as obtained with the high moisture regime due to closer irrigation frequency, but registered substantial increase over it, and showed the possibility of widening the irrigation frequency drastically without any decrease in yield whatsoever.

10. Straw yields:

It was seen that the moisture regimes tried had significantly influenced straw yield, even though the two higher moisture regimes were equal (Table IX). Above the medium moisture regime due to irrigation once in 14 days, there was absolutely no benefit due to the increased moisture supply and in fact it had depressed it, though not significantly. Thus an irrigation frequency of 14 days seems to be optimum for the best production of straw.

It is interesting to note that the trend in strew yield is also in line with many other yield attributes. A correlation between the yield of grain and yield of strew in choles was reported by Harper etc al., 1831 and Ayyangar etc al., 1835 and the same trend could be observed from this data also.

Mulches had evinced their influence on the straw yield also. As in the case of grain yield and many other yield characteristics the soil mulch had registered significantly

higher straw yield than any other treatment. Favourable nutrient conditions and freedom from weed competition like other yield characters might have positively influenced straw yield too. Polythene and trash were on a par. No mulch have registered lowest straw yield though on a par with trash mulch.

Straw yield trends with different treatment combinations shows that irrigation once in 14 days was better than that in seven days, with all mulch treatments. The practice of soil mulching could be adopted with advantage, even when the irrigation frequency is as wide as 21 days, as that had recorded better yield then no mulch with closer irrigation frequency of 14 or even seven days.

11. Mulches and weed competition:

assessed from the fresh weight of weeds recorded under the treatments (Table XI), shows very interesting trends. As was expected and in line with all the previous works, viz., Robinson (1957); Mathur (1960); Anon (1961) to cite only a few, mulches, all of the types tried have suppressed weed growth considerably and the maximum weed growth was recorded under no mulch treatment. Non disturbance of the soil during the growth of the weeds, leaves the root system in tact, and the unobstructed receipt of sunlight, unlike in the mulched plots have contributed to the increased weed growth under no mulch treatments. Among the mulches, the significently higher weed growth under polythene may look odd at first glance, while Andrews etc al. (1958)

had claimed perfect weed control under black polythene mulch. The fact remains that invariably in all such experiments a complete cover of the soil, barring the small holes cut for the emergence of the seedling, often wide spaced seedlings resulting in fewer number of such holes per unit area, do not permit any sunlight at all and the resultant weed control obviously would have been perfect. In a row crop like cholem, when the polythene is spread in bands, schieving only about 80% coverage, the inter space close to the crop rows do not inhibit weed growth, but on the contrary, the favourable moisture and soil temperature conditions might have favoured and hastened weed growth as is seen from the results obtained in this experiment.

Note uniform coverage of soil with trash mulch and consequent unavailability of sunlight might have been the reason for the sparse growth of weed under trash mulch, compared to that under polytheme.

The profound reduction of weed growth under dust mulch could be attributed to the physical destruction or at least serious damage to the root system of weeds at the time of hoeing to create the dust mulch. By the time the under ground portion of weeds recuperate and begin to put forth fresh vegetation it is again destroyed by the hoeing operation. The most efficient weed control obtained under dust mulch, which have also influenced yield and yield attributes of the crop,

is the factor that emerges out as of prime importance, from all the mulch treatments.

12. Economics:

The cost of each treatment combinations and the value of the extra yield that was obtained were calculated and the profit or loss over control was worked out to study the economic feasibility of the treatments (Table XII). The highest gross value of produce was recorded in plots receiving weekly irrigations and dust mulch, closely followed by by plots receiving fortmightly irrigation with dust mulching and the difference was negligible being B. 0.30 mp per acre. But, while the former recorded a profit of \$.48.49 nP over control. the returns from the letter was as high as & 69.23 nP 1.o. a difference of B.20.74 mp over the first one. It was of interest to note that even though dust mulch in combination with irrigation once in 21 days have given lower yield and lower gross value of produce. It was unique in that it gave a profit of 2.59.66 no over control, and was only next to dust mulch and irrigation once in 14 days.

CHAPTER VI

SUMMARY

An experiment was conducted to find out the relative efficiency of three different moisture regimes, due to irrigation frequencies, at seven, fourteen and twenty one days, and three types of mulching viz., dust, trash and polythene mulches. The modifying effect of the mulches on soil conditions and crop growth was studied, to assess whether irrigation requirements could be reduced without deterioration in yield.

The noisture regime had significantly increased the height of plants and length of earheads, while it had no influence on other yield attributes. Length of earhead, breadth of earhead and dismeter of peduncle were significantly increased by the mulches.

Highest yield of straw and grain was obtained with soil mulching at medium and high moisture levels, they being on a par. The medium moisture regime was found best with all mulches, while the lowest moisture regime was inferior with no mulch and polythene mulch. With trash mulch however, the lowest yield was recorded at the high moisture regime.

The irrigation frequency of seven days did not materially increase the yield over that of 14 days, and was less profitable in view of the high water demend. A medium moisture regime due to an irrigation frequency of 14 days was found to be the

optimum. Wider frequency, though resulted in lower yields, was of some economic significance, and would be useful in combination with dust mulch created by judicious periodical hosing in areas of extreme water scarcity.

The practice of creating a dust mulch, though it does not help in moisture conservation as was believed, neverthless eliminated weed competition, encouraged wider soil temperature fluctuations, and resulted in better crop growth and higher yields in this study. The cost of creating a dust mulch was reasonable and proved profitable.

Trash mulching and polythene mulching did not compare well with soil mulch at any of the moisture regime tried, besides the cost of polythene film was prohibitive to be of any use in grain crops.

A medium moisture regime maintained by fortnightly irrigation with surface hoeing to create dust mulch was found to be the best agronomic practice for limiting water use and giving higher yields with most economic returns.

ACKNOWLEDGEMENTS

Special debt is acknowledged to Dr.A.Mariakulandal B.Sc., B.Sc. (Ag) , M.Sc., Ph.D. (Mashington), Professor of Agronomy, for his valuable guidance and helpful suggestions during the course of this investigation.

Sincere thanks are also due to Professor L.W.Skold, T.C.M.Adviser, and Shri A.Chamy, M.Sc. (Ag), Research Assistant in the faculty of Agronomy, for their valuable suggestions and constructive criticism, to Shri K.A.Seshu B.Sc. (Ag), Statistical Assistant, Agricultural College, Coimbatore and his staff for their help in the statistical evaluation of results and to Shri A.V.Rejen B.Sc. (Ag), Farm manager for the facilities accorded in the field study.

Grateful acknowledgement is also made of the receipt of the entire quantity of black polythene film, from Mesors Union Carbide (Pvt) Ltd.

The author is thankful to the Government of Kerala for deputing him to undergo this Post Graduate Course.

REPERENCES

REPERRECES

	And depend	ল: থেকে ক'ব -	was an gas taun
1.	Abramous, M.M., and Bolshakov, A.T.	1960	Agrobiological role of bare fallow. Eborn. Trud. Agron. 215: 20:50-7.
		1942	Cotton irrigetion investigations in San Josquin Velley, Californie, 1926-1935. Onlif. Sapt. Sta. Tech. Bull., 668. (Cited by Singh, R.H., 1960) Indian J. Laron., 4: 164-70).
3	Adams J.S.	1962	Effect of soil temperature on grain corghum growth and yield. Agron. 2. 21 257-61.
&**	Alaggish, R.A.	1957	Irrigation trials with maise Rev. Assoc. Ing. Asson. Rontevideo. 201 20-4. (Field Grop Mostr., 11: 976).
5.	Andrews, F.S., Choppell. W.R., and Woodeldes, A.M.	1958	Land cress culture, post and wood control. Hort. Abott. 25: >.
6.	Anonymous.	1959	Gited by Army, T.J., and Hudspeth Jr. D., Asson. J., 32: 17.
7.	Anonymous.	19590	Influence of weeds on the growth stages of maire. Equ. Div. Historia Reg. S.Afr., 12. Tield Grow Abser., 14: 108).
5.	Anonymous.	1960	Stubble mulching and treek ferning. Represente Exp. Sig. Saliabury. 1936-59. (Field Crox Abstr., 14. 469).
9.	Anonymous.	1962	Ann. Rep. FIRROOM Centre, Coimbatore.
10.	Anthony, K.R.M., and Ogborn, J.E.A.	1960	Water requirements of cotton in Abyan (Aden Protestorate). Procest Rep. Emp. Cott.Gr.Corp 1978-39. ("leld Gron Abstr 12: 1350).
11.	Aportffith.	1951	Zmp. J. Exp. Accie., 19: 1

12.	Arnat, C.H.	1945	Temperature growth relations of the roots and hypocotyle of cotton seedlings. <u>Plant Physiol 20: 200-20.</u>
13.	Army, T.J., and Hudepeth, E.B.Jr.	1960	Alteration of microelimate of the seed sone. Ageon. 1. 22: 17.
14.	Assna, R.D., and Saint, A.D.	1958	The influence of soil drought on grain development. Thotosynethetic aurface and water content of wheat. <u>Thysoll. plant. 11: 666-74.</u> (<u>Field Grop Abstr 13: 28).</u>
15.	Aspinall, D.	1960	An analysis of competition between barloy and <u>Fermionnia</u> . (2) Fectors determining the course of competition ann. appl. Biol., 48: 637-54.
16,	Ayvenger, G.H.R. Haribaran, D.V. and Rajabboochenen, D.	1935	The relation of some plant characters to yield in corgama. Indian J. agric. Sci., 2: 75-101.
17.	Bausana, H.	1951	Water supplies and yield. E. Acker-U. Pflbau. 93: 497-550. (Pleid crop Abstr 6: 3).
18.	Baver, L.D.	1960	Soil Physics. Asia Fullishing house, Bombay.
19.	Rendelow, V.M.	1958	The effect of irrigation on yield and melting quality of barley in Southern Alberta. Cond. J.Pl.Sol., 18: 135-8. (Field grop Abetr., 12: 56).
20.	Bennet. O.L., and Doss, R.D.	1960	The effect of soil moisture level on root distribution of cool season forage species. Agron. L., 22: 204-7.
21.	Birch, H.P.	1960	Soil drying and soil fertility. Trop. Agric. Trin. 37: 3-10.

22*	31.6860, V.	1960	The effect of different methods of coil cultivation on the coil melature curves in orchards. <u>Disch. Gartenb.</u> 1: 102-5. (<u>Hort. Abstr 20</u> : 4884).
23.	Mundoll, 8.	1954	Surface mulching of crop recidues in Ratoons. <u>Gene Growers Quart. Bull., 17</u> :96-9. (cited <u>Indian Sug. J., 26</u> : 245).
24.	Bollon W.B., and Lu, K.C.	1957	Effect of mandust mulches and incorporation on soil microbial activity and plant growth. Proc. Soil Sci. Soc. Amor., 21:55-41.
25.	Bono, S.D.	1954	Artificial mulching as an aid to increased sugarcane production. Proc. Dec. 216. Conf. Sur. Bes. Dev. Work. Ind. Union 196-400.
26*	Dourgot, S.J., and Cargon, S.B	1962	Effect of soil moieture atrees on yield, water use efficiency and mineral composition of oute and alfalfa grown at three fertility levels. Canad. J.Esil Bai 22: 7-12. (Soils and Forta 23: 2054).
27.	Drossie, J.F., and Grider, V.J.	1934	Plant appociation and auryival and the build up of moisture in the semi-arid soils. Arisona Aer. Bap. Sta. Tech. Bull (Cited by Kramer, P.J., 1949, Plant and soil water relationships, MOSTAW-Hill Book Co., Inc., New York).
20.	Briggs, L.J., and Chants, H.L.	1914	Relative water requirements of plants. J. agric. Res., 2: 1-64.
20.	Ecouwer, I.	1959	The influence of root temperature on growth of peac. Jacrb. Inct. Biol. Scheik, Onders. Field crop Abstr. 131 728).

30.	Brown, P.L., and Shreder, T.D.	1959	Grain yields, evapo-transpiration and water use efficiency of grain sorghum under different cultural practices. Agron. 1. 21: 339-43.
31.	Aroyer, 2.C.	1990	<u> 21 mt. 21 voioi 25</u> . 420-72.
	Buckman, H.O., and Brady, R.G.	1961	Nature and propertion of coil.
33.	Burrows, W.C.	1960	Hulch influence on soil temperature and dorn growth. Dies. Abstr 20: 9451. (Field crop Abstr 14: 96).
34.	Leron, V.I.	1962	The offect of mulch on soil tempera- ture and early growth of corn. Acron. J., 54: 19-23.
35	Cahoon, G.A., and Stoley, L.H., and Morton, E.S.	1961	The effect of mulching on soil mois- ture depletion in citrue orchards. Soil Doi: 32: 202.
36.	Cannon, V.A.	1911	Root achien of desert plants. Carnesie Inst. Wash. Pub. 131. Coited by Kreser, F.J. 1949. Lant seil water relationships. Row York).
<i>37</i> •	Thaugule, B.A., and Khare, B.G.	1961	Inverculture and weeding in relation to quantitative losses by weeds in rainfed cotton. Indian i. agric. Soi., §: 1-8.
78.	Clarkson, V.A.	1960	The effect of black polethene mulch on soil and microslinate temperature and nitrogen level. Agron. J., 32: 307.
39.	Cloland, R., and Sonner, J.	1956	The residual effect of auxine on the cell wall. Plant Physiol. 21: 350-4.

			مناه ها دان دی این اوسال
40.	Colle, 2.5.	1940	Soil changes associated with lobolly pine succession on abandoned agri- cultural land of the Fiedmont region of North Carolina.
		•	Duke Univ. School Forestry Bull. 13. (Gited by Kramer, F.J., 1949, Flant and Soil water relationships. McGraw-Hill Spok Co., Inc., New York)
41.	Cole, T.S., and Mathews, O.R.	1940	U.S.D.A. cir., 504. (cited by Brown, P.L., and Chrader, W.D., 1959, Agron. J., 21: 339-43).
42.	Collings, D.F.	1961	Ridging and mulching trials (with maise). Progr. Rep. Exp. Sto. Emp. Cott. Or. corp. Mayasaland. (Field crop. Abstr., 14: 1640).
43.	Davie, C.H.	1940	Absorption of soil moisture by maise roots. Bot. Gez., 101: 791-809.
	Denmend, D.T., and Chaw, B.H.	1960	he effect of soil moisture etress at different stages of growth and development and yield of corn. Agron. J., 22: 272-4.
45.	Dosilva, A.S.P.	1957	Spil cover in peach orchard. Commune Inet. Agron. Sul. Felatee (Nort. Abstr., 32: 194).
46,	h Danapalan Mosi, Daniel, P.L., end Mariekulondai, A.	1958	The combined affect of strain potentiality, levels of irrigation and manuring. Oth Scientific Workers' Conference A.C. & R.I., Coimbatore.
47.	Doneen, L.D., and McGillivrey, J.H.	1943	Germination (emergence) of vegetable seeds as affected by different soil moleture conditions. Plant Thysiol., 16: 524-9.
48.	Dormar, J.P., and Kecheson, J.W.	1960	The effect of nitrogen form and soil temperature on the growth and phosphorus uptake of corn plant grown in green house. Ganad. J. Soil Sci., 40: 177-84. [Field Crop. Abstr., 14: 120).

49*	Dotsenko, L.E.	1960	Importance of a dry layer in evaporation of moleture from sand. (Aussian). Shorn, Turd. Auron. Fiz 25: 2633).
50.	Dumenil, L.	1950	Nitrogen fertilizer for corn. <u>lown Farm Sci., 4: 150-4.</u>
		·	Philipping Agrict. 44: 378-47.
51.	Donoan, W.H.	1941	The study of root development in three sail types in the Duke Forest Ecol. Monographs, 11: 141-64.
			(cited by Kramer, F.J., 1949, Plant and soil water relationships, Modraw-Hill Hook Co., New York).
52.	Elmorn, J. Von.	1961	The offset of grass cover, mulch and cultivation on soil climate in an orchard. Obstbau, 8: 148.
			(Soils & Perte., 25: 2248).
53.	Sacer, C.	1884	Forach. Gebieto Agy. Thys., 7:1-124. (cited by Bayer, L.D., Soil Thysics. Asia publishing House, Bombay).
54*	Fernandes, G.R., and Laird, R.J.	1 1957	Maise irrigation during earing. <u>Acriculturac Sec. Mex.</u> 4: 46-7. (Piold crop Abstr., 11: 537).
dezir İbək	The same of the	a in com	
	Furr, J.A., and Toylor, C.A.	1939	Growth of lemon fraits in relation to moisture content of the soil. U.S. Dep. Agr. Sech. Bull. 640. Washington D.C.
56.	Gard, L.S.	1959	Moisture used by oorn on a cilt pan soil in southern Illinois. Ill.Res., 2:5. (Field crop Abetr., 13: (1652).
57*	**************************************	1961	Mointure loss and corn yields on a silt pan soil as affected by three levels of water supply. Proc. Soil Soi. Soc. Mar., 25: 154-7.

	*		
58*	Cauthon, O.P.	1961	The effect of two sources of N at three levels each on growth and yield of wheat grown at 2 levels of irrigation. Indian. J. Agron., 5: 69-77.
59 *	Clover, J.	1959	The apparent behaviour of maise and sorghum stomate during and after drought. J. esric. Sci., 52: 412-6.
		* **	(Pield oron Abstr., 13: 618).
60 *	Longkin, 11.	1957	Response to drought in maire and corghum. Ren. 1. Afr. Agric. Res. Org. Reirobi 16-7 (1101) org. Abstr., 12 (33).
61.	Survey, R.F. and	1959	Veste strew helps cotton use nitrogen better. Indian inc., 9: 10.
62.	Hallotead, A.J.	1977	Reducing the risk in wheat forming in western Konsus. Kanene State M. Acri. Bept., 92:112.
			(cited by Brown, P.B. and Chroder, V.D. 1959. Acron.J., 21. 579-43).
	Hanko, R.J., and Voodruff, H.P.	1990	Influence of wind on vator vapour transfer through soil, gravel and straw mulches. <u>Soil Sci.</u> 86: 160-4.
64.	Tarper, B.J.	1931	Field crop research in Oklahoma. (cited by Ayyongar, et al. 1995. Indian J. ac.ic. Sci. 75: 101).
65.	Rayneo, J.L.	1948	The effect of evallability of soil moleture upon vegetative growth and water use in corn. J. Amer. Soc. Acron. 42: 385-95.
66.	Hendrickson, A.H., and Volhmeyer, F.J.	1929	Irrigation experiments with peaches in California. Calif
67.	And the state of t	1931	Irrigation experiments with grapes. Proc. Amer. Soc. hort. Soi., 20:151-7.

60.	Heridani, and warms warms from the window window warms to warm the warms to be a state of the st	1931 b	Influence of dry soil on root extension. <u>Plant Physiol</u> 6: 567-76
69.	Hendrickson, A.H., and Veilmeyer, F.J.	1934	Irrigation exportments with youngs. Calif. Agr. Exp. Eta. Eul., 577. Colted by Singh, R.M., 1960. Indian J.Agron., 4: 164-70).
70.		1937	Response of fruit trees to comparatively large amounts of available moisture. Froc. Amer. Sco. hort. Sci., 35: 285-92.
71	sou valde filaire a esta vine minimistra fra combinant jury many constructiva esta valga de la la gradita sult	1942	Irrigation experiments with pears and apples. Colif. Agr. Exp. Sta. Bull. 667. (cited by Singh, R.H. 1960. Indian J. Agron. 4: 164-70).
72.	Heyn, A.M.J.	1940	Bot. Review. 6: 515-74.
75.	Holoh, A.B.	1931	Development of roots and shoots of certain deciduous tree seedlings in different forest sites. <u>Ecology</u> , 12: 259-98.
74.	Rolmes, J.W., Greaces, B.L., and Gurr, G.G.	1960	The evaporation of water from bare soils with different tilths. Trans. 7th Int. Congr. Soil Soi., 11 188-94.
75.	Roma, S., ot al.	1959	Soil and air temperatures as affected by Polythene film mulches. Ouert. Bull. Milch. Agric. Exp. Sta. 411 834-42.
76.	Howard, A., and Howard, D.L.C.	1909	Wheat in India. Thekar, Spink & Co., Ltd., Coloutta.
77.	Hubbard, V.D.	1938	Root studies of four varieties of spring wheat. <u>J. Amer. Eco. Agron.</u> , 20:60-2.

		Fig. 18	•	
, * *	7.8.	Hunter, A.S., and Kelley, O.J.	1946	The growth and rubber content of guayule as affected by variations in soil moisture stress. L. Amer. Soc. Agron., 38:118-34.
	79.	Nunter, A.S., and Kelloy, O.J.	1946 b	The extension of plant roots into dry soil. Plant Thysiol 21: 441-51.
. ,	80.	Jackowska, I.	1961	The effect of frequent changes in soil moisture on the growth of spring wheat of Opole. Secondary Sould Fold (201 755-7). (20118 & 20118 25 1183).
•	61.	Jacks, C.V., at al.	1955	Mulohing. Tooh. Communication, 49. Commonwealth Eureau of Soil Colence.
· .	82.	Jaros, N.P.	1959	Effect of water supply on blockemi- cal changes in oction leaves and seeds. (Russian). Eislol. Rast. (Fl. Physiol.) U.S.S.R. g: 205-5.
e. d	65.	Jenne, D.A., et al.	1958	Change in nutrient element accumu- lation by corn with depletion of moleture. Agron. L., 50: 71-4.
	84.	Johannson, B.	1959	Soil moisture measurements in fruit trials at Almarp, 1954-58. <u>Kend. Fraderide toros-Arlary, 125.</u> 29. (<u>Mort.Abstr., 30</u> : 192).
	85.	Johnon, S.W.	1877	On reasons of tillago. Rept. Conn. Rd. Arr. 133-51. (Cited by Bavor, L.D., 1960, Soil Physics. Asia Sublishing House, Rombay).
	86*	Jones, S.S.	1961	Affect of irrigation at different levels of soil moleture on yield and evapo-transpiration rate of sweet

Ļ

	, ,**	
87. Karnatz, A.	19 59	Frost damage to blossoms on apple spindle busher in cultivated and mulched soils. Errw. Obstb., 1: 115-6. (Hort. Abstr., 30: 181).
88. Kaufman, C.M.	1945	Root growth of Jackpine on several sites on the Cloquet Forest, Minnesota. Ecology, 26: 10-23.
89. Kelly, O.J., Hunter, A.S., and Hobbs, C.H.	1945	The effect of moisture stress on nursery grown guayule with respect to the amount and type of growth response on transplanting. J. Amer. Soc. Agron., 37: 194-216.
90. Kemper, W.D., et al.	1961	Growth rates of barley and corn as affected by changes in soil moisture stress. Soil. Sci., 91: 332-8.
91. Khan, A.M., and Dursai, A.S.	1941	A review of the irrigation experiments on wheat at Lyallpur Agricultural Farm, Punjab. Pubjab Agrl. Dept. Seasonal Notes, 19: (1)
92. Khan, A.M., and Nathuram.	1947	Water requirements of crops. <u>Punjab Farmer, 3: 1.</u> (cited by Gautham, C.P., <u>Indian J. Agron., 6: 69-77).</u>
93. Khan, A.R.	1958	Studies on tillage - Effect of frequency of cultivation for seed bed preparation with and without fertilizer and weeding on the yield of wheat. Indian J. agric. Sci., 28: 345-54.
94. Khan, A.R., and Mathur, B.P.	1961	Effect of cultivation with alternative forms of tillage implements with and without interculture on the yield of Bajra. Indian J. agric. Sci., 31: 156-9.

	•		
95.	Khanna, K.L., and Reheja, F.G.	1947	Some observations on water rela- tions of sugaroune plant in North Bihar. Indian i. maria. Bai., 11:594-69
96.	Khudarat, A.E.	1962	Plant response to different soil moisture levels - Plant and water relationships in orid and comi- arid conditions. Proc. Esdrid Symp 267-2.
_			
97.	XING. P.H.	1907	Next book of Thyples of Assigniture.
96 *	Eine Toda	1993	Trach Numberling in Bern. 2. Mil. Mus. I. 22. 809-11. (cited by Mathur, P.S., 1960, Indian Sus. 1. 26. 246).
99.	Knock, N.C., Qt A.	1957	Soot development of winter wheat an influenced by soil moleture and nitrogen fertilization. Actual is 42 20-5.
100.	Knoke, F.W. and	. 1962	Competition of <u>Sotoria faborii</u> with corn and coyabasa. Toods, 10: 26-9. (<u>Soul Abour</u> , 11: 631).
101.	Romovolov, Ju.D.	1959	The effect of a deficiency in coil moisture on grain filling of opring whose. Lului Age. (0.0.0.0.0.) 103-9. Lului Grop. Abet. (1.0.0.0.0.)
102.	Rottur, G.L., end Chaven, V.E.	1927	Zoona estic. Coll. Mecs. 19:25-9. (cited by Ayyongar, G.M.A., ot al
103		1926	Woodbay Lant. Afric. Dul

704.	Eroob, E.	1997	Soil moisture and yield. Ber. drock. bot. Coc 3: 121-36. (Field Crop Abetr., 11: 959).
105.	Erichmourthy, H.J.	1962	Relative efficiency of different nitrogenous fertilizers on yield and protein content of sorghum. M.Sc.(Ag.) Thesis submitted to the University of Madras.
106.	Inab. J.Jr., and Chapman, J.B.	1947	Sifect of surface stones on crosion, evaporation, soil temperature and soil moisture. L. Amer. Soc. Agron., 25:567-78.
107.	Londrou. P. Jr., and Samuels. G.	1952	The handling of sugarcane trash- 1. yield and economic considera- tions. The Jour. Assi. Univ. Fuorto Rico. 10: 240-5. (Cited by Mathur. P.S., 1960. Indian J. Sug. Rep. & Dev. 43
100.	Lerson, W.B., Burrows, W.G., and Willis, W.O.	1960	Soil temperature, soil moleture and corn growth as influenced by mulches of crop residues. Frama. 7th Int. Concr. Soil Soi. 1: 629-77.
109.	Looke, N.M.	1954	The disposed of trach. Indian Suc. 4. 26: 74.
770.	Lohne, I.	1961	Mulching of arable soil with organic material. <u>Otsch. Langu. 12</u> : 925-9. (Soils & Ferta., 25: 1032).
****	Locon, D.H.	1956	The potentialities of decreasing soil moisture evaporation loss. Proc. Soil Soi. Foc. Amer., 20: 120-5.
112.	Lety, J., and Retore, D.D.	1957	Influence of coll moleture and sensonal weather on officiency of water use by corn. Acron. J., 49: 362-5.

	•		
113.	Lowis, M.R.	1935	Influence of different quantities of moisture in heavy soil on rate of growth of pears.
•			Plant Physica. 19: 709-23.
114.	I.L. M. Y.	1960	An evaluation of the critical period and the effects of weed competition on corn and cats. Dies. Abstr., 20: 4226.
,			(Pield Crop Abetr., 14: 62).
	Lugo-Lopia, M.A., Landrau, F.Jr., and Smauels, G.	1952	The handling of engarosme tresh-II Effect of various practices on soil properties. The four-Agric-Univ-Fuerto Rico, 36: 246-54.
176.	Megneso, J.A.	1935	Soil moisture and irrigation investigations on eactern apple orchards. <u>U.S.Dep.Aar.Tech.Bull.</u> , 491.
117.		•	Studies on the effect of different levels of scieture and nutrients on wheat. (3) Effect on dry weight accumulation, net assimilation rate and leaf area. Indian J. Agron 2: 63-79.
116.	Mathur, F.O.	1960	On the utility of trash sulch in sugarcane fields. Indian, J. Sur. Res. & Day, 4: 192-201.
119.	Medoraki, H.J., and Wilson, J.H.	1960	Relation of soil moisture to ion absorption by corn plants. From Poll Soi Soc Ager. 22:
120.	Miggirawa, O.F.	1959	Orohard Soil management under conditions of hot and arid climate. Sadi. Orored. 5: 56-9. (Rort. Abstr., 30: 189).
121.	Miller, B.C., and Coffman.	1919	Comparative transpiration of corn and sorghum. J. seric. Res. 12: 579-604.
122.	Miara, D.K.	1956	Relation of root development to drought resistance of plants. Indian J. Agron., 1: 41-5.
	• • • • • • • • • • • • • • • • • • • •	•	•

,	•	
123. Mitro, A.B., and Gabrie, G.	1945	Notes on water requirement of irri- gated crops with special reference to the optimus use of limited water
		Proc. fith. most. Crop & Soils Wine.
	:	He v e vin mare 100.
124. Mosolov, I.V., and Panova, A.V.	1999	The influence of wheat leaves on yield and protein content of the grain in relation to crop variety.
		Russian). Deklady Akod. Nook. 2551.28:161-3.
		(Field crop Abetr., % 51).
125. Muller, C.N.	1946	Root development and ecological relations of gusyule.
		U.S.Der.Agg.2ech.Null., 923. (Cited by Ersher, F.J., 1949, 21ont and soll water relationships, NoComm.
		Mill Book Co., Inc., Sew York).
126. Musick, J.T., and Grimes, D.V.	1961	Tater management and consumptive use by irricated grain cordana in Sectorn Kampos.
		Took lull like Kongas Assis. The State of Letter 12:150).
727. Religen, R.P. of 11.	1960	The influence of soil temperature on the growth and mineral composition of core, been grass and pota
		1000:
		Prode Coll Sole Sone America Sin
128. Nelto, N.J.	1960	Serly control of weeds. Agriculture Tec. Esz., 2: 16-9.
		(Field prop Abstr., 12: 107).
129. Nelson, J.B.	1956	The mineral nutrition of corn rainted to growth and oulture. Advances in Agronamy, 8:321-48.
		Londonio press. Now York.
130. Eugos, 5.2. at al.	1960	Variations in soil moisture during the growing season of wheat in El Bojo (Mexico) and their effect on several characteristics of the crop
		(Flold oron Detr., 14:9).
• •		·

			·
191.	Onchey, N.O.	1960	The effect of mulching on the moisture content and heat regime of soil. Khidrol: 4: 43-52. (Soil & Perts
172.	Orchard.	1961	Rep. Rothanstead Exp. Sta.
133*	Paintor. C.G., and Leasar Ross, W.	1952	The effect of moisture, opacing, fertility and their inter relationships. Agron. J., 44: 707.
174.	Forker, D.T., Larson, W.S., and Bartholomew, W.V.	1958	Nitrogen movements into surface mulch. Orope & Soils, 10: 35.
135.	Patel, G.D.	1923	Poons seric. Col. Mag., 15: 116-7. (Olted by Ayyengar, G.W.R., et al. 1935. Indian J. geric. Sci., 2:75-101).
176.	Patel, M.L., and Patel, G.D.	1927-	Mem. Dept. Agric. But. Bur.
137.	Patterson, A.B., and Englebort, L.B.	1957	Growing corn in Wisconsin without plowing. Strang. Wis. Acad. Bol. 40:135-40. (Field crop Abetr. 13: 7:10).
138.	Polychenko, T.K.	1937	Quantitative agendy of the entire root system of weed and crop plants under field conditions. <u>Ecology</u> , 18: 62-79.
139.	Randhawa, G.S., Singh J.P., and Dudoni, G.	1960	Preliminary studies on the effect of soil management systems, on soil moisture in exect orange orchard (Delhi). Indian J. Hort., 17:246-49.
140.	Beary, T.A.	1949	Field measurement of oxygen diffuesion through soil Proc. Soil Soi. Soc. Amer. 14:61-7.

741.	Rao, R.E.A., et al.	1957	Response of 3 varieties of wheat to 3 sources nitrogen in 3 dif- ferent doses and their interaction with 3 levels of irrigation. Indian J. Agron., 1: 255-69.
142.	Ratneswamy, M.C.	1960	Studies in careals structure in relation to drought reciptance. Madras acric. 1 11: 427-36.
45	Read, J.F.	1939	Root and shoot growth of short leaf and loblolly pines in relation to certain environmental conditions. Duke Univ. School Porestry Bull. 4. (Vited by Kramer, F.J., 1949. Plant and Soil water relationships, Rootew-Hill Book Vo., Inc., Sew York).
144.	Robins, J.S., and Domingo, C.R.	19 53	Some effects of severe soil moisture deficits at specific growth stages in corn. <u>Agron. J., 45</u> : 618-21.
145.		1962	Moioture and nitrogen effects on irrigated spring wheat. Agron. J., 54: 135-8.
146.	Robinson, J.B.D.	1957	Chamical weed control in coffee. Weed Abstr., &: 1256.
147.	Roo, H.B.	1950	Moleture requirements in Arriculture: Book Co., Inc., Now York.
148.	Rubin, S.S., <u>et al</u> .	1961	Orchard Soil maintenance. (Russian). Sadovostro. 3: 14-6. (Hort. Abstr. 31: 5846).
149.	Russel, S.W.	1961	Boil conditions and Plant growth. Longmans, Green and Co., Ltd., London, W.1.
150*	Samo, G.	1957	Fossibilities and espects of wheat irrigation. (Italian). Ann. Sper. ser., 11: 517-28. (Field orop Abstr., 11: 4).

•

, ,		.*	
151.	The desired the second	1958	Theat irrigation in relation to amount of water and soil type. (Italian).
		49	Alticological mass made assisted and a state of the state
152.	Sevickaja, N.N.	1959	The effect of abundant soil mois- ture on barley plants at different
			ture on barley plants at different periods of their development.
***	Sperbakov.	1950	Change in the rythum of develop- ment and growth in apring wheat
			as a result of many years of oul- tivation in the desert. Finish Hast. U.S.S.S., 6: 718-27.
			(71els 2000. Abetr., 12: 22).
154.	Shadbolf, C.A. McCoy, O.D., and Whiting, P.D.	1962	The microclimate of plantic chelters used for vegetable production. 1111201110. 32: 255-66.
	Shankarenersyenen.	1961	Oron plenning in irrigation pro- jocts with special reference to the chambel canal commanded area. Indian I. Acron. 5: 166-75.
	Mantes, H.L.	1927	Drought resistance and soil moleture.
197	Shaw, A	1959	Water use from plastic ocvered and uncovered corn plots.
•			1 172-3.
158.	Sispen, X.	1960	Effect of soil temperature and moisture on the uptake of phospho- rus by oats. I. Soi. M. argic. 11:449-56.
			(Pield grow Abetr., 14: 67).
199.		1960	Investigation on the effects of different levels of irrigation and various levels of fertilization on
			the yield of wheat. Indian, J. Asson. 4: 164-70.

160. Sinha, #.P.	1957	Unpublished (Thesis), Division of Agronomy, I.A.R.I., New Belhi. (Cited by Cantham, C.F., Indian.J. Agron., 6: 69-77).
161. Sinsar, D.	1961	Investigation on the influence of different crop husbandry techniques on weed infestation of wheat in the Bela Grava District. (Yugoslavian). <u>Lindy. Wee. 14</u> (43):1-12. (Seed Abstr., 11:641).
162. Sparth, T.	1961	Waed competition in leguminous grain crops in Morthern Shedesia, Mind. seri.J. 12: 267-73. (Your Abutr., 1: 661).
165. Socsek, Z.	1959	Studios on mulching in a young cherry orchard. (Russian). Roosn. Nauk. rol., Ser. A. 30: 168:1.
164. Spice, H.A.	1959	Folythene film in Horticulture. Faber & Paber, 24, Eussel's Square, London.
165. Stentforth, D.W.	1962	Response of soyabeen varieties to weed competition. Agron. L., 54. 11-3.
166. Stickler, P.C.,et	1961	Leaf area determination in grain corghum.
167. Telemov, V.V.	1926	The best varioties of spring wheat. Rull. App. Rot. & 21. Breed., 22: 271. (Cited by Elers, D.K., 1956. Indian J. Ascon., 1: 47-6).
168. Toylor, S.A.	1949	Oxygen diffusion in porous madis as a measurement of soil assation. From: Soil Soi. Soc. Amer. 14: 55-61.
169. Tingey, D. C.	1952	Effect of spacing, irrigation and fertilization on rubber production in gusyule sown directly in the field. 2. Amer. Soc. Agron., 44:298-302.

	*		•
170*	Trunov, 5.2.	1961	Terigation of males in the Rostov Region. (Rupsian). Yests. 5-Eh. Roski. 12: 40-6.
			(<u>Soil</u> S& <u>Pervo</u> ., 25: 2937).
171.	Verques, R.	1961	Effects of irrigation at different growth stages and of mitrogen levels on corn yields in Lague valley.
			J. AGT. C. Univ. Puorto Mico. 42: HS-10 (Tell Crov Abstr., L.: 111).
172.	Veinmeyer, P.J., and Hendrickson, A.H.	1961	Response of a plant to coil mois- ture changes as shown by guayule. Elleardia, 30: 621-77.
177.	Venkateramen. S. H., end Subramenyam, P.	1963	Biomotric studies in sorghum: The relation of yield to other characters in Andropogan sorghum. Indian J. Estio. Soi., 3: 609-26.
176.	Vittum, M.T., Pook N.M., and Corruth, R.P.	1959	Response of sweet corn to irrigation, fortility lavel and spacing. N.Y. State acris. Exp. Sta. Bull 785 45.
			(<u>Polle & Porte.</u> , 22: 968).
	Violit, I	1961	The use of plastic mulches for forcing vegetables. (GZ). You. Metav. Zelin. Olomow Bull (Boils & Perts., 23: 1617).
	and the second second	*.	
176.	Voth, V., and Bringhargt, 2. 2.	1959	Polythene over strawberries.
			(Gited by Shedbolt, C.A. Mo.Coy., O.D., and Whiting, F.L., 1962, Milcardie, 32: 235-66).
177	Valleigh, C.H.,	1946	The integrated soil moisture stream upon a root system in alerge container of saline soil.

178.	Ayers, A.D.	and	1945	Growth and blochemical composition of bean plants conditioned by soil moisture tension and salt concentration. Planto Physiol., 20: 106-32.
179.	Wadleigh, C.M., Geuch, M.G.	and-	1948	Rate of leaf clongation as affected by the intensity of the total soil moieture stress. Plant physiol., 23: 485-95.
180.	Hegieted, C.C.	and	1946	Growth and rubber accumulation in guayule as conditioned by soil salinity and irrigation regime. U.S. Dep. Act. Bull. 223. (cited by Singh. R.N., 1960, Indian L. Actor. 4: 164-70).
181.	Veggonor, P.S.		1958	Protecting the plents from the cold. The principles and benefits of plastic shelters. Sonn. Ast. Exp. Sta. Dull., 614.
162.	Teggoner, T.B.,	et Q.	19 60	Flantic mulching, principles and benefits. Conn. Asr. Exp. Stn. Dull. 634. Colted by chadbolt, O.A. McCoy. O.D., and Whiting, F.L., 1962, Hilsardia, 32: 255-66).
103.	Vadteon, D.J.		1947	Am. Botany, 11: 41-76.
184.	Prench, S.A.V.	(d	1961	Competition within a wheat erop. Rep. Sothemstead Exp. Sta., 1960, Responden: 92-5.
185.	Seaver, J.E.		19 20	Root development in the grassland formation. Carnecie Inst. Feeh. Pub., 202. (cited by Kramer, P.J., 1949. Flent and soil water relationships. McOraw-Hill Book Co., Inc., New York).
186.			1922	Relation of hard pan to root penetration in the Great plains <u>Ecology</u> , 2: 237-49.

187.	Weaver, J.E., and Missel, W.J.	1930	Relation of increased water content and decreased acration to root development in hydrophytes. Plant physiol. : 2: 69-92.
185.	Yeaver, J.B., and Kromer, J.	1932	Root system of <u>Querous macrocarps</u> in relation to the invasion of prairie. Bot. Gaz., 94: 51-85.
169.	Wideton, R.A.	1912	Utah agric. Exp. Sta. Bull., 116. (Olted by Russel. E.W., 1961. Soil conditions and plant growth. Longmans, London).
190*	W1111a, W.O.	1957	Coil temperature, mulches and corn growth. Lown State Coll. J. Col. 1447. (Field Crop Abstr.: 11:1447.
191.	Wills, W.O., et al.	1957	Corn growth as affected by soil temperature and mulch. Agron J., 42: 323-8.
192.	Wollney, B.	1883	Forsehgablette Agr. Phys. 6:19. (cited by Baver, L.D., 1960, Soil Physis, Asia Rublishing House, Bombay).
193.	Youn, W.W.	1937	Development of roots and tops of young Delicious apple trees with different o lturel treatments in two soil types. Sebrusca Agr. Exp. 5ts. Res. Dull., Cited by Kremer, P.J., 1949, Plant & Soil Fater Relationships. McGrew-Hill Rook Co., Inc., New York).

APPENDICES

APPENDIX I

Height of plants at	0 days		Analysis o	f Varience
Source	D. P.	Si Si Si Si		
Replications	5	1181.14	236.23	
Main plot treatments	2	6643.01	3321.51	199.01**
Brror (1)	10	766.86	16.69	•
Sub plot treatment	' 3	54.68	18.23	
Hain plot x sub plot	6	542.96	90.49	1.62
Error (2)	45	2509.51	55.77	The same was also about the local special spec
Total	71	11608.16		

APPENDIX II

Number of leaves per	plent		Analysis of	Variance
Source				
Replications	5	4.19	0.84	
Mainplot treatments	8	2.15	1.13	2.46
Error (1)	10	4.63	0.46	
Sub plot treatments	3	1.23	0.41	1.95
Main plot x Sub plot	6	0.93	0.16	
Error (2)	45	9.23	0.21	
Total		22.36		· · · · · · · · · · · · · · · · · · ·

^{*} Significant at P : 0.05 level

^{**} Significant at P : 0.01 level

APPENDIX_III

Leaf area per plant	Analysis of Variance			
Source	D.F.		N. S.	2.
Replications	5	502475.97	100494.99	
Main plot treatments	2	11578.54	5789.27	
Error (1)	10	2127422.25	212742.23	٠,
Sub plot treatments	3	320445.19	106815.06	2.76
Main plot x sub plot	6	148956.26	24826.04	
Error (2)	46	1738575.07	38635.00	
Total	71	4849452.28		AND AND THE THE THE COST OF TH

APPENDIX IV

Number of roots per	plant	Ar	mlysis of	Variance
90tree	D.P.	8.8.	MrS.	
Replications	5	2063.86	412.77	
Main plot treatments	2	41.69	20,85	:
Error (1)	10	1633.96	163.89	
Sub plot treatments	3	263.63	87.84	2.19
Main plot x sub plot	6	188.58	31.43	
Error (2)	45	1851.88	41.16	
Total	71	6043.46		

APPENDIX V

Weight of roots per	plant		Analysis of Variance			
Source	D.F.	S. S.				
Replications	5	198.96	39.79			
Main plot treatments	2	4.48	2.24			
Error (1)	10	54. 06	5.41			
Sub plot treatments	3	15.19	5.06	1.17		
Mein plot x Sub plot	6	58.60	9.77	2.26		
Strop (5)	45	194.61	4.32	•		
Total	71	526.90				

APPENDIX VI

Length of earhead	Analysis of Variance			
Source	D.F.	9.8.		
Replications	5	4.71	0.94	•
Main plot treatments	8 .	3.34	1.67	5.76*
Error (1)	10	2.86	0.29	
Sub plot treatments	. 3	2.99	1.00	6.25**
Main plot x sub plot	6	1.18	0.20	1.25
Error (2)	45	7.19	0.16	
Total	71	28.27	100 and 100 an In 100 and 100	· · · · · · · · · · · · · · · · · · ·

APPENDIX VII

Breedth of earhead	Analysis o	f Variance		
Source	D.F.	5.S.		
Replications	5	3.6269	0.7254	,
Main plot treatments	8	0.3496	0.1748	1.10
Error (1)	10	1.5960	0 1596	
Sub plot treatments	3	0.9545	0.3182	4.40**
Main plot x sub plot	6	1.3398	0.2233	3.09*
Error (2)	45	3.2536	0.0723	
Total	71	11.1204		

AFPENDIX VIII

Dismeter of peduncle	Anelysis	of Variance		
Source	D. 7.	8.5.	M. S.	
Replications	5	0.0967	0.0193	. •
Hain plot treatments	2	0.0160	0.0080	2.96
Error (1)	10	0.0265	0.0027	
Sub plot treatments	3	0.0892	0.0297	14.14**
Hain plot x sub plot	6	0.0288	0.0040	1.90
Error (8)	45	0.0954	0.0021	
Total	71	0.3476		

APPENDIX IX

GRAIN YIELD			AMALYSIS	JP VARIANCE
Source		3.3. 	1.0.	
Replications	5	465.27	93.05	· .
Mein plot treatments	. 2	686.77	843.39	7.20
Error (1)	10	476.90	47.69	
Sub plot treatments	3	1873.50	624.50	17.59**
Hain plot x sub plot	6	398.00	65.38	1.87
Error (2)	45	1597.50	35.50	ante de service man de la como deste ante da la como deste ante de la como deste de la como de la c
70 tal	71	6497.94		等等等等等等的

APPENDIX X

STRAW YIELD			analysis	OF VARIANCE
Source	D.7.	5.5.	N.S.	
Replications	5	1951.83	390.37	· · · · · · · · · · · · · · · · · · ·
Hein plot treatments	2	433,32	216.66	4.14*
Error (1)	10	523.48	52.36	· · · · · · · · · · · · · · · · · · ·
Sub plot treatments		738.06	246.02	10.01**
Hain plot x sub plot	6	94.50	15.76	
Error (2)	45	1106.32	24.58	and the same time and a same time time and the same time and time
Total	72	4847.54		

APPENDIX XI

Fresh weight of weeds			Analysis	of Variance
Source	D.F.		M.G.	
Replications	6	8.70	1.74	
Main plot treatments	2	1634.26	817.13	833.81**
Error (1)	10	9,75	0.98	
Sub plot treatments	3	1084.70	361.67	188.32*
Hain plot x sub plot	6	159.78	26.63	13.87*
Error (8)	45	86.43	1.88	a
Total	71	2983.62	() () () () () () () () () () () () () (· (4) (4) (4) (4) (4) (4) (4) (4) (4) (4)
EFFOR (E)	***	-	基本 ()) () ((1)	i ga un air ar

APPENDIX XII

Grain	yield	1n	kilograms	per	acre
-------	-------	----	-----------	-----	------

Irrigation frequency, Mulches	1,	12	13	Mean
And the case that was been true for the case and see that one and the thic side the case the case	221.8	203.5	167.0	197.4
. M ₂	259.0	255.8	236.3	250.3
Ha	208.6	224.9	214.2	215.9
M ₄	239.5	238.2	209.2	228.9
Hean	232.2	230.6	206.7	

APPENDIX XIII

Straw yield in kilogram per acre

Irrigation fraquency/ Mulches	1,	12	13	Mean
	4510	5000	3758	4422
Ng	5637	5653	5392	5561
%3	4722	5000	4232	4651
Ng	2573	5228	4411	4051
Mesn	5020	5220	4448	

APPENDIX XIV

×

*******		Treetments	Mean plant height (in cmg)
		M ₁	166.86
,		. Ma	167.78
	•	N ₃	168.42
		M ₄	169. 23
· 神 爾· Bay· 明刊· 异	·	李智·李智·李哲·李哲·李哲·李明·李宗·	APPENDIX XV
tean	number	of leaves as	influenced by moisture regime
		2reatmonts	Mean number of leaves per plan
	,	1,	6.395
		12	6.714
	•	13	6.795
计和数据 對	nge com mant vande mane stiller offer:	神 3年 3年 3年 3年 3年 3年 3年 3年 3 年 3年 3年 3年 3年	APPROIX XVI
lean	number	of leaves as	influenced by mulches
		Treatments	Mean number of leaves per plan
pp ppp *******************************	医皮肤 医甲状腺 经收益 医甲基酚	Из	6.594
		Ma	6.853
		Ma	6.585

APPENDIX XVII

***************************************	Trentments	Hean leaf area per plant (in sq.cu
	11	1834.543
	12	1856.438
	13	1864.572
40 40 40 40 60		大沙 (1956) (1986)
ब्रोड़ गण तथे प्रकृ सके	· 如 《 · · · · · · · · · · · · · · · · ·	हों हमते पर्वत जाते हमा बहुए होड़ रेपेन जात बहुए होएं। मार्ग अर्था होंसे उससे होंसा ब्रेक्ट बंधी बहुए परिन कर बहुए हाईन प्रकार कर बहुए हाईन हाईन हाईन हाईन हाईन हाईन हाईन हाईन

real plas ber brant as	initianced by mitches
Treatments	Mean leaf area per plant(in sq.cmg)
X ₂	1766. 987
	1944.947
43	1844.647
H ₄	1860.796

 ∞ .

APPENDIX XIX

	THE TOTAL PROPERTY OF THE PROP							
Number	of roots	per	plant	8.5	infl	uenced	by	moisture regime
	Treetme	ots	ar ann ann ann air ùir 440 i Th' ann an ann air ann ann an	10 40 10 10 40 10 10 40 10	Mean	number	of	roots per plant
	11		,				44	.86
	I_2			•		تقديد والمارية	44	.1 9
	13						43	.01

APPENDIX XX

		*	irentma	nts		Acen	number	01	roote	por	plant	医安全
						,		42.	.29	•		
		,					* • • • • • • • • • • • • • • • • • • •	42.	. 98	¥ ′	,	100
	-				•			47.	22		•	•
		,			-			43.				* 4
					e de la companya de l							nije fina spir androgen i
•		NF 800 400 3	(A)	in (0) to us in		10 10 10 10 10 10 10 10 10 10 10 10 10 1	A C					
	,					PONDIX	121			•		· ·
	Weigh	t o	f roots	per	plant	es inf	luenced	by	moist	uro	regime	•
		***	Tron Time	***	the life was not the	-	velght	40 40 Mg N	THE OWN THE WATER		· ·	The district and the last is
	****	***		100 mm 100 100 100		新一种 种 种 种 种	ga en ing sab en ind in	100 gay 100 g		. 100 405 406 406	· · · · · · · · · · · · · · · · · · ·	THE 400 KP 100 MIN.
	,		11	· .				13.	, ,			, ,
			18		is entre		, 9	13.	.75		•	ه
i.		-	I		,		Same of the same o	13	.16			
. 5	***	***	***		· 秦 传染 朱 帝			h 40.90 40 f		*****	************************************	100 (N) (N) (N) (N)
	1.								,	•		,
					AP	PENDIX.	2332		٦,			
	Walsh	rt o	f roots	por	plent	es inf	Luonce:	i by	mulci	105	i	
()	***	***	Treatme		N 400 200 100 100 100	Jack See, water state, 45th See, 20th	weight	*****	(A) 100 A& 400 AW 2	· 有数 1000 · 多数 750	plant	(in g
V	********	-		E 100 MA MAR MAR MA	of not take that was not		C AND (MAX AND	6 M (8) (8)	and the track and the	****	· · · · · · · · · · · · · · · · · · ·	Kalendari Maria Maria Maria
						-		12	.84			
	٠	ę.	12		•			13	.77			
			- Sept.				*					

APPENDIX XXIII

	CONTRACTOR	
Breadth of earhead as in	fluenced by moisture regimes	** ** ** ** ** ** **
Treatments	Mean breadth of earheads (in	cus')
***	4.19	
Ž a	4.25	
73	4.08	, pier min gair gant spai sites pan st
· · · · · · · · · · · · · · · · · · ·	PPERDIX XXIV	
	influenced by moisture regimes	
Treatments	Hean diameter of peduncle (in cas)
, , , , , , , , , , , , , , , , , , ,	0.928	n thờ (1965) định (1960) (1964) (1967) (1967)
1	0.917	
I 3	0.892	
· · · · · · · · · · · · · · · · · · ·	· "我,我,我们是一个人,我们会有一个人,我们,我们会会会会会会会会会会会会会会会会会会会会会会会会会会会会会会会会会	y dan nay dan dan dan babi babi dan d
	APPENDIX XXV	
Analysis date of the so	12:	
A. Mechanical analysis:		
Coarse sand	36.8 per cent	
Fine sand	19.6	,
6 11 t	9. 9 u	
Clay	28.3	
B. Pore space	62.0	
C. Percolation rate	6.8 c.c/hour	
D. Moisture constants:		
Hygroscopic coef	fleient 4.58 per cent	
Water holding ea	pacity 61.40 "	
Moisture equival	ent 37.00 "	,

E. Mutriente:

Mitrogen	0.034 per cent
Total phosphoric acid	0.050 "
Available phosphoric acid	0.0238
Total potash	0.606 "
Available potash	0.531 "

APPERDIX XXVI

Noisture fluctuations - Treatment war (per cent on moisture free basis)

Serial No.	inemieta (s Two days after irrigation	One day prior to irrigation
1.	I ₁ M ₁	25.08	13.06
2.	W Ma	25.13	. 14.88
3.	" M3	24.96	15.56
4.	" Mg	25.06	16.07
5.	1 ₂ × ₁	24.61	9.32
6.	" Xg	25.32	10.04
7.	" Kg	23.02	11.87
8.	**	24.40	11.90
9.	13 N1	24.31	7.09
10.	" M ₂	25.04	7.83
11.	" Ma	24.81	10.56
12.	" Ha	24.26	10.65

APPENDIX XXVII

۴.

Temperature	fluctuat	ions un	ier the m	lches (on 18.5.	1962)
Treatment	8 AK	10 AH	12 Noon	2 24	4 24	6 PM
N ₁	26.75	30.5	34.0	36.9	32.5	29.50
H ₂	27.50	33.9	36.0	38.5	34.0	29.50
M	26.50	00. K	30.6	24.5	20.0	28.75

APPENDIX XXVIIX

Temperature	fluctuations	under	mulches	(Average	for f	B AM	emi
2 P** 1 X			•	· ·			

Trestment	8 AM	2 M
· · · · · · · · · · · · · · · · · · ·	######################################	Commission and the control was the second control of the commission and control of the control o
148	28.7	38.5
149	27.7	36.0
Ma	27.4	35.8

APPENDIX XXIX

Source	I	12	13
李子子 李子子 李子子 \$ \$ \$ \$ \$ \$ \$ \$ \$ \$ \$ \$ \$ \$ 	t dans jinga labah ladar dansa tantu labah dalam sta	医白细胞 化甲基甲基甲基甲基甲基甲基甲甲基甲基甲甲甲甲甲甲甲甲甲甲甲甲甲甲甲甲甲甲甲甲	ph. Spil. Still. State _{Color} And Valle Apple 18th Still. NO. Still. State 18th An
Irrigations prior to laying of mulches	13	13	
Irrigation after laying of mulches	33	18	9
Rainfall	6.14	6.14	6.14
nan cana an	58.14	37.14	28.14

ILLUSTRATIONS

PLATE I

Effect of treatments on the yield of grain

- In Irrigation once in seven days
- I2 Irrigation once in fourteen days
- I3 Irrigation once in twentyone days
- M1 No mulch (control)
- M2 Soil mulch
- M3 Trash mulch
- M4 Polythene mulch

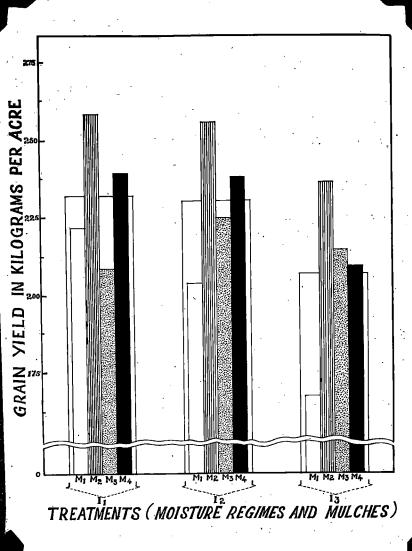


PLATE II

Effect of treatments on the viold of stray

- I Irrigation once in seven days
- Is Irrigation once in fourteen days
- I3 Irrigation once in twentyone days
- M1 No mulch (control)
- M₂ Soil aulch
- H3 Trash mulch
- Me Folythene mulch

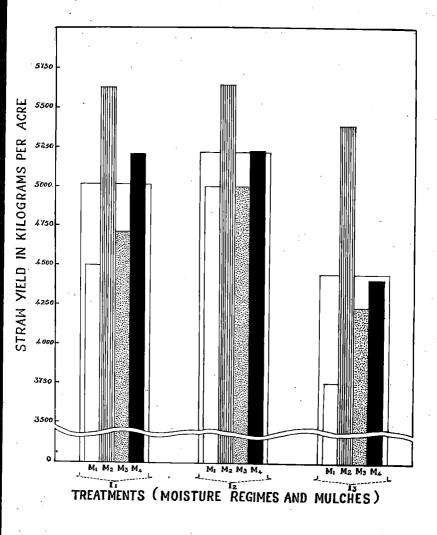


PLATE III

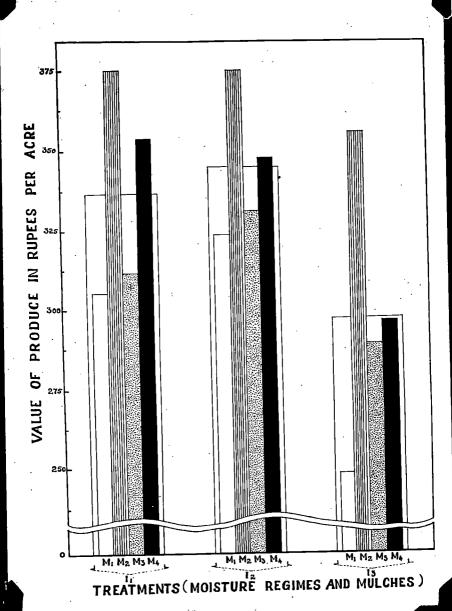
Comparison between the values of the produce

11	Irrigation once in seven days
12	Irrigation once in fourteen days
I ₃	Irrigation once in twentyone days
и ₁	Ho mulch (control)

M₂ Soil mulch

Ma Trash mulch

Mg Folythene mulch



FLATE IV

Comparison of cost of treatments over common cultivation expenses

- In Irrigation once in seven days
- In Irrigation once in fourteen days
- Is Irrigation once in twentyone days
- Ma Mo mulea (control)
- Ma Coll mulch
- Ma Irash mulch
- Ma Folythene mulch

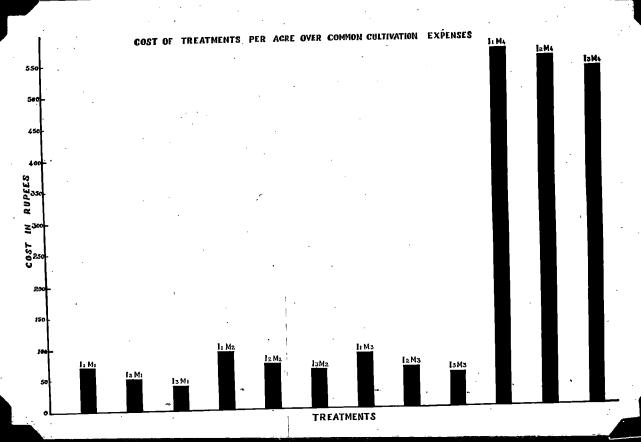


PLATE V

Economics of treatments

- I Irrigation once in seven days
- I2 Irrigation once in fourteen days
- I3 Irrigation once in twentyone days
- 81 No mulch (control)
- M₂ Soil mulch
- M₃ Tresh mulch
- Ma Polythene mulch

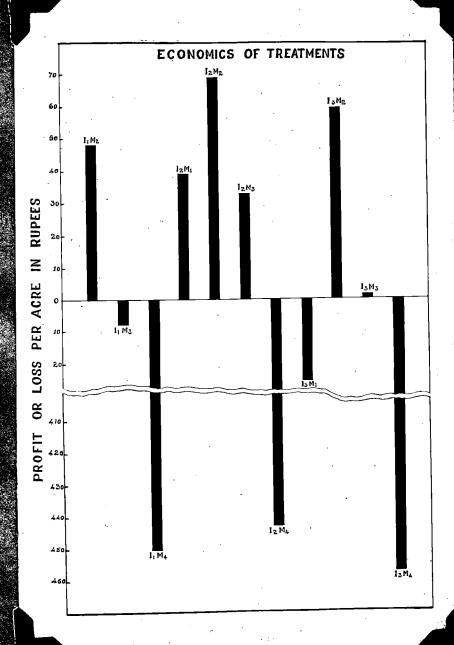
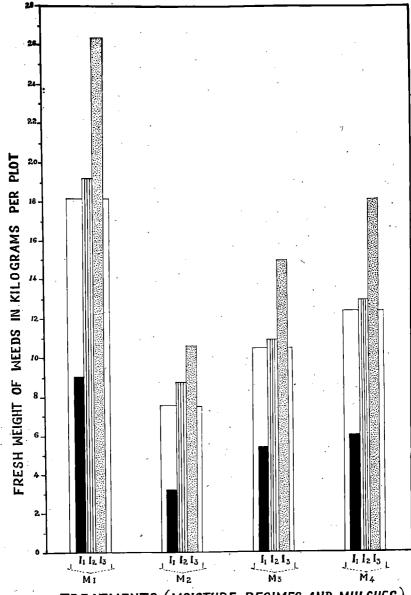


PLATE VI

Effect of treatments on weed growth

- In Irrigation once in seven days
- 12 Irrigation once in fourteen days
- 13 Irrigation in twentyone days
- My No mulch (control)
- No Soil mulch
- Na Trash mulch
- M4 Polythene mulch



(MOISTURE REGIMES AND MULCHES)