CROP WEATHER RELATIONSHIP STUDIES IN BITTER GOURD

By P. LINCY DAVIS

THESIS

Submitted in partial fulfilment of the requirements for the degree of

Master of Science in Agriculture

Faculty of Agriculture Kerala Agricultural University

Department of Agricultural Meteorology COLLEGE OF HORTICULTURE Vellanikkara - Thrissur 1996

DECLARATION

I hereby declare that the thesis entitled 'Crop weather relationship studies in bitter gourd' is a bonafide record of research work done by me during the course of research and that the thesis has not previously formed the basis for the award to me of any degree, diploma, fellowship, associateship or other similar title of any other university or society

Vellanikkara

A AMARANA P LINCY DAVIS

CERTIFICATE

Certified that the thesis entitled 'Crop weather relationship studies in bitter gourd is a record of research work done independently by Miss P I inty Davis, under my guidance and supervision and that it has not previously formed he basis for the award of any degree, fellowship or associateship to her

> لمريك Dr P Balakrishna Pillai Professor of Agrometeorology Chairinan Advisory Committee

CERTIFICATE

We, the undersigned members of the Advisory Committee of Miss P Lincy Davis, a candidate for the degree of Master of Science in Agriculture with major in Agricultural Meteorology, agree that the thesis entitled Crop weather relationship studies in bitter gourd' may be submitted by Miss P Lincy Davis in partial fulfilment of the requirement, for the degree

R. /

Dr P Balakrishna Pillai (Advisor and Chairman)

All S. Qui

Dr A V R Kesava Rao (Member)

Dr D Sitarama Rao (Member)

LXTERNAL EXAMINER

ACKNOWLEDGEMENT

I express my unreserved gratitude to Dr P Balakrishna Pillai, Associate Director (Academic) and Head of Department of Agricultural Meteorology, Kerala Agricultural University, Chairman of my Advisory Committee for his valuable suggestions, constructive criticism, constant encouragement and unfailing help throughout the period of this investigation and preparation of the manuscript

I am deeply obliged to Dr A V R Kesava Rao, Assistant Professor, Department of Agricultural Meteorology, who was ever ready to extend his help and assistance at every stage of this investigation and preparation of the thesis inspite of his busy schedule

I am extremely thankful to Dr S Rajan, Head of the Department of Olericulture, for the help rendered throughout the investigation and preparation of the manuscript

I extend my sincere thanks to **Dr D Sita Rama Rao**, Associate Professor, Department of Entomology for the valuable guidance and suggestions rendered throughout the period of this investigation

I am extremely indebted to Sri V K G Unnithan, Associate professor Department of Agricultural Statistics for his valuable guidance

I am very much grateful to all the staff members of the Department of Agricultural Meteorology for their sincere and whole hearted cooperation, through out I would like to mention in particular the help rendered by Dr Lalitha Bai Assistant Professor, Department of Agricultural Meteorology It is with immense pleasure that I thank all my friends each of who has contributed in some way or the other towards the completion of this work. In this context, I would like to specially thank Mercykutty, M J, Savitha, A R, Haseena Bhaskar, Preethi Ramachandran, Deepa Sukumar, Ajith, K, Harikrishnan and Vimal who have contributed in no small measure to the success of this venture

My sincere thanks are due to the labourers of the College of Horticulture, Vellamkkara Thanks are specially due to Mrs Janaki, whose tireless effort during all stages of the field work, deserved separate mention

With gratitude and affection, I recall the boundless affection, warm blessings and incessant encouragement and support given to me by my beloved parents, sister and brothers for helping me to complete this study

I gratefully acknowledge the award of ICAR Junior Fellowship during the period of my study

My sincere thanks are due to Sri Joy for neat typing of the manuscript

Last but not the least, I bow my head before God Almighty for all the blessings showered on me

P Lincy Davis

To my parents

CONTENTS

Page No

| I | INTRODUCTION | 1 |
|-----|------------------------|----|
| П | REVIEW OF LITERATURE | 3 |
| III | MATERIALS AND METHODS | 31 |
| IV | RESULTS AND DISCUSSION | 39 |
| v | SUMMARY | 67 |
| | RI FERENCES | |
| | APPENDICES | |
| | ABSTRAC | |

LIST OF TABLES

| Table No | Tıtle | Page No |
|----------|--|------------|
| 1 | Mean monthly weather parameters for the crop growth period | 30 |
| 2 | Effect of date of sowing on length of vine at 30th, 45th and 60th days after sowing | 4 u |
| 3 | Effect of date of sowing on node at which first female flower was produced and the days to picking maturity | 4~ |
| 4 | Effect of date of sowing on frequency of female flower emergence | ÷ 4 |
| 5 | Effect of date of sowing on number of female flowers and male flowers per plant and sex ratio | <u>4</u> 5 |
| 6 | Effect of date of sowing on number of fruits per plant and percentage of fruit set | 41 |
| 7 | Effect of date of sowmg on length, girth and weight of fruit | 49 |
| 8 | Effect of date of sowmg on yield in kg/plant and t ha 1 | _ 0 |
| 9 | Correlation coefficients between yield characters and weather parameters | 12 |
| 10 | Correlation coefficients between number of female flowers and weather parameters | › ن |
| 11 | Actual and estimated yield in t ha ⁻¹ | is 4 |
| 12 | Effect of date of sowing on incidence of pests | 56 |
| 13 | Effect of date of sowmg on incidence of dieseases | 57 |
| 14 | Mean meteorological parameters prevailed during vegetative and reproductive phases of bitter gourd | 6 () |

LIST OF FIGURES

| Lig No | Title |
|--------|---|
| 1 | l ayout plan |
| 2 | Weather condition during the crop period |
| 3 | Effect of date et sowing on vine length on 30 45 and 60 DAS |
| 4 | Effect of dire of sowing on days to maturity |
| 5 | Effect of date of sowing on sex ratio |
| 6 | Lffect of date of sowing on fruit set |
| 7 | Effect of date of sowing on fruit characters |
| 8 | Effect of date of sowing on yield |
| 9 | Actual ind estimated yield |
| 10 | Effect of date of sowing on the incidence of pests |
| 11 | Lttect of date of sowing on the incidence of diseases |

LIST OF PLATES

Plate No

Title

| 1 | Experimental field |
|---|--------------------------|
| 2 | October sown crop |
| 3 | January sown crop |
| 4 | Fruits October sown crop |

Introduction

IN FRODUCTION

Bitter gouid (Momordica charantia L) is one of the most important cucurbitaceous vegetables cultivated in Kerala. The importance of this vegetable has long been accepted on account of its high nutritive value, unique medicinal properties and consumer preference.

Bi r gourd is rich in Vitamin C (88 mg) Carbohydrate (4.2.g) Protein (1.6.g) Carotene (120 μ g) and iron (1.8 mg. It is characterized by the bitter principle cucurb tacins. The fruits and leaves are used in various indigenous medicines and it finds — important place in the field of diabetic patients. The tender fruits are used in various preparations like pickles curries and fries. The cultivation of this crop is highly remunerative and hence is gaining popularity among the vegetable growers.

A major problem towards productivity increase is the reaction of crop to the varying agroclimatic situations. The yield response is very sensitive to the changing weather parameters that exist in different seasons peculiar to these agroclimatic regions.

The growth and yield of bitter gourd and the incidence of pest and diseases vary greatly with the weather conditions that prevail during the growing season A combination of temperature sunshine duration humidity etc determines the growth period crop performance and productivity. The effect of meteorological parameters on the crop car be studice by varying the sowing dates so that an optimum date of sowing can be arrived at Sowing date is a nonmonitory input and earlier research works have shown that by sowing the crop at correct time the growth and yield of the crop can be enhanced with no extra effort on the part of farmer. Besides occurrence of pest and diseases can be controlled to a certain extent

It was reported by many agronomists that bitter ourd yielded higher during the north east monsoon season as compared to other seasons of the year However no information is available with regard to the performance of the crop during different months of South West and Summer seasons. With this in mind twelve sowing dates were screened for one year in the present investigation

In view of these situations, the present investigation was undertaken with the following objectives

- 1 To study the effect weather parameters on growth and yield of bitter gourd
- 2 To arrive at an optimum time of sowing to realise maximum yield of bitter gourd
- 3 To study the effect of weather parameters on the incidence of major pests and diseases of bitter gourd
- 4 To correlate the meteorological parameters to the phenological stages and yield of the crop
- 5 To prepare crop weather models

1 1

Review of Rilerature

REVIEW OF LIFLKAFURE

2.1 Effect of date of sowing on growth and yield

Surlekov and Ivanov (1969) reported that cucumber sown in April produced plants with the largest number of fruits the highest mean fruit weight the greatest seed number and weight Kartalov (1970) conducted some tests to establish appropriate dates for sowing and planting cucumber cultivars for hot bed production. He found that the highest yield wall obtained with the earliest sowing and planting dates viz 17th January and 22nd February respectively.

Kmiecik and Lisiewska (1981) from a three year trial with cucumber sown in field in early or late May or early June, observed that the average yield of commercial and processing cucumbers were the highest with the earliest date of sowing

Schroder and Drews (1982) concluded that in cucumoer date of planting generally controlled the earliness of the harvest. The total yields however, were little affected by the planting date

Khuiste (1983) reported that the highest total yield was produced by melons prown under tunnel by planting on pril 10th (25 36 t ha 1) or by direct sowing on 1st April (23 63 t ha 1) Delayed sowing or planting reduced yield

Desai and Patil (1984) reported that the vinc girth of water melon was the lowest when sown on 20th November while the 20th January sowing produced vine with maximum girth. The length of vine was significantly reduced at 20th January sowing. The number of leaves were highest with vines of 30th December sowing The water requirement mercused as sowing dates proceeded from 20th November to 10th February ie 350 to 520 mm respectively. He fearid that the highest fruit number per hectare and the highest yield per hectare were obtained when the sowing was done on 30th December and 20th January. The yield was the lowest in 20th November sowing.

Asiegbu (1985) investigated the influence of planting date on growth and productive life of fluted pumpkin sown on May June and August. It was found that seedling emergence—as the lowest with August sowing. Plant growth and yield parameters were better for earlier.

Desai and Patil (1985) studied the effect of date of sowing on the expression of sex ratio and yield contributing parameters of water melon (cv. Sugar Baby) and reported that male female sex ratio was the lowest in plants sown on the earliest date (3.86) and the highest (8.48) in those sown on the latest date 20th. The yield was the highest in plants sown on December 30th and Janua y 20th.

Jacob (1986) studied the effect of dite of sowing on growth and yield of bitter gourd variety Priya and found that bitter gourd can be raised successfully in summer season by sowing on December 1st. Snake gourd sown on November 16th produced the highest yield (Thankamani 1987). Mohammed and Mohammed (1987) obtained the highest total yield for squash plant when sown on March 1st.

Bruyn and Sande (1988) in a glass house trial using cucumber (cv Corona) planted on 15th July 24th July 12th August or 25th August reported that earlier planting bave the highest total yield (upto 17.6 kg/m²). Each week s delay in planting resulted in yield loss of 1.7 kg/m^2 Alvarez (1989) showed that musk melon sown in January February March and April achieved higher teminization rate than plants sown in May June and July Plants sown in September. October and November did not produce any pistillate flowers, whereas in plants sown in December, the eminization rate was intermediate

Wawrzyniak (1988) found that the highest yield of short cucumbers (1514.0 kg/100 m²) was obtained when the seedlings were planted out during the tirst half of M irch

Macda Martinez (1989) from an experiment on cucumber sown in summer/satumn (August to October) and winter (November to March) found out that both seasons gave equal yield of 10.11 kg/m². The length of the growing period increased from 90 days in summer/autumn to 150 days in winter.

Moglashan and Fielding (1990) carried out three experiments on musk melon cultivars plantce at monthly intervals from 15th November 1986 to 15th January 1987 5th January 1988 to 5th March 1988 and on 12th March 1989 Highest yield was obtained with November planting in the first trial and the January planting in the second trial

Tams (1990) working with cucumber sown on 14 or 21 March found that cumulative yields and average fruit weight were the highest with the younger (later sown) plants on which all stem fruits were retained

Vegter (1990) from an experiment on cucumber with four date of plant mg and three temperature regime concluded that the higher temperature regime chanced carly flowering and fruiting of older plants but with younger plants the time of flowering and early yields were little affected. By the end of harvest however the temperature regime made little difference to yield/m² fruit numbers or iverage fruit weight.

Campiothi *et al* (1991) reported that for cucumber cultivars the mean fruit weight and the number of fruits/plant were much lower in the autumn than in the spring season

Palumbo *et al* (1991) investigated the effect of summer squash (*Cucurbita pepo*) planting dates on the seasonal abundance of *Anasa tristis* populations and fruit yields. Significantly higher adult population densities developed on older larger plants containing higher numbers of leaves than on younger plants with fewer leaves. Regardless of planting date. *Anasa tristis* was abund int on plants during flowering and fruit set.

Benzioni *et al* (1991) observed that in *Cucumber metuliferus* optional germination was between 20°C and 35 C. Germination was delayed at 12°C totally inhibited at 8°C and greatly inhibited above 25°C. Plants sown in mid March set fruit in mid May and gave a higher yield of export quality fruits than plants sown in mid April which set fruits normally but produced a large proportion of small (< 200 g) truits. Plants sown in June did not flower until October. Plants sown in a green house on three dates in October and November developed very slowly during the cold months and had chlorotic leaves. However, growth and development resumed in the spring and high yields (46 4 64 0 t/ha) were eventually achieved.

Three cultivars of *Cucumus melo* var reticulatus Laguna Easy Rider and Durango were evaluated for time and sum of degree days required for fruit maturity following field plantings in February and March Results indicated that fruit maturity was insensitive to large differences in temperature regardless of cultivar (Dunlop and Maas, 1991)

I yutova and Kamontseva (1992) working with cucumber sown in December and January, found that the early and total yields in terms of number of fruits/plant k plant and g/ha were the highest with December sowing

Walerer (1993) planted musk melons (cv Earliswect) in the field on 15th May (very early) 24th May (early) and 4th June (recommended date) in 1990 and 1991. It as found that early planting increased fruit yield in row covers were used while late planting was best in no cover treatments.

Mulkey and Talbot (1993) reported that April sowing produced Zucchini summer squash with highest yield

A wangbog *et al* (1995) from an experiment on pumpkin (*Cucurbita moschata* Duch) found that May was the best planting time for the production of ripe truits

2.2 Effect of environmental factors

2.2.1 L'emperature

Miller and Ries (1958) found that low temperature (60° C) caused an increase in the length to diameter ratio of pickling circumber fruits. Plants grown at 70 Γ night temperature produced more fruits at the 11 hour day than at the 15 hour

day while at 50 a night temperature plants produced more fruits under long day conditions

Foki (1978) concluded that night temperature should be maintained at 16 C for 4 hours from 17 00 to 21 00 hours in the evening followed ity lower temperature of 10° C to 12° C for the remaining night. This temperature regime increased the cuclimber yield by 12 per cent as compared with those of the conventional cultivation for night and day temperatures.

Research findings of Vooran and Challa (1978) indicated that in cucumber the date of first harvest was strongly affected by planting date and night temperature. Nandpuri and Lal (1978) reported that in a two year trial with eight muskmelon cultivars the March planted crop took significantly fewer days to ripen than the November planted crop.

Buttrose and Sedgley (1978) found that increase in temperature above 25 C resulted in longer mam shoot ind prolific lateral growth in watermelon. Toki (1)78) observed that in cucumber translocation and respiration were greatly affected by the night temperature.

Drews *et al* (1980) found that in cucumber low night temperature $(16^{\circ}C)$ resulted in yield increase but the start of yielding was delayed. High temperature (23 C) caused earlier bearing, but because of earlier planting the total yield was decreased. This was supported by Vooren (1980) and according to him increasing night temperature from 12 20°C delayed maturity in cucumber. At the same time an increase in day temperature from 20 26°C also sholed a similar response. Heij (1981) reported that both increase in temperature and delay in

planting promoted carliness of fruit production is cucumber. He reported that stem clongation rate increased with rise in temperature.

Slack and Hand (1981) reported hat the early fruit yield of cucumber rose with increasing night temperatule upto 23 $^{\circ}$ C but showed no increase at day temperature above 22 C. After 20 weeks of picking, the highest cumulative fruit yield was obtained at a night temperature of 20 $^{\circ}$ C and a day temperature of 22 $^{\circ}$ C

Cantliffe (1981) studied the alteration of sex expression in cucumber due to changes in temperature light intensity and photoperiod. He found that temperature influenced sex expression more than light intensity or photoperiod. Lint and Heij (1982) observed that lower night temperature resulted in higher flower abortion in glass is use cucumber.

I int and Heij (1982) with four plantings of glass house cucum¹ r grown at three night temperatures observed that the number of nodes per stem increased with lower night temperature. The relation is asymptotic towards full suppression of elongation near 11° C. With later planting dates internodes were longer

Hey and Lint (1982) working with cucumber seedlings pl nted in the green house on 13th or 27th December or 10th or 24th January and grown at 21 27 C day temperature and 12 C 16° C 20° C night temperature found that the later planting produced more fruits than early planting. Night temperature had only a slight effect on fill number per stem, but there was an optimum near 16° C

Uffelen (1982) suggested that plants grown with a 25° C/17 $^{\circ}$ C day night temperature regime gave 11 per cent higher average fruit weight than those grown at a constant temperature of 21 C. Heissner and Drews (1985) in studies on yield increase in green house cucumber in relation to temperature conditions found that neither planting date nor night temperature (11°C, 14°C 17°C) affected the total yield but both affected carliness

Klapwijk (1987) studied the relationship between glass house temperature and the initiation and growth of leaves and fruits. He reported that growth is negligible at 15° C but is greatly accelerated at temperature upto and above 30° C provided moisture is adequat. Photosynthesis, however, is maximum at about 20° C

Experiment with the cucumber hybrid (cv TSKGA 77) showed that the temperature requirement in the post transplanting period varied with the growth stage. Upto mass flowering day air temperature of 20°C 30°C night air temperature not below 12°C and soil temperature not below 17°C were required. During flowering and fruiting in natural light optimal day night and ground temperature combination were 25° 27°C 15° 18°C and 17°C and 25° 27°C 12°C and 25°C respectively (Palkin 1987).

Dunlap (1988) examined the germination rate and final germination percentage of four cultivars of *Cucumis melon* in response to incubation temperature of 2(-C-26) (and 32°) (and found that germination of cultivar TAM Uvalde was constantly slow at 20° (C-26° (and 32°) C

Uffelen (1988) in a glass house trial comparing the effect of different temperature regimes on cucumber revealed that raising the aver i = 24 hour temperature by 1°C advanced harvest by 4 days when the rise was due to a higher night

temperature. However when the rise was due to an increase in day temperature harvest was advanced 'y 12 days. A relatively high day temperature also increased plant vigour and there were fewer female flowers in the leaf axil thus reducing the number of fruitlets to be thinned.

Malinina and Alekseeva (1988) carried out experiments on the germination of melon seeds at fluctuating imperatures of $28/20^{\circ}$ C $20/10^{\circ}$ C $15/5^{\circ}$ C and $35/5^{\circ}$ C. It was observed that temperatures of $15/5^{\circ}$ C proved best for preliminary evaluation of resistance to low temperatures.

Uffclen and Van (1989) compared the effects of different day/night tomperature regimes of 26/18 5°C 23/20°C and 18/22 5°C on cucumbers ev-Venture. He found that plant growth (elongation) was markedly affected by temperature differences and at the highest day temperature plants reach. I the top of the wire (about 2.2 m) in 34 days compared with 56 days at the lowest day temperature. Corresponding leaf numbers/plant vari. I between 16.7 and 25.8 to the top of the wire. Leif and fruit colour was much darker at high day temperatures. Fruit numbers/plant we highest with regimes of 23/20° or 21/21°. The time of harvest was a lvanced and shelf life was improved at the highest day temperature, but average fruit weight was the lowest with this regime.

Growth of peas radish and spinach was significantly reduced by soil temperature < 10 C. It was limited in bean cucumber egg plant sweet pepper and watermelon when soil temperatures were maintained in the 16.7.18.9°C temperature or lower (Wilcox and Pfeiffer 1990).

Ying and Li (1990) conducted experiments on four cucumber cultivars and observed that low night temperatures help to enhance female flower production

Marcelis (1990) from an experiment on cucumber cv Corona observed that fruits grown at an average temperature of 17 6°C were only 0.8 cm longer than those grown at 23 6°C. Fruit growth duration was 19.6 days and 11.9 days respectively at lower and there temperature. It was also observed that fruit dry matter content was 3.3 and 2.9 per cent respectively at the lower and higher temperatures

In melon cv Earl s Favorite Winter No 3, root zone warming to 25°C increased total dry matter production, tissue content of N P and K and the proportion of protein N to total N (Takano, 1991)

Shi et al (1991) conducted experiments in green house plants at 25 to 35° C. The highest net photosynthetic rate was recorded at 30° C when plants were at an early growth stage and at 35° C during the mid-late growth stage. Evapotranspiration was highest at 30 to 35° C when stomatal resistance was the lowest. Fruits received the larges quantity of assimilates at 30° C whereas at 35° C the largest quantity of assimilates was distributed to vegetative parts.

Bulder *et al* (1991) conducted experiments on three cucumber cultivars and observed that growth at low root temperature was inversely related with the sterol/phospholipid ratio

Markovskaya and Sysoeva (1991) reported that temperature influence dry matter distribution between stem (hypocotyl) and root

Kapitsminadi *et al* (1991) conducted experiments on four cucumber (*Cucumis sativus*) and found that the number of days from solving to seedling emergence decreased with increasing temperature

Milotay *et al* (1991) studied the germinating capacity of seeds of 15 cultivars at constant and fluctuating temperatures ranging from 15 to 25° C. At 17° C significant differences were found in the kermination percentage and radicle k with Germinating capacity decreased drastically with ter berature. Uniform germination could be expected above 17° C and therefore early sowing in cold soil should be avoided.

Krug and Liebig (1991) conducted a trial to investigate the effect of soil temperature on cucumber evolves. From the results, the optimum soil temperature recommended for the 1st (1 week after planting), 2nd (until anthesis) and 3rd (until harvesting) growth phases are 24–16-18 and 15-18°C, respectively and the minimum recommended temperatures for the three phases are 16–14-16 and 12-14°C respectively.

Ryloki and Alom (1991) conducted studies on Parthenocarpic fruit set and development in cucurbitaceae under protected cultivation in mild winter climate. They observed that the percentage fruit set at night temperature of 8 10° C was much higher than that at 18 20° C. At the lower temperatures fruits were seedless and deformed whereas at 18 20° they were well shaped and contained approximately 150 seeds/truit Schaffer *et al* (1991) suggested that premature leaf chlorosis in winter grown cucumber plants hay be caused by starch accumulation in the chloroplast as a result of the inhibition of starch and soluble sugar export from the leaf by low temperatures

Huyskens *et al* (1992) observed that germination of *Momordica charantia* (Karela) was optimum at temperatures between 25° and 35°C and inhibited at 8°C 12°C 40°C and 45°C. It was also reported that more female flowers were being produced in Spring Summer under long days and high temperatures than in Autumn Winter under short days and low temperatures.

Grimstau and Frimanslund (1993) studied the effect of different day and night temperature regimes on green house cucumber ev Farbiola. An increase in Average Day Temperature (ADT) and Difference in day and night temperature (DIF) increased internode length. However, increasing the ADT by only raising the day temperature affected the internode elongation more than an equivalent rise in day and night temperatures. An increase in negative values of DIF (ie, lower day temperatures) reduced the number of flower buds to a greater extent than an increase in positive values of DIF. The optimum temperature for the seedling development phase based on the earliest harvest date and the early yield, was approximately 25° C. Raising the ADF from 15° C to 25° C delayed the earliest harvest date by 1.6 days per 1° C and increased the average total yield during the first 8 weeks after transplanting by 0.54 kg m 2° C 1

Marcelis (1993) working with cucumber cv. Corona observed that fruit development was closely related to the sum of temperatures after anthesis. When truit growth was not constrained by assimilate supply a decrease in the growing period due to increasing temperature was more than compensated for by a marked increase in growth rate, resulting in increased final fruit weight. High temperature (27.5°) had a great effect on fruit growth rate at later stages of development

Marcelis (1993) conducted studies with cucumber cv Corona, grown at 18°C or 25°C and wi⁻¹ four intensities of fruit removal. He found that fruit dry matter percentage decreased as the number of fruits on a plant increased and was higher at 25°C than at 18°C. The higher temperature increase, fruit fresh weight/plant but had little effect on fruit dry weight/plant.

Kusmetsov *et al* (1993) studied changes in the level of chloroplast transcript in pumpkin cotyledons during heat shock and concluded that increasing the temperature to 46.48 °C induced a sharp decrease in transcript levels which correlated with plant damage

Cornillon and Obeid (1993) reported that at low root temperatures the influence of substrate phosphorus concentration is marked by low temperature

Kim *et al* (1994) studied the influence of growth temperature on parthenocarpic fruit set in a late parthenocarpy type cucamber. He observed that a low growing temperature (15°C) resulted in the highest average rate of parthenocarpic fruit set 78 per cent at all growth stages. The rate was below 50 per cent at 20 25 and 30°C.

Marcelis (1994) studied the effect of temperature on fruit shape on cucumber cv. Corona and revealed that at 25°C the length circumference ratio increased until four days after anthesis and declined thereafter. Increasing the

temperature hastened fruit development but when the ¹ ngth, circumference ratio was plotted against the temperature sum, the effects of temperature on the ratio were only small

Root dry weight leaf area and leaf concentrations of most nutrient elements were all reduced as the root temper ture was raised to 35° C and to 38° C in particular Du (1994) suggested that disturbance of carbohydrate metabolism in the root is a primary factor responsible for the growth inhibition and dysfunctions of cucumber roots grown at supraoptimal root temperature

Du (1994) studied photosynthate translocation and metabolism in cucumber roots held at supraoptimal temperature. Translocation of ${}^{14}C$ photo synthates to the roots was faster at 38°C than at 25°C. However, the amounts of ${}^{14}C$ accumulated per unit Jry weight of root tissue did not increase, because of increased carbon loss by respiration of the roots at 38°C. At 38°C more ${}^{14}C$ was allocated to soluble carbon than to insc uble carbon while the reverse was the case at 25°C.

Choi *et al* (1994) from an experiment on cucumber opined that a temperature of 22°C a \pm 12°C resulted in the highest and lowest concentrations of NO₃, H₂PO₄ K⁺ and Ca²⁺ in the xylem sap respectively. The photosynthesis and transpiration were significantly lower at 12°C than at 22°C or 32 C

Markovsak wa (1994) observed that the optimum day and night temperature range for cucumber seedlings (cv. Alma Atinskii) was from 28 to $32\degree$ C

2.2.2 Effect of temperature radiation and light

Tiedjens (1928) succeeded in materially changing the ratio of staminate to pistillate flowers in cucumber by varying the amount of light to which the plants were exposed. Under reduced light intensity and shorter light duration, the ratio of pistillate to staminate flowers tended to increase.

Edmond (1930) working with cucumber Extra Long White Spine noted that seasonal v ations in sex expression of cucumber could be attributed to changes in day length. He found that plants grown from June 27th to September 6th had 154.4 male flowers against 7.3 female flowers per plant, from December 15th to April 15th the count was 0.67 females and 92.67 males and from February 17th to May 25th 1.67 males and 134 females. Whitaker (1931) concluded that environmental control of sex expression in cultivated cucumber may be possible. Scott (1933) laid out a trial with 3 varieties of bush pumpkins planted throughout the growing season ie. May 9th June 8th, July 6th, August 3rd and August 31st. But the data showed no consistent variation in the average sex ratios.

Danielson (1944) conducted experiments with cucumber grown in contracted diurnal photoperiods of 8 and 12 hours. He found that the quantitative measurements of stem leaf and root growth, as well as chemical composition showed vegetative responses peculiar to each day length. Stem elongation was retarded in 16 hour day lengths while maximum stem elongation occurred in the 8 hour day length. In contrast to this Hall (1949) reported that in cucumber stem length of long day plants was greater than that of short day plants. Long day plants consistently accumulated greater fresh and dry weight than short day plants. He also found that maximum staminate flower production on the basis of total number of flowers produced occurred in the 8 hour day.

Hall (1949) found that the peak of flower production occurred 15 days earlier in cucumber treated with short days and about 50 per cent more flowers were formed in short day than in long day plants

Nitch *et al* (1952) observed that high temperatures and long days tended to keep the vines in the male phase, whereas low temperature and short days speeded up the development, so that the female phase was reached after a much smaller number of nodes. The production of female flowers rapidly became 100 per cent and the size of the ovaries increased before full bloom until a parthenocarpic fruit was produced thus representing the ultimate product in the feminisation process. The position of the first female flower on the vine depended on day length and night temperatures.

Ito and Saito (1957) noted that short days and low night temperature favoured pistillate flower formation and long days and high night temperature favoured staminate mower formation in cucumber. Niller and Ries (1958) found that low temperature ($60^{\circ}\Gamma$) increased the length to diameter ratio of pickling cucumber fruits. Plants grown at $70^{\circ}\Gamma$ (night temperature) produced more fruits at the 11 hour day than at the 15 hour day. While at $60^{\circ}\Gamma$ (night temperature) plants produced more fruits under long day conditions.

Venketram (1963) found that lesser light duration was more conducive for the female phase in snake gourd. An interesting observation linked with the sex ratio was made by him with reference to the node at which the first female flower was borne. This node number was observed to be an index of the sex ratios in that the lower the node number, the higher was the female/male ratio. This trend was observed practically in all the treatments tried.

Matsuo (1968) reported that although low temperature and short day length usually induce female flower differentiation in cucumber, some varieties appeared to be insensitive. This view was supported by Fakushima *et al.* (1968). They showed that cultivars belonging to the South Chinese variety complex were sensitive to low temperatures and short days, whereas these belonging to the North Chinese and European variety complexes were sensitive to low temperature but insensitive to day length

Buttrose and Sedgley (1978) found that in water melon, increasing light intensity and day length promoted lateral growth, whereas main shoots were less affected

Drews (1979) observed the fruit < t and development in cucumbers (cv Trix) from February to July and found that small fruits gained 25 30 g fresh weight per day Daily growth in length and width varied between 20-30 mm and 2 5 3 5 mm respectively. Increase in light intensity and air temperature reduced the period of fruit development from 25 to 13 days. Low night air temperatures enhanced truitset, whereas high air temperatures at low relative humidity encouraged fruit drop. About 30 per cent of female flowers (135 flowers per plant) developed into marketabl. fruits Utfclen (1982) observed that cucumber with a $25^{\circ}/17^{\circ}C$ day/night temperature regime and a 12 hour day length grew faster and flowered and cropped earlier th n those grown at a constant temperature of $21^{\circ}C$

Rictze and Wiebe (1987) reported at for cucumber cold temperature during light periods caused necrosis or death of the youngest leaves whereas cold temperature in the dark caused chlorosis only in the interveinal region of older leaves

In cucumber, efficiency of assimilated CO_2 conversion into dry matter depended on temperature and photoperiod (Kuree *et al*, 1989) Wacquant (1989) studied the effect of various environmental factors on the growth and development of melon and reported that high light levels were necessary for flower production. In cultivars Doublons and Vedrantiais, fruit development was faster and fruits were larger when the minimum night temperature was 19 C than when it was $15^{\circ}C$ Temperature above $35^{\circ}C$ $45^{\circ}C$ decreased the sugar content and increased the proportion of glassy fruits

Gueymard *et al* (1989) from their studies on tomato and cucumber noted that the profitability of supplementary lighting was determined at 20-30 w/m²

In cucumber, plant development was closely related to the accumulated temperature measured at 2 m above the ground. The most reliable development stage for estimating harvesting date was DC 61. The precision of the forecast could be further improved b including the amount of sunshine. The start of harvest occurs after an iccumulation of 950 1000° C if sunshine is about 350 h Higher

sunshine levels (400 450 h) require a temperature accumulat in of 1000 1050°C (Scheunemann 1990)

Four (1991) concluded that supplementary lighting reduced the number of days to the opening of the 1st flower by 15, 9 and 9 days, and increased yields by 67 24 and 14 per cent in C pepo* and cucumber respectively. These yield increases were due to increased number of fruits/plant than increased individual fruit weight

Warrington and Norton (1991) conducted experiments on cucumber cv Triumph grown under 8, 12–18 and 24 h day length and 3 photosynthetic photon fluxes (PPF) They noted that flower node count in cucumber were linearly related to daily quantum integral upto the highest values examined

Gustafasson and Weick (1991) reported that Co_2 uptake by tomato and cucumber crops was linearly related to the intensity of solar radiation. It was also observed that the rate of evapotranspiration was dependent on both the solar radiation intensity and the air moisture deficit of the green house atmosphere Measurements of the full scale green house climate resulted in the development of evapotranspiration calculation models

Suzuki *et al* (1991) from a three year trial with cucumber grown out doors with fluctuating light/dark observed that small or slight negative effects were found on total DW of cucumber cv Samukinudori

Sin *et al* (1991) studied the effects of growth temperature (GT) and light intensity (LI) on Oacental melon and revealed that GT and LI were positively correlated with sugar accumulation. Besides fruit weight tended to increase more under low GT and high LI Jeong *et al* (1991) obser of that the rate of cucumber tendril elongation and the rate of free coiling or coiling on contact with the support increased with increasing temperature and decreased when light intensity was reduced by 50 per cent. Coiling on contact with the support increased as light intensity increased from 25 to 100 per cent of day light and day length increased from 8 to 16 h.

Working with cucumber cv Corona, Marcelis (1993) found that total leaf area and leaf weight/plant were greater at 25°C than at 18°C, though the reverse was true for individual leaf area and weight. With increasing light levels from 30 to 100 per cent of full light, the number of fruits and leaves/plant as well as the individual leaf area and weight increased while specific leaf area decreased

Marcelis (1993) working with cucumber, observed that the biomass illocation to the fruits increased with increasing irradiance when plants were treated over an extended period (62 days). In the short term (4 days), the allocation to the fruits did not increase with increasing irradiance. The positive long term effect of high irradiance on the biomass distribution to the fruits could be ascribed primarily to an increase in the number of fruits growing at the same time on the plant

Marcelis (1994) conducted experiments on cucumber grown at 18 or 25°C or at three levels of irradiance. With increasing irradiance, the dry weight of the vegetative part of the shoot increased, but proportion of the total dry matter distributed to this part decreased. In fruit bearing plants, an increase in temperature had no effect on the dry matter allocation to the leaves, stems and petioles, but reduced the allocation to the roots.

Widders and Kwantes (1995) opined that expansion growth rates of cucumber fruits as measured by changes in fruit diameters, were most lapid under high nocturnal temperatures (24 or 29°C), full sunlight and regular irrigation

2 2 3 Effect of relative humidity and rainfall

Singh (1958) from his studies on ridge gourd and smooth gourd showed that maximum number of male flowers appeared during rains

Kamalanathan and Thamburaj (1970) studied the influence of weather factors on sex expression in pumpkin and the optimum time of sowing under Coimbatore conditions. They found that the preflowering and flowering phases were governed mainly by day length and temperature. Cloudiness favoured the production of pistillate flowers. July and August were the best months for sowing to produce a low ratio of stiminate to pistillate flowers and an early crop with high yield.

Sharma and Nath (1971) worked with three varieties each of water melon musk melon snap melon and long melon and their results indicated that in rainy season in all three varieties of water mel n the sex ratio was highest during the period with an average of 28 78 C temperature and 75 62 per cent relative humidity

Pelletier (19_09) conducted an experiment on cucumber cv Regina and concluded that high humidities led to increased disease incidence although yield was not affected

Staked cucumber cv Sprint 440 (S) were grown in 4 experiments conducted in the spring (22 March to 13 June) summer (6 June to 9 August) and

autumn (23 August to 25 October) of 1985 and ing (14 April to 3 July) of 1987 Irrigation was applied when the soil moisture tension at 6 inches depth reached 30 50 centibars. The amount of water applied was 32000 16000, 4000 and 24000 gal/acre for the four periods respectively. While rainfall from sowing to harvest was 17 20, 21 5 and 18 inches respectively. Yields were significantly increased by irrigation (Hanna and Adams, 1989)

Andreas (1990) conducted an experiment with cucumber cv Corona, sown on 9 January and 23 June 1989 with mean temperature of 20 8 and 21 9°C and mean RH of 72 2 and 71 4 per cent obtained yields of 63 and 23 cucumbers/m² respectively

Van (1991) conducted some tests in hot house cucumber and observed that the incidence of mildew (*Erysiphe cichoracearum*) as slightly lower in the misted compartments while the infection rate of stem Botrytis (cinerea) was significantly lower

Bakker (1991) described the response of leaf conductance (in Scm¹) as an empirical non-linear function of vapour pr ssure deficit at the leaf surface and solar radiation. Results indicated that effects of relative humidity on cuticular conductance may c numbute to the increased leaf conductance observed at low vapour pressure deficit

Sanden *et al* (1992) from an experiment on cucumber seedlings (cv Corona) grown at air relative humidities of 55–75 or 95 per cent concluded that relative growth rate increased with increasing air humidity. This was attributed to increasing net assimilation rate and stomatal conductance as air humidity increased from 55 to 75 per cent and to increasing specific leaf area as humidity increased from 75 to 95 per cent. Leaf water potential changed in parallel with changes in the water potential of the root environment.

Oda *et al* (1993) observed that the chlorophyll fluorescence of cucumber seedlings decreased to 5 per cent at 25°C immediately after a high humidity and 46°C treatment. The reduction in chlorophyll flourescence was attributed to the high leaf temperature and humidity which depressed inspiration.

Adams and Hand (1993) studied the effects of humidity on dry matter High humidity decreased leaf dry weight in Jcumber Ca concentration (%) in the leaf DW was reduced by high humidity at day or night

Staub and Navazio (1993) conducted experiments on cucumber cv Corolina under tour temperature regimes and concluded that the pillowy fruit disorder symptoms were most severe at high temperature and RH and thus both parameters contribute to the development of this disorder

Kitano *et al* (1994) from an experiment on cucumber cv Chajitsu Ochiaiplants suggested that the control of evaporative demand can be used as a reliable way to manipulate plant water use and dry natter production

Kretschmer (1995) studied the influence of temperature and soil water capacity on the emergence of *Cucumis sativus* L seeds Germination temperatures of 15 20 25 or 30°C were combined with soil moisture at 40, 50, 60, 70 or 80 per cent of water capacity corresponding to soil moisture tensions from pF 3 2 to 2 2 He found that high emergence (86 93%) occurred with all moisture contents at 30° C and 40 50 per cent of water capacity at 25°C At 20°C the emergence fell

from 79 to 20 per cent with increasing water capacity. There was low emergence at 15 $\,\mathrm{C}$

Developing fruits of musk melon (cv Galia) were subjected to two rela tive humidity treatments (22 to 89%) The period from anthesis to harvesting was 39 and 44 days in the high and low RH treatments respectively and the fruit soluble solids content was 10 8 and 12 2° brix respectively. The lower RH resulted in lower seed numbers per fruit a lower mean fruit growh rate and smaller fruits (Combrink *et al.* 1995)

2 3 Crop weather models

Kirtusingh *et al* (1974) reported that in bhindi yield had negative correlation with days to flower. They also obtained positive correlation between yield/plant and flower number, number of branches, plant height and fruits/plant both at phenotypic and genotypic levels.

Nandpuri *et al* (1976) reported that with musk melon sex ratio was positively correlated with temperature in the green house and negatively with the relative humidity in the field

Ka anasundaram (1976) reported that fruit weight was positively and significantly correlated with diameter size and flesh thickness of the fruits in musk melon

In bitter gourd Srivastava and Srivastava (1976) noted that yield/plant was positively correlated with number of female flowers number of fruits and number of lateral branches Ramachandran (1978) found that yield in offer gourd was highly correlated with length of main vine fruit weight fruit length number of fruits/plant number of female flowers/plant and number of primary branches/plant

Vooran (1980) found a positive effect on yield and production from increasing day temperature, which was probably caused by a better short develop ment

Ivanov (1978) from his field trials with cucumber sown on six different dates in April and May showed that there $w \rightarrow a$ strong negative correlation between effective temperature and duration of all growth stages. There was also a weak negative correlation between duration and day length

Welter *et al* (1989) studied the effect of thrips infestation on total cucumber yield, mean fruit size and total fruit and observed that as the number of the thrip days increased to a maximum of 45 $0/cm^2$, total fruit weight was reduced by 54 2 per cent at final harvest. He obtained a highly significant linear regression between the total number of thrip days per leaf and the various agronomic variables. Total yields for the season were reduced by 10 per cent by the highest level of thrips damage. Less total leaf dry weight was associated with heavy feeding damage.

Yoshida and Eguchi (1989) working with cucumber seedlings cv Chojitsu Ochiai, reported that temperature effects or gas exchange and on water uptake followed parallel sigmoid curves, the responses decreasing at temperatures below 12° and increasing at temperatures above 16°

Yield data in green house trials, in which planting date harvesting date temperature and amount of radiation valid, were used to develop a model for cucumber growth. It was found that the influence of temperature was stronger during the early stages of crop growth than during the harvesting period. There was a strong linear relationship between radiation and yield potential (Tesi and Nencini, 1989).

The Hannover approach is one way of developing a planning model with its possibilities and constraints. Liebig (1989) collected data from several experiments with radishes cucumbers, lettuces and kohlrabi. From fitted growth functions mean growth rates were derived, mean data of temperature, radiation and CO_2 were computed for the same period

Liebig (1989) started to examine the effects of temperature and radiation on yield. More than 1500 data points were recorded. Results of regression analysis indicated temperature to be less important than radiation.

Yang et al (1990) studied a green house cucumber crop (cv Mustang) and observed that transpiration rate varied with solar radiation and was not uniformly distributed within the canopy Leaf temperature was lower than air temperature on clear summer days owing to high transpiration rates Stomatal resistance wis computed and was exponentially related to solar energy. No significant correlations between stomatal resistance and other climatic variables were found

Schacht and Schenk (1990) developed a model on controlling the nutrient supply to cucumbers (*Cucumis sativus*). Nitrogen uptake during fruiting was linearly correlated with solar radiation in the range investigated 900 to 4000 Wm 2 day 2

Juze c and Sakiyam (1991) reported that the amount of CO_2 (R) respired from fruits was proportional to the increment of fruit volume which occurred in the same period (V), with the regression equation. The proportionality between R and V indicated that respiration c 1 be used to monitor, non destructively the fruit growth in terms of dry weight.

Marcelis (1992) estimated the percentage of dry matter of a fruit by a regression model with temperature sum, temperature and fruit size as input variables. Growth of the fruits could be described by a Richards function for upto 25 days after flowering (at 20 $^{\circ}$ C), well after normal harvest (17-22 d). The relative growth rate based on fresh weight and dry weight increased during the first week after flowering at (20 $^{\circ}$ C) and then declined in a concave manner without being constant for any period.

Rippen and Krug (1994) estimated the yield of cucumber with ¹ lp of models. The yield was estimated in the recommended temperature range, as long as plants were not weakened. The period from planting to start of harvest as a function of irradiance and temperature was also well described.

Marcelis (1994) described the sink strength of each individual fruit as function of its temperature sum after anthesis and the actual temperature and that of the vegetative plant parts as a function of act il temperature only. The formation rate of nonaborting fruits is essentially a function of the source sink ratio. Results from the model agreed well with the measured fluctuating distribution of dry matter between fruits and vegetative parts. Hamamoto *et al* (1995) estimated the hypocotyl length in cucumber cv Namkyoku No 2 seedlings by quadratic regressions. It was highly correlated with day temperature and to a lesser extent with difference bet seen day and night temperature and showed low correlations with average day temperature and night temperature

Materials and Methods

MATERIALS AND METHODS

A field experiment was conducted during 1995 96 at the College of Horticulture llamkkara, to study the crop weather relationship in bitter gourd variety MC 84 The details of the Materials u d and the techniques adopted during the course of the study are briefly discussed below

3 1 Materials

3.1.1 Site climate and soil

The experimental field is situated at 10° 32' N latitude and 76° 10 E longitude with an altitude of 22 25 m above MSL. The area enjoys a typical tropical humid climate

The details of the meteorological observations during the experimental period are presented in Table 1 and Fig 2

Composite soil samples from 0 60 cm depth taken before commencement of experiment were used for the determination of physiochemical prope ties and the date are given in Appendix 1

3 1 2 Season

The experiment was conducted during the period April 1995 to March 1996

3 1 3 Variety

M C 84

3 1 4 Manures and fertilizers

,

Farm yard manure was applied uniformly to all the pits as basal dose at the rate of 20 tonnes per hectare Nitrogen (at the rate of 70 kg N/ha), Phosphorus (at the rate of 25 kg P_2O_5/ha) and Potassium (at the rate of 25 kg K_2O/ha) were applied to the crop in the form of urea, superphosphate and muriate of potash respectively P and K were applied basally as single dose. However N was applied as 2 splits half as basal and the other half at the time vining

3.2 Methods

3 2 1 Layout

The experiment was laid out in Randomised Block Design with three replications. The layout of the experimental field is given in Fig. 1. The treatments consisted of 12 times of sowing starting from April 15th and ending the March 15th. The details of the different treatments and their notations used are given below.

Notation

Treatments (sowing dates)

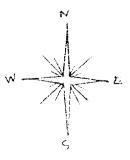
April 15 D_1 May 15 D_{2} June 15 D_3 July 15 D_4 August 15 D_5 September 15 D_6 October 15 D_7 November 15 D_8 December 15 D_{Q}

| | † | | | | Fich. | 1. LAYOU | T PLAN | | | | | · · · · · · · · · · · · · · · · · · · | |
|-------|----------------|----------------|----------------|----------------|----------------|----------------|----------------|----------------|----|-----------------|-----------------|---------------------------------------|--|
| R III | D ₁ | D ₂ | D ₃ | D ₄ | D ₅ | D ₆ | D ₇ | D ₈ | Dg | D ₁₀ | D ₁₁ | D ₁₂ | |
| R II | D ₁ | D ₂ | D ₃ | D ₄ | D ₅ | D ₆ | ^م 7 | D ₈ | Dg | D ₁₀ | D ₁₁ | D ₁₂ | |
| RI | D ₁ | D ₂ | D ₃ | D ₄ | D ₅ | D ₆ | D ₇ | D _R | Dg | D ₁₀ | D ₁₁ | D ₁₂ | |

TREATMENTS

Date of sowing (1995-1996)

| D_1 - April 15th | D ₅ - August 15th | D ₉ - December 15th |
|--------------------|---------------------------------|---------------------------------|
| D_2 - May 15th | D ₆ - September 15th | D ₁₀ - January 15th |
| D_3 - June 15th | D ₇ - October 15th | D ₁₁ - February 15th |
| D_4 - July 15th | D ₈ - November 15th | D ₁₂ - March 15th |



| | Max tcmp (C) | Min temp (°C) | RH morning (%) | RH afternoon (%) | Raınfall (mm) | Rainy days | Evaporat 10n (mm) | Sunshine hours | Wind speed (km/hr) |
|-------|---------------------|---------------------|----------------------|------------------------|------------------|---------------|-------------------------|-------------------|--------------------------|
| April | 6, | 24 9 | 87 | 55 | 118 7 | 5 | 164 3 | 91 | 47 |
| Мау | 43 y | 23 9 | 91 | 65 | 370 5 | 13 | 129 3 | 65 | 35 |
| Junc | 31 6 | 23-1 | 94 | 77 | 500 4 | 19 | 103 7 | 37 | 37 |
| July | 29-9 | 23 2 | 96 | 81 | 884 7 | 26 | 88 5 | 21 | 21 |
| Aug | 30 6 | 23 7 | 94 | 78 | 448 7 | 22 | 96 4 | 37 | 26 |
| Scp | 30-1 | 23 5 | 94 | 70 | 282 5 | 13 | 977 | 61 | 42 |
| Oct | 33 2 | 23 2 | 91 | 65 | 110 4 | 8 | 113 8 | 83 | 13 |
| Nov | 31.3 | 22 5 | 91 | 69 | 88 4 | 5 | 89 1 | 65 | 06 |
| Dec | 32 5 | 21 3 | 71 | 43 | 0 0 | 0 | 1 95 9 | 10 3 | 39 |
| Jan | 33 1 | 22 4 | 7 1 | 35 | 0 0 | 0 | 20 8 6 | 94 | 33 |
| Геb | 34 7 | 23 4 | 72 | 34 | 0 0 | 0 | 200 9 | 99 | 61 |
| March | 36 4 | 24 3 | 82 | 37 | 0 0 | 0 | 219 2 | 93 | 55 |
| Aprıl | 94 € | 25 0 | 87 | 59 | 152 0 | 7 | 157 1 | 83 | 18 |
| May | 32 8 | 25 2 | 91 | 63 | 95 4 | 4 | 135 0 | 77 | 23 |
| June | 30 5 | 23 8 | 94 | 75 | 400 3 | 16 | 103 4 | 47 | 20 |

Table 1 Mcan monthly weather parameters for the crop growth period

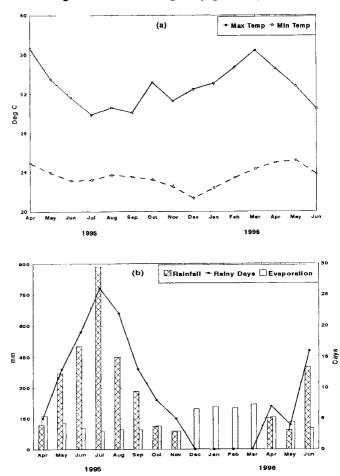


Fig.2 Weather during crop growth period

| January 15 | D ₁₀ |
|-------------|-----------------|
| February 15 | D ₁₁ |
| March 15 | D ₁₂ |

The plot size was 4 m x 4 m with 4 pits in each plots consisting of 2 plants each. The spacing adopted was 2 m x 2 m. The experiment was replicated thrice with the total number of experimental plots number 36. For each and every treatment is control plot was maintained.

3 2 2 Cultural operations

The land was ploughed well foll cd by levelling. Then it was divided into 48 plots of size 4 m x 4 m. Then 4 numbers of pits were taken in each plot with 30 cm depth and 60 cm diameter with a spacing 2 m x 2 m.

The pits were tilled with the top soil and the recommended quantity of farm yard manure. The basal dose of fertilizers were also applied and mixed well with soil.

The seeds were soaked in water overnight and sown on the prescribed dates. The seedlings were thinned to three plants per pit, about 15 days after sowing. Weeding and irrigation were done as and when required. When the plants started running, they were trailed on to iron frames having a height of 1.5 m. Top dressing of N was done at the time of vining. Plant protection measures were taken as and when required using the recommended chemicals.

3 2 4 Harvesting

The fronts were harvested as and when they matured by visual judge ment

3 2 5 Observations

3 2 5 1 Biometric observations

(a) Length of vine

The length of the vine in cm was recorded on the 30th day, 45th day and 60th day after sowing

(b) Node at which the first female flower appeared

 \mathbb{T} \subset node at which the first female flower appeared was counted from the cotyledon node and recorded

(c) Days to maturity

Ten female flowers per plant were tagged at the time of opening and the number of days taken from flowering till harvest was noted and the mean worked out

(d) Frequency of female flower emergence

The number of female flowers produce 1 per plant on the 45th, 60th, 75th and 90th day after sowing was counted

(ϵ) Number of female flowers

Total number of female flowers produced per plant w counted

(f) Number of male flowers

Total number of male flowers produced per plant was counted (g) Sex ratio

The male to f male flower ratio was recorded

(g) Fruit set

The percentage of truti set was recorded

(1) Number of fruits

The number of fruits harvested from each plot was counted and the number of fruits produced per plant was worked out. After harvest, 10 fruits were randomly selected from each treatment for recording the following measurement

(j) Weight of fruit

Weight of 10 fruits were recorded in gram and the mean weight worked out

(k) Length of fruit

Length was measured from the stalk end to the tip in cm for the 10 fruits and the average worked out

(I) Girth of fruit

 G_{1-1} was recorded from the top 1/4th bottom 1/4th and the middle of the fruit in cm and averaged for the 10 fruits

(m) Yicld

Total weight of fruit harvested from each plot was recorded and the yield in kilogrammes per plant we cloworked out

(n) Incidence of pest and diseases

Observations on the incidence of major pests and diseases were recorded from the control plot. The total number of fruits affected in each and every treat ment was counted and the percentage of damage was worked out. In order to find out the percentage of infestation on leaves the number of damaged leaves were recorded. The method of visual grading was adopted for recording the hopper burn symptoms. The percentage of disease intensity was worked out by finding out the ratio between plants affected by mosaic disease to the total number of plants in a treatment. The symptoms of downy mildew and leaf spot diseases were graded with appropriate scores and the percentage of disease index was worked out.

3 2 6 Weather data

The daily data on the different weather elements recorded from the meteorological observatory of the College of Horticulture, Vellanikkara were used for the study

3 2 7 Statistical analysis

The data obtained from the experiment was analysed statistically as per the methods suggested by Pans and Sukhatme (1978) Simple correlations were computed between the growth and yield characters with the weekly mean values of maximum temperature, minimum temperature relative humidity and sunshine hours to determine the effect of weather elements on the growth and yield of bitter gourd Regression equations were worked out from these observations. Crop weather models are arrived at using the above data

Results

RESULTS

During the course of investigation observation on various biometric characters of bitter gourd variety MC 84 were recorded to study the crop weather relationship. The data were subjected to statistical analysis and the results are presented below.

4.1 Weather during the crop period

The rainfall maximum and minimum temperature sunshine hours morning and afternoon humidity open pan evaporimeter values rainy days and wind speed are furnished in Table 1

4.2 Biometric observations

4.2.1 Length of vine at 30 DAS

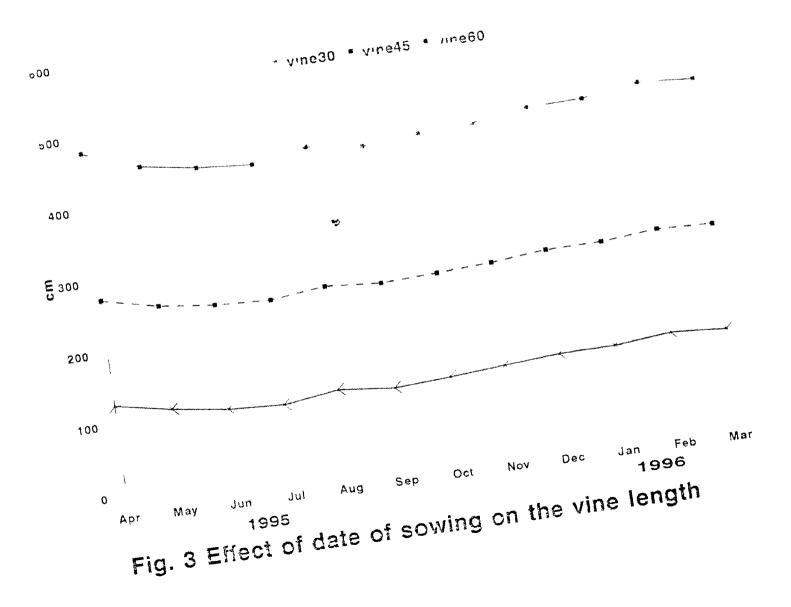
The mean length of vine at 30–45 and 60 DAS are given in Table 2. As evident from the table date of sowing had a significant influence on vine length. The crop sown during April recorded the highest vine length of 127 cm at 30 DAS followed by the crops sown during February March January and December. The lowest vine length was observed in the case of July sown crop (98 cm) which was followed by the crops sown during September. June, October and August

4.2.2 Length of vinc at 45 DAS

The highest vine length was observed in the case of April sown crop $(2^{7}4.3 \text{ cm})$ which was followed by the crops sown during February March

| Treatments | | Vine length (cm) | |
|----------------|--------------|------------------|--------------|
| Treatments | 30 DAS | 45 DAS | 60 DAS |
| Date of sowing | | | |
| April 15 | 127 0 | 274 3 | 481 0 |
| May 15 | 112 3 | 257 0 | 452 7 |
| June 15 | 102 0 | 248 3 | 441 0 |
| July 15 | 9 8 0 | 244 7 | 435 0 |
| August 15 | 108 3 | 253 0 | 449 0 |
| September 15 | 100 3 | 247 0 | 439 3 |
| October 15 | 105 0 | 250 3 | 446 0 |
| November 15 | 111 0 | 254 7 | 451 0 |
| December 15 | 116 3 | 262 0 | 462 0 |
| January 15 | 117 0 | 263 0 | 464 0 |
| February 15 | 124 7 | 270 0 | 476 3 |
| March 15 | 120 0 | 267 3 | 471-0 |
| SEm + CD | 4 2 12 23 | 5 9 17 3 | 11 4 33 5 |

Table 2Ltfect of date of sowing on length of vine at 30th45th and60th days after sowing



January December and May respectively. The lowest vine length was recorded in July sown crop (244.7 cm).

4 2 3 Length of vine at 60 DAS

The length of vine at 60 DAS also showed a similar trend as that of 30 and 45 DAS. The highest vine length was recorded in the case of April sown crop (481 cm). It was followed by the crops sown during February. Murch January December: May November and August. The lowest vine length was observed in the July sown crop (435 cm) and all other treatments were on par with one another.

4 2 4 Node at which the first female flower was produced

The mean values of the node at which the first female flower was produced are presented in Table 3

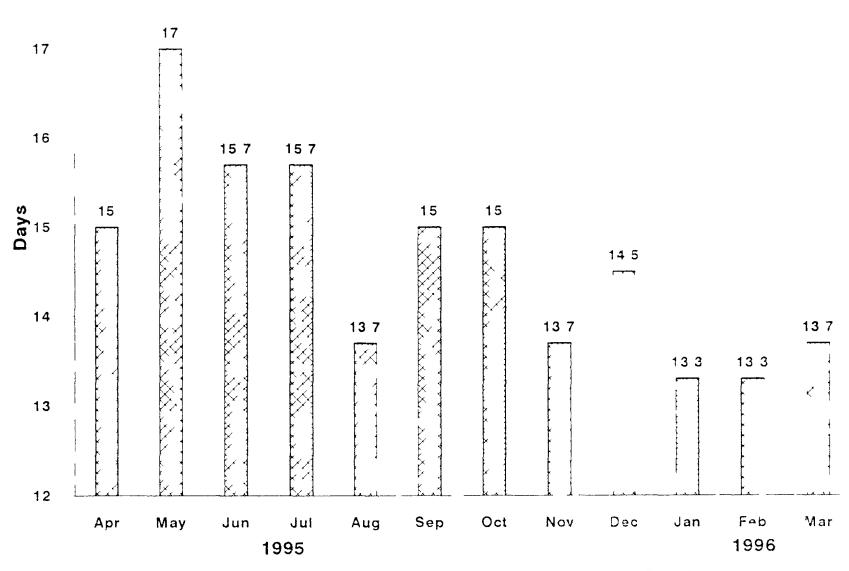
As evident from the table the node at tuch the first female flower was produced showed significant variation depending on the different dates — sowing The lowest node was recorded in case of February sown crops (14 nodes). It was tollowed by the crops sown during January Decen r March, November and October. The sowing taken during June registered the maximum number of nodes (20 nodes) for the production of the first female flower.

4 2 5 Days to picking maturity

The mean number of days taken to attain picking maturity from flowering at Liven in Table 3

| and the days to picking maturity | | | | | | | | |
|----------------------------------|--|-----------------------------|--|--|--|--|--|--|
| Treatments | Node at which first female flower was produced | Days to picking maturity | | | | | | |
| Date of sowing | - | | | | | | | |
| April 15 | 18 | 15 | | | | | | |
| May 15 | 20 | 17 | | | | | | |
| June 15 | 20 3 | 15 7 | | | | | | |
| July 15 | 19 | 15 7 | | | | | | |
| August 15 | 19 | 13 7 | | | | | | |
| September 15 | 18 3 | 15 | | | | | | |
| October 15 | 16 ~ | 15 | | | | | | |
| November 15 | 16 7 | 13 7 | | | | | | |
| Decemb + 15 | 16 | 14 7 | | | | | | |
| lanuary 15 | 16 | 13 3 | | | | | | |
| February 15 | 14 | 13 3 | | | | | | |
| March 15 | 16 3 | 13 7 | | | | | | |
| SEm± CD | 1 20 3 52 | 0 58 1 71 | | | | | | |

 Fable 3 Effect of date of soving on node at which first female flower was produced and the days to picking maturity



18

Fig. 4 Effect of date of sowing on days to picking maturity

As clear from the table the date of sowing significantly influenced the picking maturity. The lowest number of days for fruit maturity was observed when the crops were sown during January and February (13 days each) followed by November, August, March, December, October, September and April respectively. All the ther treatments recorded higher values and the highest number of days for fruit maturity was recorded in May sown crop.

4.2.6 Frequency of female flower emergence

The mean number of female flowers produced per plant on 45th 60th 75th and 90th days after sowing are given in Table 4

The crops sown during January and February recorded the highest number of female flowers at 60 DAS and 45 DAS respectively. The highest number of female flowers at 75 DAS and 90 DAS was observed in October sown crops

4 2 7 Number of female flowers

The data on the number of fc nale flowers per plant are given in Table 5

It is clear from the table that the dates if sowing significantly influenced the number of female flowers. Crops sown during October recorded highest number of female flowers (29 ± imbers) and was on par with the January sown crop. The crop sown during May recorded the lewest number of female flowers (20 number) which was on par with the other treatments.

4.2.8 Number of male flowers

The data relating to the mean number of male flowers produced per plant is given in Table 5.

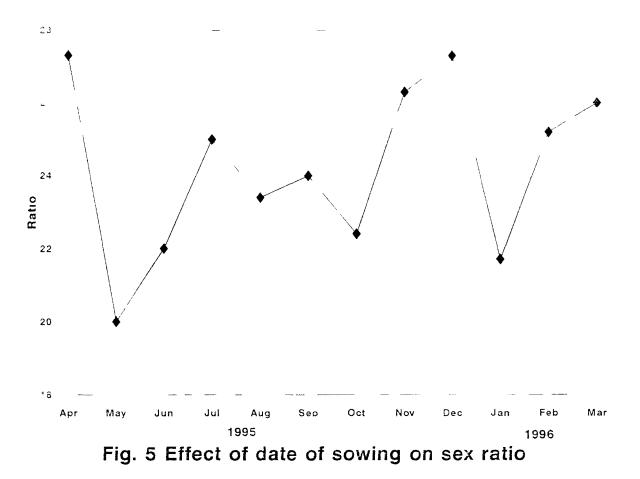
| Tractiment | Number of female flower/plant | | | | | |
|---------------------|-------------------------------|--------|--------|-------------|--|--|
| Treatments | 45 DAS | 60 DAS | 75 DAS | 90 DAS | | |
| Date of sowing | | | | | | |
| April 15 | 18 | 10 3 | 21 0 | 21.0 | | |
| May 15 | 07 | 87 | 13 8 | 20 2 | | |
| June 1 ^c | 07 | 75 | 16 3 | 21 0 | | |
| July 15 | 12 | 97 | 16 8 | 20 3 | | |
| August 15 | 1 3 | 10 0 | 21 2 | 22 3 | | |
| September 15 | 10 | 75 | 16 5 | 21.0 | | |
| October 15 | 1 2 | 10 2 | 21 8 | 29 0 | | |
| November 15 | 15 | 11 0 | 21 7 | 22 3 | | |
| December 15 | 13 | 10 0 | 20 5 | 21 8 | | |
| January 15 | 12 | 12 2 | 21 5 | 26 2 | | |
| February 15 | 2 0 | 117 | 21 7 | 217 | | |
| March 15 | 17 | 10 5 | 20 7 | 213 | | |

Table 4 Tffect of date of sowing on frequency of female flower emergence

-

| Treatments | Number of flowers/plant | | |
|-------------------------|-------------------------|-----------|-------------|
| Treatments | Гетаle | Male | Sex ratio |
| Date of sowing | | - | |
| April 15 | 21 0 | 567 | 27 3 |
| May 15 | 20 2 | 404 | 20 0 |
| June 15 | 21 0 | 456 | 22 0 |
| July 15 | 20 3 | 507 | 25 0 |
| Agusut 15, | 22 3 | 518 | 23 4 |
| September 15 | 21 0 | 500 | 24 0 |
| October 1 ^r | 29 0 | 644 | 22 4 |
| November ¹ 5 | 22 3 | 586 | 26 3 |
| December 15 | 21 8 | 595 | 27 3 |
| Jan, iry 15 | 26 2 | 558 | 21 7 |
| l ebruary 15 | 21 7 | 542 | 25 2 |
| March 15 | 21 3 | 546 | 26 0 |
| SEm J CD | 14 41 | 77 226 | 1 4 4 1 |

Table 5 Effect of date of sowing on number of female flowers and male flowers per plant and sex ratio



As evident from the table, the dates of sowing significantly influenced the male flower production. The crops sown during October recorded highest number of male flowers (644 flowers). The crops sown during May, recorded the iowest number of male flowers (404 flowers).

4 2 9 Sex ratio

40

The mean value of sex ratio for the different treatments are given in Table 5 There was significant difference in the value of sex ratio among different dates of sowing The crops sown during April and December recorded the highest sex ratio (27.3) which was followed by November, March, February July September and August respectivel. The crop sown during May registered the lowest sex ratio (20) followed by crops sown during January, June and October respectively

4 2 10 Number of fruits

The mean number of fruits for the different treatments are presented in Table 6 The mean number of fruits was significantly influenced by the time of sowing The crops sown during October recorded the highest fruit number (23 fruits) and was followed by January sown crop. The lowest fruit number was observed during May and July sown crops (15 fruits) and the other treatments were on par with one another

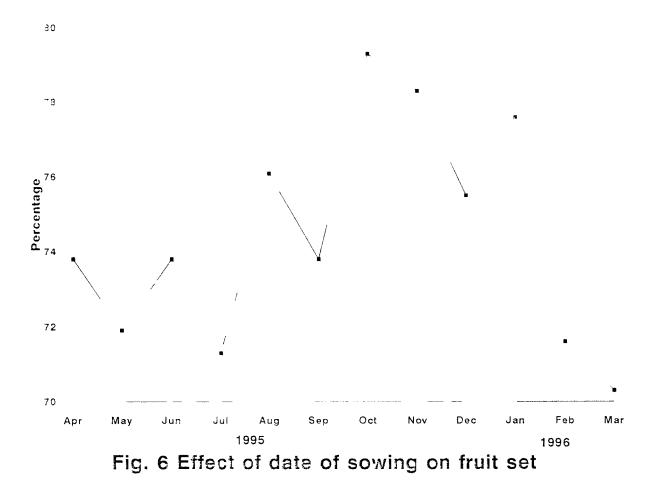
4 2 11 Fruit set

The mean values of fruit set are given in Table 6. There was significant

| Freatment _S | Number of fruits/plant | Fruit set (%) | |
|------------------------|------------------------|---------------|--|
| Date of sowing | | | |
| April 15 | 15 5 | 73 8 | |
| May 15 | 14 5 | 71 9 | |
| June 15 | 15 5 | 73 8 | |
| July 15 | 14 5 | 71 3 | |
| August 1 ^c | 17 0 | 76 1 | |
| September 15 | 15 5 | 73 8 | |
| October 15 | 23 0 | 79 3 | |
| November 15 | 17 5 | 78 3 | |
| December 15 | 16 5 | 75 5 | |
| January 15 | 20 3 | 77 6 | |
| February 15 | 15 5 | 71 6 | |
| March 15 | 15 0 | 70 3 | |
| Sem + CD | 1 1 3 2 | 0 4 1 1 | |

Lable 6 Effect of date of sowing on number of fruits per plant and percentage of fruit set

5-



difference in the fruit set among different dates of sowing The crops sown during October recorded the highest fruit set (79 27 per cent), which was on par with November sown crops The sowing taken during March recorded the lowest fruit set (70 33 per cent), which was on par with October sown crops

4 2 12 Length of fruit

The mean values for fruit length are given in Table 7 The fruit length varied significantly with the dates of sowing The crops sown during October recorded the highest fruit length (24 7 cm) and was on par with the crops sown during December January, August November, April and September respectively All other treatments were significantly inferior to the above treatments

4 2 13 Girth of fruit

The data pertaining to the girth of fruit are presented in Table 7. The effect of dates of sowing on the girth of fruit was not significant. However, January sown crops registered highest fruit girth (16.3 cm) followed by December sown crops. The lowest girth value (13.3 cm) was recorded in May sown crops.

4 2 14 Weight of fruit

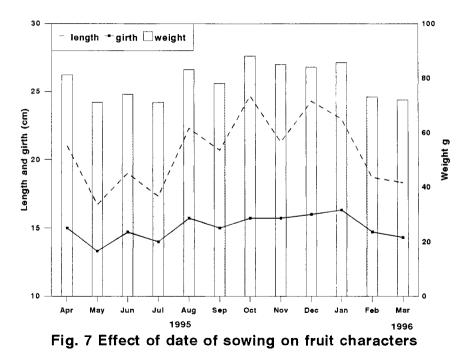
The mean values for the weight of fruits are given in Table 7 The mean weight of fruit was highest in October sown crop (88 g) and was followed by the crops sown during January, November December, August April and September The lowest fruit weight was observed in July sown crops

| Transforment | Fruit characters | | | | |
|----------------|------------------|---------------|---------------|--|--|
| Treatments | Length (cm) | Gırth (cm) | Weight (g) | | |
| Date of sowing | | | | | |
| April 15 | 21 0 | 15 0 | 81 | | |
| May 15 | 16 7 | 13 3 | 71 | | |
| June 15 | 19 0 | 14 6 | 74 | | |
| July 15 | 17 3 | 14 0 | 71 | | |
| August 15 | 22 3 | 15 7 | 83 | | |
| September 15 | 20 7 | 15 0 | 78 | | |
| October 15 | 24 7 | 15 7 | 88 | | |
| November 15 | 21 3 | 15 7 | 85 | | |
| December 15 | 24 3 | 16 0 | 84 | | |
| January 15 | 23 0 | 16 3 | 85 | | |
| February 15 | 18 7 | 14 7 | 73 | | |
| March 15 | 18 3 | 14 3 | 72 | | |
| SEm± CD | 14 42 | 1 1 3 3 | 4 1 12 0 | | |

Table 7 Effect of date of sowing on length, girth and weight of fruit

L

~



| Table 8 Effect of date of sowing on yield in kg/plain and tha | | | | | | |
|---|--------------|-------------------|--|--|--|--|
| T | Yield | | | | | |
| Treatments | kg/plant | t ha ¹ | | | | |
| Date of sowing | | · <u>-</u> | | | | |
| April | 1 25 | 94 | | | | |
| May | 1 01 | 76 | | | | |
| June | 1 15 | 86 | | | | |
| July | 1 03 | 77 | | | | |
| August | 1 41 | 10 6 | | | | |
| September | 1 21 | 91 | | | | |
| October | 2 03 | 15 2 | | | | |
| November | 1 49 | 11 2 | | | | |
| December | 1 38 | 10 3 | | | | |
| January | 1 60 | 12 0 | | | | |
| February | 1 14 | 8 5 | | | | |
| March | 1 08 | 8 1 | | | | |
| SEm± CD | 0 06 0 09 | 0 5 0 7 | | | | |

| Table 8 | Effect of date of sowing on yield in kg/plant and t ha ¹ | |
|---------|---|--|

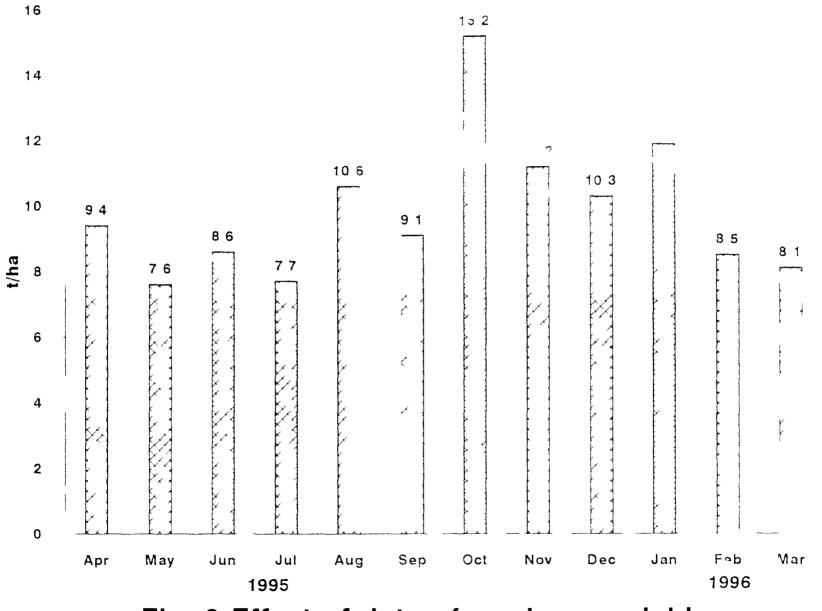


Fig. 8 Effect of date of sowing on yield

4 2 15 Yield

The mean values of the yield in kg per plant and t ha 1 are given in Table 8 The highest yield was recorded in the October sown crop (15 24 t ha 1) which was significantly superior to all the other treatments This was followed by January and November sown crops respectively The lowest yield was produced by May sown crops (7 6 t ha 1) Regarding the other treatments, an average yield was recorded

4 2 16 Crop weather relationship

Simple linear correlation between important morphological and yield characters viz total number of female flowers produced & yield (t/ha) and important weather parameters like maximum and minimum temperature, temperature range, sunshine hours, morning relative humidity, afternoon relative humidity, mean relative humidity, rainfall and wind speed χ It was found that the temperature range during 45 to 65 days after sowing and sunshine hours during 45 to 55 days after sowing were positively correlated with both total yield and total number of female flowers. Minimum temperature and rainfall during 45 to 55 days after sowing and humidity (both morning and mean) during 45 to 65 days after sowing were negatively correlated with both total yield and number of female flowers. The correlation coefficients for these are given in Table 9 and 10

Because of the multi-colinearity of the variables, only four variables were selected in a minimum temperature, temperature range, sunshine hours and morning humidity while working out the regression equation. Multiple regression equation with the above four weather parameters resulted in a reasonably better



| | Correlation | Correlation coefficients | | | |
|--------------------------|-------------|--------------------------|--|--|--|
| Weather element | Period | Yıeld (t/ha) | | | |
| Maximum temperature | 45-65 DAS | 0 455 | | | |
| Temperature range | do | 0 815** | | | |
| Humidity (morning) | -do- | 0 752** | | | |
| Humidity (afternoon) | do | 0 389 | | | |
| Humidity (mean) | do | 0 712** | | | |
| Mınımum temperature | 45 55 DAS | -0 775** | | | |
| Raınfall | do | 683* | | | |
| Sunshine hours | do | 0 781** | | | |
| Wind speed | -do- | 0 429 | | | |
| * Sumificant at 5% level | | | | | |

Table 9. Correlation coefficients between yield and weather parameters

* Significant at 5% level ** Significant at 1% level

| | Correlation coefficients | | | | | |
|---------------------------|--------------------------|--------------------------------------|--|--|--|--|
| Weather parameters | Period | Total number of female flowers | | | | |
| - Maximum temperature | 45-65 DAS | 0 519 | | | | |
| Temperature range | do | 0 778** | | | | |
| Humidity (morning) | do- | 0 678* | | | | |
| Humidity (afternoon) | do | -0 258 | | | | |
| Humidity (mean) | do- | -0 665* | | | | |
| Minimum temperature | 45-55 DAS | 0 617* | | | | |
| Rainfall | do- | 0 583* | | | | |
| Sunshine hours | do | 0 733** | | | | |
| Wind speed | do | 0 280 | | | | |
| * Significant at 5% level | | | | | | |

Table 10 Correlation coefficients between number of female flowers per plant and weather parameters

** Sinificant at 1% level

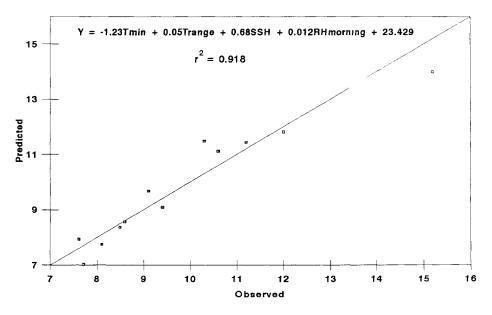


Fig. 9 Observed and predicted yield (t/ha) of bittergourd

| | Table 11 | Actual and estimated yield in the | a ¹ | | | | |
|----------------|----------|-----------------------------------|----------------|--|--|--|--|
| T | | | Yield | | | | |
| Treatments | | Observed | Predicted | | | | |
| Date of sowing | | | | | | | |
| April 15 | | 94 | 91 | | | | |
| May 15 | | 76 | 79 | | | | |
| June 15 | | 8 6 | 86 | | | | |
| July 15 | | 77 | 70 | | | | |
| August 15 | | 10 6 | 11 1 | | | | |
| September 15 | | 91 | 97 | | | | |
| October 15 | | 15 2 | 14 0 | | | | |
| November 15 | | 11 2 | 11 5 | | | | |
| December 15 | | 10 3 | 11 5 | | | | |
| January 15 | | 12 0 | 11 8 | | | | |
| February 15 | | 8 5 | 84 | | | | |
| March 15 | | 8 1 | 78 | | | | |
| | | | | | | | |

predictor of fruit yield with higher coefficient of determination. The regression equation for total yield was

 $Y = 1 \ 23 \ Tmin + 0 \ 05 \ Trange + 0 \ 68 \ SSH + 0 \ 012 \ RHmorning + 23 \ 429$ r² 0 918

where $Y = y_1 e l d in t/ha$

The estimated yield using the regression equation and the actual ob served values are given in Table 11 and Fig 9

4 2 17 Effect of date of sowing on the incidence of pest

Incidence of the following pests was observed in the control plot

Major pests

| 1) Fruit fly | Bactrocera cucurbitae (Coq) |
|--------------|-----------------------------|
| | |

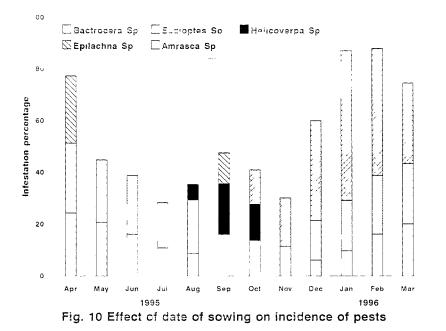
- 2) Pumpkin caterpillar Eudioptes indica (Saund)
- 3) Pod caterpillar Ilelicoverpa armigera (Hb)
- 4) Epilachna beetle Heinosepilachna vigintioctopunctata (Γ)
- 5) Leaf hopper Amrasca biguttula biguttula (lschida)

The percentage of pest infestation are given in Table 12 The crop sown during April met with the severe incidence of the pest *Bactrocera cucurbitae* (Coq) while in the case of September, October and November sown crops, there was no incidence at all The incidence of *Eudioptes indica* (Saund) was observed in all the treatments and was found to be severe in crops sown during March, April and May Crops sown during August, September and October were infested by *Helicoverpa*

| Tr itmont | % of | f infestation of | % of infestation of leaves | | | |
|----------------|------------------|------------------|----------------------------|---------------|-----------------------|--|
| Tr atments | Bactorcera sp | Eudiopetes sp | <i>Пеисоverpa</i> sp | Amrasca sp | Heinosepilachna sp | |
| Date of sowing | | | | - | | |
| April 15 | 24 13 | 27 00 | 0 00 | 0 00 | 26 00 | |
| May 15 | 20 68 | 24 13 | 0 00 | 0 00 | 0 00 | |
| June 15 | 16 13 | 22 58 | 0 00 | 0 00 | 0 00 | |
| July 15 | 10 8 7 | 17 39 | 0 00 | 0 00 | 0 00 | |
| August 15 | 8 82 | 20 58 | 5 88 | 0 00 | 0 00 | |
| September 15 | 0 00 | 16 13 | 19 35 | 0 00 | 12 00 | |
| October 15 | 0 00 | 13 80 | 13 80 | 13 33 | 0 00 | |
| November 15 | 0 00 | 11 43 | 0 00 | 18 66 | 0 00 | |
| December 15 | 6 06 | 15 15 | 0 00 | 38 66 | 0 00 | |
| January 15 | 9 67 | 19 35 | 0 00 | 58 00 | 0 00 | |
| Februa 15 | 16 13 | 22 58 | 0 00 | 49 33 | 0 00 | |
| March 15 | 20 00 | 23 33 | 0 00 | 31 33 | 0 00 | |


Table 12. Incidence of pests

1



| | % of disease index | | | | | | | |
|------------------------|------------------------------|------------------------|----------------------|--|--|--|--|--|
| Treatments | Cucumis mosaic virus I | Pseudopernospora sp | Colletotrichum sp | | | | | |
| Date of sowing | - | | | | | | | |
| April 15 | 7 14 | 0 00 | 19 33 | | | | | |
| May 15 | 3 57 | 26 00 | 26 00 | | | | | |
| June 15 | 0 00 | 48 00 | 0 00 | | | | | |
| July 15 | 0 00 | 29 33 | 0 00 | | | | | |
| August 15 | 0 00 | 15 33 | 0 00 | | | | | |
| September 15 | 0 00 | 0 00 | 0 00 | | | | | |
| October 1 ^r | 7 14 | 0 00 | 0 00 | | | | | |
| November 15 | 10 70 | 0 00 | 0 00 | | | | | |
| December 15 | 17 85 | 0 00 | 0 00 | | | | | |
| January 15 | 25 00 | 0 00 | 0 00 | | | | | |
| February 15 | 28 57 | 0 00 | 0 00 | | | | | |
| March 15 | 14 00 | 0 00 | 0 00 | | | | | |

Table 13 Effect of date of sowing on incidence of diseases



armigera (Hb) The crops sown during December, January and February showed severe hopper burn symptoms caused by *Amrasca biguttula biguttula* (Ischida) The incidence of the pest *Heinosepilachna vigintioctopunctata* (F) was observed in the crops sown during April and September

4 2 18 Effect of date of sowing on the incidence of disease

Incidence of the following diseases was observed in the control plot

- Mosaic disease
 Cucumis virus I
 Downy mildew
 Pseudopernospora cubensis (B & C)
- 3) Anthracnose Colletotrichum sp

The percentage of disease index are given in Table 13 The crops sown in January and February were severely mfected with mosaic virus I The occurrence of the disease downy inildew caused by *Pseudopernospora cubensis* (B and C) was observed in the crops sown during May, June, July and August The anthracnose disease caused by *Colletotrichum* sp was observed in May and June sown crops Plate 1 Experimental field

Plate 2 October sown crop




Plate 2



Plate 3 January sown crop

Plate 4 Fruits - October sown crop




Plate 4:



Discussi

÷

DISCUSSION

The present investigation was taken up with a view to determine the effect of various weather elements on the growth and yield of bitter gourd variety MC-84. The results of the experiments detailed in the previous chapter are discussed here under

5 1 Biometric observations

5 1 1 Length of vine

The sowings during April, February, March, January and December recorded significantly higher vine length at 30, 45 and 60 DAS. The maximum temperature (32 35° C), minimum temperature (22-25 $^{\circ}$ C), sunshine hours (7-10 hrs) and relative humidity (52 76%) during the vegetative phase favoured the elongation of vine. The growth difference due to variation in weather was noted by Hall (1949), Surickov and Ivanov (1978) and Heij (1981) in cucumbers, Buttrose and Segley (1978), Desai and Patil (1984) m water melon, Jeong *et al* (1991), Huyskens *et al* (1992) and Sanden *et al* (1992)

5.1.2 Node at which the first female flower was produced

The time of sowing exerted significant effect on the node at which the first female flower was produced When the crop was sown during February the first female flower appeared on 14th node While when the crop was sown during June the first female appeared on 20th node. The highest mean maximum temperature (36 2 $^{\circ}$ C) during the vegetative phase fastened the appearance of the first female

| Months Maximum temp °C | | Mınımum temp [°] C | | Temperature range °C | | Sunshine (hrs) | | Relative (%) | | Raınfall (mm) | | |
|---------------------------|------|--------------------------------|------|-------------------------|------|-------------------|-----|-----------------|-----|------------------|-------|--------------|
| | Veg | Rep | Veg | Rep | Veg | Rep | Veg | Rep | Veg | Rep | Veg | Rep |
| Aprıl | 34 8 | 32 5 | 24 6 | 23 1 | 23 | 4 7 | 72 | 5 3 | 76 | 82 | 116 2 | 817 |
| May | 32 6 | 30 1 | 23 3 | 23 3 | 93 | 68 | 56 | 24 | 82 | 89 | 106 8 | 177 4 |
| June | 30 3 | 30 7 | 23 0 | 23 7 | 73 | 70 | 25 | 39 | 89 | 86 | 168 8 | 128 2 |
| July | 30 3 | 30 5 | 23 4 | 23 6 | 34 | 69 | 31 | 42 | 87 | 85 | 154 7 | 108 1 |
| Aug | 30 6 | 33 0 | 23 6 | 23 2 | 70 | 98 | 43 | 85 | 85 | 78 | 109 0 | 81 |
| Scp | 32 3 | 32 6 | 23 2 | 22 8 | 91 | 98 | 78 | 67 | 80 | 80 | 28 6 | 35 0 |
| Oct | 32 2 | 32 4 | 22 8 | 21 4 | 94 | 11 0 | 71 | 10 3 | 80 | 59 | 30 4 | 0 |
| Nov | 32 0 | 32 9 | 21 7 | 22 4 | 10 3 | 10 5 | 95 | 95 | 67 | 54 | 01 | 0 |
| Dec | 32 6 | 34 2 | 22 1 | 22 9 | 10 5 | 11 3 | 97 | 99 | 56 | 51 | 0 | 0 |
| Jan | 34 1 | 36 4 | 22 8 | 24 4 | 113 | 12 0 | 96 | 89 | 52 | 59 | 0 | 0 |
| Гeb | 36 2 | 34 7 | 24 1 | 25 0 | 12 1 | 97 | 95 | 80 | 56 | 73 | 0 | 30 4 |
| March | 35 5 | 33 1 | 24 9 | 25 3 | 10 6 | 78 | 79 | 82 | 70 | 77 | 22 8 | 21 1 |

 Table 14
 Mean meteorological parameters prevailed during vegetative and reproductive phases of bitter gourd

Veg Vegetative phase, Rep Reproductive phase

flower The position of female flower on the vine depends on sunshine hours and night temperature (Nitch *et al*, 1952) But Warringten and Norton (1991) reported that flower node count in cucumber were linearly related to sunshine hours

5.1.3 Days to maturity

The May sown crop took more days to picking maturity Vooren and Challa (1978) indicated that in cucumbers, earliness was strongly affected by sowing dates and night temperatures. The lower maximum temperature (30 1 $^{\circ}$ C), and lower sunshine hours (2 4 hrs) during the reproductive phase delayed the days to picking maturity. Similar observations were made by Drews *et al.* (1980), Heig (1981), Slack and Hand (1981) m cucumber

5 1 4 Number of female flowers produced

At both 75 and 90 DAS, the October sown plants produced greater number of female flowers This may be due to more sunshine hours (10 3 hrs) and low minimum temperature (21 4 °C) experienced during the flowering period Effect of date of sowing on female flower production was reported by Edmond (1930), Nitch *et al* (1952), Venketram (1963), Matsuo (1968), Kamalanathan and Thamburaj (1970), Cantliffe (1981), Ying and Li (1990)

5.1.5 Number of fruits per plant

Among the various sowings, October sowing produced considerably higher number of fruits This is due to the highest fruitset (80%), favoured by the availability of more sunshine hours (10 3 hrs), low minimum temperature (21 4° C), high morning relative humidity (80%) and lower afternoon relative humidity (59%) It is intcreating to note that the October sown crop has experienced sufficient amount of rainfall during the vegetative growth stage and a dry period during the flowring stage. No other treatment has this combination of weather, which may be the reason for the higher fruit set. Difference in fruit number due to difference in the sowing dates have been reported by Surlekov and Ivanov (1969), Heij and Lint (1982) and Desai and Patil (1984). This variation may have been due to the effect of night temperature and day length (Miller and Ries, 1958 and Heij and Lint, 1982).

516 Length of fruit

Plants sown in October produced longer fruits than the later sowings The higher sunshine hours (10 3 hrs) and the lower minimum temperature (21 4° C) experienced during pre-bearing period by the October sowing caused the increase in length This view was supported by the work of Miller and Ries (1958)

517 Girth of fruit

January sown plants produced fruits with the highest girth (16 3 cm) The increase in girth may be due to the higher maximum temperature (36 4° C) during the reproductive phase

5 1 8 Weight of fruits

The plants sown in October produced fruits with higher mean weight (88 g) The influence of favourable weather conditions for carbon assimilation is the reason for the higher fruit weight in October This was supported by Gustafasson and Weich (1991), Juzuke and Sakiyam (1991) and Marcelis (1992) The higher sunshine hours (10 3 hrs), the lower minimum temperature (21 4 $^{\circ}$ C), high morning

relative humidity (80%) and lower afternoon humidity (59%) during the reproductive phase increased the fruit weight Similar variation in fruit weight due to difference in planting date was reported by Sin *et al* (1991)

519 Yield

Plants sown in October produced significantly higher yield $(15\ 2\ t\ ha\ ^1)$ The lowest value was recorded by the plants sown during May $(7\ 6\ t\ ha\ ^1)$ This decrease in yield can be attributed to a more or less similar trend in yield attributes like size, weight and number of fruits per plant. This is to be expected, since fruit yield is the ultimate manifestation of the cumulative effect of these characters Availability of more sunshine (10 3 hrs) and the effect of cool nights (minimum temperature 21 4°C) during the reproductive phase might be the cause for the highest fruit set, fruit size and fruit weight. Effect of sowing dates on the yield was recorded by Kartalov (1970), Kmiecik and Lisiewska (1981) in cucumbers and by Khristov (1983) and Desai and Patil (1984) in melons

5 1 10 Crop weather relationship

Each crop species will have a threshold level of optimum temperature requirement, below and above of which a disturbance is induced m the metabolic processes. The trend of temperature was always on higher side particularly during summer season. Progressive increase m day temperature must have impaired the different morpho physiological processes and enzymatic behaviour controlled by thermal mechanism. In addition, higher temperature would demand the plant to undergo higher photorespiration rates, the result of which might reflect in reduced accumulation of net assimilates (Yang *et al.*, 1990). Sometimes, very high

temperature as seen during summer season cause dehydration of stigma resulting in abortion of flowers and decreased fruit set efficiency. The overall impact of the higher temperature, limits the potential productivity of the crop

In general, the maximum temperature had a positive effect on the crop throughout the crop period. This was supported by Marcelis (1994). The effect is more predominent during the flowering stage. However, the correlation was statistically not significant. Choi *et al.* (1994) reported that photosynthesis and transpiration were significantly lower at low temperatures. Where as the minimum temperature had a strong negative influence. The impact of minimum temperature on bitter gourd was marked during summer season and marginal during the other period. The minimum temperature during 45-55 days after sowing had the highest negative correlation with both the yield and total number of female flowers per plant. This view was supported by the work of Wilcox and Pfeiffer (1990).

Relative humidity during reproductive phase negatively influenced the yield of the crop. It is clear from the data that higher humidity during the reproductive phase decreased the yield of bitter gourd. It is interesting to note that though the same trend is seen, afternoon humidity had no significant correlation with both the yield and number of female flowers per plant. On the contrary to the above Andreas (1990) reported that yield increased with rise in relative humidity.

Sunshine hours during different phenophases had strong impact on the growth and yield of bitter gourd particularly Solar energy is a source of photo energy required for photosynthesis as well as thermo energy required for the morphogenetic process of plants Sunshine hours during the crop period positively influenced the performance of crop both directly and in association with other weather parameters Eventhough the variety of bitter gourd taken in the study was considered as photoperiod insensitive, the sunshine hours had considerable impact on the performance of crop by altering the growth and yield components in a favourable way with increased periods of day length. The sunshme hours during 45 55 days after sowing were positively correlated with the yield and the number of female flowers per plant. This was supported by Tesi and Nencini (1989) and Marcelis (1993).

Heavy rainfall during the flowering period caused pollen shedding and the fruit set percentage was decreased. The rainfall during 45-55 days after sowing was negatively correlated with the yield and the number of female flowers per plant.

Wind speed had no significant correlation with the yield and number of female flowers per plant

The regression equation for the total yield was

Y = 1 23 Tmin + 0 05 Trange + 0 68 SSH + 0 012 RHmorning + 23 429

where $Y = y_1 eld in t/ha$

Liebig (1989) proved that temperature has less importance than radiation Rippen and Krug (1994) estimated the yield with the help of models The vegetative growth can be estimated by quadratic regressions (Hamamoto *et al*, 1995)

5 1 11 Pests and diseases

All the crops were attacked by pest and diseases during flowering and fruit set (Palumbo *et al*, 1991) Crop sown during September, October and

November were free from the attack of *Bactrocera cucurbitae* (Coq), while *Eudioptes indica* (Saund) occurred throughout the year Mosaic disease incidence was severe in crops sown from December to February and downy mildew disease was severe in crops sown during June September sown crop was free from all diseases Pelletier (1989) reported that high humidities led to increased disease incidence, this was supported by Staub and Navazio (1993) Contrary to the above Van (1991) observed that the disease was lower in the misted compartments

Summary

JUMMARY

An experiment was conducted at the College of Horticulture Vellanikkara to study the crop weather relationship in bitter gourd, variety MC 84 during 1995 96 The biometric observations of the crop characters, flowering and yield attributes were recorded at different stages of development of the crop The incidence of pest and diseases was observed in the control plot. The observations on weather factors were recorded daily to work out the crop weather relationship.

The main findings are summarised as follows

- 1 The length of vine was significantly influenced by the sowing time. Sowing on April 15th produced plants with the highest vinc — high
- 2 February sown crops took the least number of nodes for female flower production
- 3 January and Lebruary sown plants took the least number of days to reach picking maturity
- 4 February sown plants consistently produced the highest number of female flowc at 45 DAS
- 5 January sown plants produced the highest number of female flowers at 60 DAS
- 6 October sowing gave significantly higher number of female flowers at 75 and 90 DAS
- 7 Maximum number of male flowers was recorded from the plants sown during October
- 8 The crops sown during April and December recorded the highest sex ratio

- 9 October owing produced significantly higher number of fruits
- 10 The crops sown during October recorded the highest fruit set
- 11 October sowing was significantly superior in increasing the fruit length
- 12 The highest girth truit was recorded from October sowing
- 13 The mean weight of fruit was highest in October sown crop
- 14 The sowing taken during October gave significantly higher yield
- 15 The crop weather relationship studies showed that the temperature range during 45 65 days after sowing and sunshine hours during 40 60 days after sowing were positively correlated with both total yield and number of female flowers per plant. While minimum temperature during 45 60 DAS and mean relative humidity during 45 70 DAS were negatively correlated with both total yield and number of temale flowers per plant.
- 16 The crop sown during April met with severe in idence of the pest *Bactrocera cucurbita* (Coq.)
- 17 The incidence of *Eudioptes indica* (Saund) was observed in crops throughout the year
- 18 Crop sown during December January and February showed severe hopper burn symptoms due to Amrasca biguttula biguttula (Ischida)
- 19 M all disease was severe in crop sown during January and Lebruary
- 20 The downy mildew disease was severe in the crops sown during June, July August and September

REFLRENCES

- Adams P and Hand D J 1993 I iccts of humidity and Ca level on dry matter and Ca accumulation by leaves of cucumber J hort Sci 68(5) 767 774
- Alvarez J 1989 Effect of sowing date on ethephon caused feminization in musk melon J / rt Sci 64(5) 639-642
- Andreas C 1990 Cucumbers on rockwool Gemuse 26(11) 508 512
- Ankwangbog Lim Jaewook, Seo Myeongwhoon, Rhee Hanchut, Yu Changjae Kwon kyuchil and Park Han Young 1995 Effect of planting time and setting fruit number on the growth and quality of pumpkin (*Cucurbita* moschata Duch) J abric Set **37**(1) 356 362
- Asicgbu J I 1985 Influence of planting date on growth and production of fluted pumpkin (Telfaris occidentalis Hook f) Trop Agric 62(4) 2°1 284
- Bakker J C 1991 Leaf conductance of four glass house vegetable crops as affected by air humidity Agric For Met 55(1/2) 23.36
- Benzioni A Mendlinger S Ventura, M and Huyskens S 1991 Effect of sowing dates, temperatures on germination, flowering and yield of *Cucumis metuliferus HortSci* 26(8) 1051 1053
- Bruyn J DI Sande J and Van DE 1988 Planting date for auti nn cucumber The yield for the old crop is the deciding factor for the most advanta geous planting date *Goreten en Fruits* **43**(48) 35 36
- Budder H A M Nijs, A P M Den, Speek, E J , Hasselt, P R , Van and Kuiper P J C 1991 The effect of low root temperature on growth and lipid composition of low temperature tolerant root stocked genotypes for cucumber J Pl Physiol 138(6) 661 666
- Buttrosc M S and Scdgley M 1978 Some effects of light intensity day length and temperature on growth of fruiting and non-fruiting water melon (Citrullus lanatus) Ann Bot 42 599 608

- Cimple I C.A. Rocchi P. Silice M.F. and Taggi R. 1991. Yield of cucumber and Zucchini evs. under nonheated cen houses with different covers. *Acta Hort.* **287** 443 450.
- Cantliffe D J 1981 Alteration of sex expression in cucumber due to changes in temperature light intensity and photoperiod J Amer Soc hort Sci 106(2) 33 136
- Choi K J, Chung, G C Choi W Y Han, K P and Choi, S K 1995 Effect of root zone temperatures on the mineral composition of xylem sap photo synthetic activity and transpiration in cucumber plants Hydroponics and transplant production Acta Hort 396 161 166
- Combrink N J J Jacobs G Maree P C and Jand Marais, E M 1995 Effect of relative humidity during fruit development on musk melon fruit quality J S African Soc hort Sci 5(1) 43 46
- Dinielson L.L. 1944 Effect of day length on growth and reproduction of the cucumber *Pl Physiol* 19(4) 638 648
- Desai J B and Patil V K 1984 Effect of date of sowing and irrigation on growth yield and quality of water melon J Maharashtra agric Univ 9(1) 34 37
- Desai J B and Patil V K 1985 Effect of irrigation and sowing dates on the expression of sex ratio and ield contributing parameters of water melon cv Sugar Baby Indian J Hort 42(3/4) 271 276
- Drews M 1979 Investigations into fruit development of green house cucumbers Archiv fur C irten bau 27(4) 153 164
- Drews M Heissner A and Augustin, P 1980 The yield pattern of early green house eucumbers in relation to temperature and radiation intensity Archiv fur Garten bau 28(1) 17 30
- Dunlap J R 1988 Effect of temperature and water potential on the germination of musk melon cultivars 1 App Bot 112(1) 187 194

- Dunlap J R and Mass S J 1991 Reproductive patterns of three melon cultivars in response to temperature accumulation *Report Cucurbit Genetics Cooperative* 14 61 62
- Edmond J B 1930 Seasonal variation in sex expression of certain cucumber varie ties *Proc Amer Soc hort Sci* 27 329 332
- Foti S, Mauromicale G and Cosentino, S 1991 Effects of supplementary light ing on the biological and agronomic behaviour of snap bean, cucumber and summer squash in cold green house Acta Hort 287 51-58
- Fukushima E Matsuo, E and Fujieda, K 1968 Sti 'ies on the growth behaviour of cucumber *Cucumus sativus* L I. The types of sex expression and its sensitivity to various day lengths and temperature conditions *Fac Agric Kyushu* 14 346 366
- Grimstad S O and Frimanslund E 1993 Effect of different day and night temperature regimes on green house cucumber young plant production flower bud formation and early yield *Scientia Horticulturae* 53(3) 191 204
- Gueymard C Charbonneau J and Gosselin A 1989 Profitability of supple mental lighting for green house produ ion in Quebec Paper American Society of Agricultural Engineers, No 89 3023 p 12
- Gustafasson G and Weich R 1991 Humidity and carbon dioxide balances for gree house crops Rapport Institution for Lantbrukets Buggnad Steknik Sueriges Lantbruk Suniversitent No 72 p 64
- Hall W C 1949 Effect of photoperiod and nitrogen supply on growth and reproduction in the gherkin *Pl Physiol* 24(4) 753 769
- Hamamoto, H Yesiloglu, M H and Oda, M 1995 Bulletin of the National Research Institute of Vegetables Ornamental plants and Tea Series A Vegetables and Ornamental Plants No 10 49 53
- Heij G 1981 Glass house cucumber stem elongation and earliness of fruit production are influenced by temperature and planting date Acta Hort 118 105 210

- Kartalov P 1970 Possibilities of enhancing the capacity of hot bed cucumbers Gardinarstov 12(3) 35 37
- Khristov S 1983 Suitable methods for melon forcing Gradinarska i Lozarska Nauka 20(6) 80 83
- Kim I S Okubo H and Fujeda K 1994 Studies on parthenocarpy in Cucumis sativus L III The influence of fruiting node and growth temperature on parthenocarpic fruit set in a late parthenocarpy type cucumber J Korean Soc hort Sci 35(2) 89 94
- Kitano M Hamakoga, M and Eguchi H 1994 Control of evaporative demand on transpiring plants III Transpiration and growth of cucumber under controlled evaporative demand *Biotronics* 23 105 111
- Klapwijk D 1987 Cucumber and Temperature Groenten en Fruit 42(31) 32 33
- Kmiecik W and Lisiewska, Z 1981 Effect of sowing time on cropping dates and yield quality and quantity in 4 processed cucunioer cultivars Zeszyty Naukowe Adademii Rolniezej im Hugona Kollataja W Krakowie Ogrod mictwo 8 177 193
- Kretschmer M 1995 Influence of temperature and soil water capacity on the emergence of *Cucumis sativus* L seeds Hydroponics and transplant production XXIV International horticultural Congress, Kyoto Japan 21 27, August 1994 Acta Hort 396 337 344
- Kusnetsov V V Mikulovich T P Kukino, I M, Cherepreva, G N, Herrmann R G and Kulaeva O N 1993 Changes in the level of chloroplast tran scripts in pumpkin cotyledons during heat shock *FEBS* Letters 321(2/3) 189 193
- Liebig H P 1989 Models to predict crop growth Acta Hort 248 55 68
- Lichig H P 1989 Model of cucumber growth and prediction of yields Acta Hort 248 187 191
- Lint PJAL and Heij G 1982 Night temperature and flower abortion of glass house cucumber Neth J agric Sci 0 331 339

- Dunlap J R and Mass S J 1991 Reproductive patterns of three melon cultivars in response to tempcrature accumulation *Report Cucurbit Genetics Cooperative* 14 61 62
- Edmond J B 1930 Seasonal variation in sex expression of certain cucumber varie ties *Proc Amer Soc hort Sci* 27 329 332
- Foti S Mauromicale, G and Cosentino, S 1991 Effects of supplementary light ing on the biological and agronomic behaviour of snap bean, cucumber and summer squash in cold green house Acta Hort 287 51-58
- Fukushima E Matsuo, E and Fujieda K 1968 Sti 'ies on the growth behaviour of cucumber *Cucumus sativus* L I The types of sex expression and its sensitivity to various day lengths and temperature conditions *Fac Agric Kyushu* 14 346 366
- Grimstad, S O and Frimanslund E 1993 Effect of different day and night temperature regimes on green house cucumber young plant production flower bud formation and early yield *Scientia Horticulturae* 53(3) 191 204
- Gueymard C Charbonneau J and Gosselin A 1989 Profitability of supple mental lighting for green house production in Quebec Paper American Society of Agricultural Engineers, No 89, 3023 p 12
- Gustafasson G and Weich R 1991 Humidity and carbon dioxide balances for gree house crops Rapport Institution for Lantbrukets Buggnad Steknik Sueriges Lantbruk Suniversitent No 72 p 64
- Hall, W C 1949 Effect of photoperiod and nitrogen supply on growth and reproduction in the gherkin *Pl Physiol* **24**(4) 753 769
- Hamamoto, H Yesiloglu, M H and Oda M 1995 Bulletin of the National Research Institute of Vegetables Ornamental plants and Tea Series A Vegetables and Ornamental Plants No 10 49 53
- Heij G 1981 Glass house cucumber steni elongation and earliness of fruit production are influenced by temperature and planting date Acta Hort 118 105 210

- Heij G and Lint PJAL 1982 Night temperature and fruiting of glass house cucumber (*Cucumis sativus* I) Neth J Agric Sci 30(2) 137 148
- HCISSICI A and Drews N 1985 Yield increase in green house cucumbers in relation to temperature conditions *Archiv fur Garten bau* 32(2) 40 41
- Huyskens S Mendlinger S Benzioni A and Ventura M 1992 Optimization of agrotechniques for cultivating *Momordica charantia* (Karela) *J hort Sci* 67(2) 259 264
- Ito H and Saito, T 1957 Γactors responsible for the sex expression of Japanese cucumber VI Effects of artificially controlling day length and night temperature during the various stages of seedling development in the nursery bed J Hort Ass Japan 26 1 8
- Ivanov I 1978 Effect of temperature and day length on the growing period of cucumbers Gradinarska i Lozarska N ika 15(7) 129 136
- Jacob S 1986 Effect of date of sowing and levels of irrigation on the growth and yield of bittergourd variety Priya M Sc (Ag) thesis Kerala Agricultural University, Thrissur Kerala
- Iazuka A and Sukiyama R 1991 Relationships between growth volume and respiration of cuc imber fruit attached in the vine J Jap Soc hort Sci 59(4) 745 750
- Jeong, C S, Song, Y N, Kim, J H, Kang W H and Yoo, K C 1991 Studies on contact coiling of cucumber tendrils I The effects of environmental factors and supporting materials on contact and free coiling J Korean Soc hort Sci 32(1) 17 22
- Kalyanasundaram P 1976 Evaluation of three musk melon cultivars (Cucumis melo L reticulatus S / han Hort 24(1) 18 23
- k amalanathan S and Thamburaj S 1970 Sex expression in pumpkin (Cucurbita moschata) in relation to certain climatic parameters Madras agric J 57 (11) 555 558

- Kartalov P 1970 Possibilities of enhancing the capacity of hot bed cucumbers Gardinarsiov 12(3) 35 37
- Khristov S 1983 Suitable methods for melon forcing Gradinarska i Lozarska Nauka 20(6) 80 83
- Kim I S Okubo H and Fujeda K 1994 Studies on parthenocarpy in *Cucumus* sativus L III The inf⁻¹ ience of fruiting node and growth temperature on parthenocarpic fruit set in a late parthenocarpy type cucumber *J Korean* Soc hort Sci 35(2) 89 94
- Kitano M Hamakoga, M and Eguchi, H 1994 Control of evaporative demand on transpiring plants III Transpiration and growth of cucumber under controlled evaporative demand *Biotronics* 23 105 111
- Klapwijk D 1987 Cucumber and Temperature Groenten en Fruit 42(31) 32 33
- Kmiecik W and Lisiewska, Z 1981 Effect of sowing time on cropping dates and yield quality and quartity in 4 processed cucunioer cultivars Zeszyty Naukowe Adademii Rolniezej im Hugona Kollataja W Krakowie Ogrod mictwo 8 177 193
- Kretschmer M 1995 Influence of temperature and soil water capacity on the emergence of *Cucumis sativus* L seeds Hydroponics and transplant production XXIV International horticultural Congress, Kyoto, Japan 21-27, August 1994 Acta Hort 396 337 344
- Kusnetsov V V Mikulovich T P Kukino, I M, Cherepreva, G N, Herrmann R G and Kulaeva O N 1993 Changes in the level of chloroplast tran scripts in pumpkin cotyledons during heat shock *FEBS Letters* 321(2/3) 189 193
- Liebig H P 1989 Models to predict crop growth Acta Hort 248 55 68
- Liebig H P 1989 Model of cucumber growth and prediction of yields Acta Hort 248 187 191
- Lint PJA1 and Heij G 1982 Night temperature and flower abortion of glass house cucumber Neth J agric Sci 0 331 339

- l yutova M J and Kamontseva I E 1992 Increase in thermostability of ferrodox in NADP reductase from cucumbei leaves under the influence of heat shock (heat hardening) Soviet Pl Physiol 39(5/1) 617 622
- Maeda Martinez C 1989 Cucamber production in hydroponic culture in a green house Informes de Investigation CENID RASPA 399 418
- Malinino M I and Alekseeva E N 1988 Effect of variable temperatures on the germination of melon seeds. *Genetike i selektsii* 118 104 109
- Marcelis L F M 1992 Non destructive measurements and growth analysis of the cucumber fruits J hort Sci 67(4) 457 464
- Marcelis I F M 1993 Fruit growth and biomass allocation to the fruits in cucumber I Effect of fruit load and temperature Scientia Horticultura 54(2) 107 121
- Marcelis L F M 1993 Fruit growth and biomass allocation to the fruits in cucumber 2 Effect of irradiance Scientia Hornculturae 54(2) 123 130
- Marcelis L F M 1994 A simulation model for dry matter partitioning in cucumber Ann Bot 74(1) 43 52
- Mircelis I Γ M 1994 Effect of fruit growth, temperature and irradiance on biomass allocation to the vegetative parts of cucumber Neth J agric Sci 42(2) 115 123
- Marcelis L F M and Hofman Eijer, L R 1993 Effect of temperature on the growth of individual cucumber fruits *Physiologia plantarum* 87(3) 321 328
- Marcelis L Γ M Heuvelink E and Koning A N M D 1989 Dynamic simula tion of dry matter distribution in green house crops *Acta Hort* 248 269 276
- Markovsakaya E F 1994 Adaptation of cucumber plants to temperature. The ontogenetic aspect. Russian J. Pl. Physiol. 41(4):517-521

- Matsuo F 1968 Studies on photo periodic sex differ ination in cucumber *Cucumis sativus* L I Effect of inperature and photoperiod on sex differentiation J Fac Agre Kyushu 14 483 506
- Mcglashan D H and Fielding, W J 1990 Effects of planting date and spacing on yield of muskmelon cultivars at Bodles Jamaica Proc Inter Amer Soc Trop Hort 34 71 72
- Miller C H and Ries, S K 1958 The effect of environment on fruit development of pickling cucumbers *Proc Amer Soc Hort* 71 475 479
- Mulkey W A and Talbot, T P 1993 Varieties, planting dates and spacing for high yield Zucchini summer squash Lonisiana Agriculture 36(1) 17 19
- Nandpuri K S and Lal T 1978 Varietal response to date of planting in musk melon Veg Sci 5(1) 8 14
- Nandpuri K S Lal T and Singh S 1976 Vegetative and reproductive be haviour of musk melon as studied under diverse conditions Indian J Hort 33(3) 246 51
- Nitch J P Kurtz E B Liverman, J L and Went Γ W 1952 The development of sex expression in cucurbit flowers Amer J Bot 39 32-43
- Oda M Tsuji K Ichimurak and Sasaki H 1993 Effects of humidity and soil moisture content on chlorophyll uorescence of cucumber seedlings exposed to high air temperature J Jap Soc hort Sci 62 2) 399 405
- Palkin, Yu I 1987 Effect of air and ground temperature on the growth and pro ductivity of cucumber in a controlled condition in a phytotron Agrofizio logicheskie Osnovy Ovoschehevodstva V Phenochnykn Teplistsakh V Nostopehnot Sibiri Ivkutsk USS Referactivnyi Zhurnail 12(55) 329
- Palumbo J C Fargo W S and Bonjour, E L 1991 Colonization and seasonal abundance of squash bugs (Heteroptera Coreidae) on summer squash with varied planting dates in Oklahoma J Eco E i mol 84(1) 224 229
- Pelletier B 1989 Cucumbers in soil less culture Control of humidity in the green house by misting Infos 57 68

- Ramachandran C 1978 Genetic variability correlation studies and path coefficient analysis in Bittergourd (Momordica charantia L) M Sc Hort thesis Kerala Agricuttural University Thrissur, Kerala
- Rippen H and Krug, H 1994 Analysis of biological and monetary results in protected vegetable production related to cultivation techniques and site I Analysis of growth and yield *Gartenbauwissenschaft* 59(4) 158 166
- Sanden, P A C M Van De and Veen B W 1992 Effect of air humidity and nutrient solution concentration on growth, water potential and stomatal conductance of cucumber seedlings *Scientia Horticulturae* **50**(3) 173 186
- Scheunemann C Schonhof I Vogel G and Frohlich H 1990 Influence of clected factors for the timing of fruit vegetables Acta Hort 267 339 347
- S hroder J and Drews, M 1982 Et at of date of planting on the earliness and total yield of green house cucumber and tomato. Institute fur Gemuse produktion. *Grocsheeren* 29(9) 260 266
- Scott G W 1933 Sex ratios and fruit production studies in bush pumpkins Proc Amer Soc Hort Sci 30 520 525
- Sharma R R and Nath, P 1971 A comparative study on sex expression and sex ratio in common melons *Madras agric J* 58(7) 578 586
- Shi Y L Sun Y Z Yu G M and Cai, O Y 1991 Effects of temperature on photosynthesis an ' the transpiration and distribution of ¹⁴C photosyn thates in cucumber *Acta Hort Nuclear Sinica* 5(4) 219 223
- Singh S N 1956 Studies in sex expression and sex ratio in luffa species Indian J Hort 15(2) 66 71
- Slack G and Hand D W 1981 Control of air temperature for cucumber production Acta Hort 118 175 186

- Suvastavi VK and Suvastava I S 1976 Genetic parameters, correlation cochucients and path coefficient analysis in bittergourd (Momordica chicrantia I j Indian J Hort 33(1) 66-70
- Staub J I and Navazio J P 1993 Temperature and humidity affect pillowy fruit disorder in cucumber Hort Sci 28(8) 822 823
- Surclekov P and Ivanov L 1969 Influence of sowing date on cucumber seed yields *Gradinarstos* 11(12) 14-18
- Suzuki H. Yoshida F. Fanaka S and Tanakamaru S 1991 The effect of fluctuating light intensity on crop growth Tech Bull Fac Agric Kagawa University 43(1) 57.63
- Likano T 1991 Effect of root zone temperature by solution warming on the growth of tom to and melon plants in nutrient film technique *Proc Int* Symp Appl Tech of Greenhouse Beijing, China 244 248
- Tanis C 1990 Cucumbers Plant age influences yield and regularity Grot en en Fruit 45(34) 43
- Tesi, R and Neucimi, A 1989 Response of F₁ Zucchini hybrids to low tempera ture Acta Hort 287 191 196
- Thankaman C.K. 1987 Lifect of time of sowing and levels of imigation on the growth and yield of Snakegourd. M.Sc. (Ag.) thesis, Kerala Agricultural University. Thrissur, Kerala.
- Tiedjens V A 1928 Sex ratios in cucumber flowers as affected by different conditions of soil and light J agric Res 36 721 746
- Toki 7 1978 Effect of varying hight temperature on the growth and yields in cucumber Acta Hort 87 249 255
- Ulfelon JAMV 1982 Temperature with cucumbers. Groenien en Irrat 37(28) 57

Ł

- Ullelen, J A M V 1988 Must the temperature regime for cucumber be adjusted? Groenten en 1 ruit 43(26) 26 27
- Utfelen JAMV 1989 Cucumber Temperature regime influence the growth habit truit colour and shelf life Groenten en I ruit 45(23) 38 39
- Van II G 1991 Research on cucumbers Gain in yield does not make misting profitable Groenten en 1 ruit 1(16) 28-29
- Vegeter J 1990 Cucumber High day temperature at the starts is financially interesting Groeinen en Fruit 46(25) 76-77
- Venketram 1 M 1963 Studies in sex expression in the spakegourd with special refurence to the influence of photoperiod and growth substances M Sc (Ag) thesis University of Madras, Madras
- Vooren J V D 1980 Effect of day and night temperature on earliness and fruit production in cucumber Acta Hort 118 187 189
- Vooren J V D and Challa, H 1978 Influence of varying night temperatures on a cucumber crop Acta Hort 87 249 255
- Walerer D.R. 1993 Influence of planting date and row covers on yield and economic value of mush melons. Can J. Pl. Sci. 73(1) 281 288
- Wawrzyniak, J 1988 The effect of different cultivation methods on the yield and harvesting dates of glasshouse grown tomatoes, cucumbers and capsicums Roczniki Akademii Rolniczej u poznaniu Oorodnictao 189(15) 231 241
- Welter S.C. Rosenheim J.A. Johnson, M.W., Mau, R.F.L. and Gusukuma Minuto, L.R. 1989. Effects of Thrips palm. nd western flower thrips (Thysanopteral Thripidae) on the yield, growth and carbon allocation pattern in cucumbers. J. Eco. Entomol. 21(1/2) 69-72.
- Whitaker T W 1931 Sex ratio and see expression in the cultivated cucurbits *truer J Bot* 18(5) 359 366

- Wilcox, G F and Pfeiffer, C L 1990 Temperature effect on seed germination seeding root development and growth of several vegetables J Pl Nutr 13(11) 1393 1403
- Yang, X, Short, T H, Fox, R D and Bauerle, W I 1990 Transpiration, leaf temperature and stomatal resistance of a green house cucumber crop Agricultural and Forest Meteorology 51(3/4) 197-209
- Ying, Z T and Li, S X 1990 The relation of sex expression to ethylene evolution and oxidase activity in Lagenaria leucantha and Cucumis sativus Acta Ilori 17(1) 51 58
- Yoshida, S and Eguchi, H 1989 Effect of root temperature on gas exchange and water uptake in intact roots of cucumber plants (Cucumus sativus L) in hydroponics Biotronics 18 15-21

* Originals not seen

Appendices

| Fraction | Per cent composition | Procedure adopted | | |
|---|----------------------------------|--|--|--|
| 1 Mechanical composit | tion | | | |
| Coarse sand Fine sand Silt | 16 18 27 10 10 00 36 20 | Robinsons International Pipette method | | |
| Clay Textural class | 30 20 | ISSS System | | |
| 2 Physical constants of | f the soil | | | |
| Field capacity (0 3 hars) | 19 23 | Pressure Plate apparatus | | |
| Moisture percentage at 15 bars | 10 90 | Pressure Plate apparatus | | |
| Bulk density (g cm ³) | 1 41 | Core method | | |
| Particle density (g cm ³) | 2 18 | Pycnometer method | | |
| 3 Chemical properties | | | | |
| Organic carbon (%) | 0 47 | Walkley and Black rapid titration method | | |
| Available Nitrogen (kg ha ¹) | 0 058 | Alkaline permanganate method | | |
| Available Phosphorus (kg ha I) | 0 003 | Chlorostannous reduced molybdophosphero blue colour method in hydrochloric acid system | | |
| Available Potassium (kg ha ¹) | 0 008 | Flame photometry, Neutral normal ammonium acetate extraction | | |
| Soil reaction (pH) | 54 | Soil water suspension of 1 2 5 | | |
| Electrical conductivity (mmhos cm ⁻¹) | 0 35 | Soil water extract of 1 2 5 | | |

APPENDIX II

Analysis of variance for vine length 30 DAS, 45 DAS, 60 DAS node at which the the first female flower was produced and the days to picking maturity

| Source | Degrees of freedom | Mean square | | | | | |
|-------------|--------------------|-------------|---------|---------|-------------------------------|--------------------|--|
| | needom | Vine length | | | Node at which first female | Days to picking | |
| | | 30 DAS | 45 DAS | 60 DAS | flower was produced | maturity | |
| Replication | 2 | 184 75 | 322 11 | 1079 36 | 7 195 | 0 75 | |
| Treatment | 11 | 269 61* | 279 66* | 679 42* | 10 69* | 3 16* | |
| Error | 22 | 52 17 | 103 81 | 390 88 | 4 315 | 1 023 | |

* Significant at 5% level

APPENDIX III Analysis of variance for the number of female flowers number of male flowers sex ratio, number of fruits and fruitset

| Source | Degree of freedom | Mean square | | | | | | |
|-------------|----------------------|------------------|-------------------|-----------|---------------------|----------|--|--|
| | needom | Number of female | Number of male | Sex ratio | Number of fruits | Γruitset | | |
| Replication | ı 2 | 23 88 | 165 08 | 22 80 | 13 78 | 0 056 | | |
| Treatment | 11 | 20 42* | 12410 25* | 17 07* | 19 63* | 26 11* | | |
| Error | 22 | 0 265 | 178 0 8 | 5 71 | 3 48 | 0 397 | | |

* Significant at 5% level

APPENDIX-W Analysis of variances for the length, girth and weight of fruits and yield (kg/plant) -----Degree of freedom Source Mean square Length of fruit Weight of fruit Girth of Yicld kg/plant fruit Replication 2 34 2 6 03 4 78 54 53 **T**reatment 21 14* 121 36* 14 33* 11 2 33 22 6 18 49 8**9** 0 639 Lrror 4 81 ----- - -

* Significant at 5% level

CROP WEATHER RELATIONSHIP STUDIES IN BITTER GOURD

By P. LINCY DAVIS

ABSTRACT OF A THESIS

Submitted in partial fulfilment of the requirements for the degree of

MASTER OF SCIENCE IN AGRICULTURE

Faculty of Agriculture Kerala Agricultural University

Department of Agricultural Meteorology COLLIGE OF HORTICULTURE Vellanikkara Thrissur 1996

ABSTRACE

CROP WIATHER RELATIONSHIP STUDIES IN BITTLE GOURD VARIETY MC 84

An experiment was conducted during 1775-96 at the College of Horticulture. Vellinikkara to find out the optimum date of sowing and to study the crop-weather relationship in bitter gourd variety MC 84. The experiment was laid is rind mixed this down a sith 7 replicitions. The transition is on isted in welve dates of sowing starting from April 15th, 1995 and ending in March, 15th, 1996. For each and every treatment one control plot was maintained

The biometric observations of the crop growth characters, flowering and yield attributes were taken at different stages of development of the crop. The observations on the incidence of pests and diseases were recorded from the control plots. The observations on weather elements were recorded daily.

Oscillowing is the structure of the structure of the set of the structure of the set of

The crop weather relationship studies snowed that the temperature range during 45 to 65 DAS and sanshine hours during 40 60 DAS were positively correlated with both total yield and number of female flowers per plant while minimum temperature during 45 60 DAS and mean relative humidity during 45 70 45 C i T i by related v (b both total vell to Frid her of find her per plant Crop sown during September October and November were free from the intrick of *Bactrocera cucurbitae* (Coq.) While *Eudioptes indica* (Saund.) occurred throughout the year. Mosaic disease incidence was severe in crops sown from Delemler to February downy mildew disease was severe in crops sown during June But September sown crop was free from diseases.

~