SEED INVIGOURATION FOR YIELD ENHANCEMENT

IN GRAIN COWPEA (Vigna unguiculata L. Walp)

by

ANJU. B. RAJ (2017-11-041)

THESIS

Submitted in partial fulfilment of the requirements for the degree of

MASTER OF SCIENCE IN AGRICULTURE

Faculty of Agriculture Kerala Agricultural University



DEPARTMENT OF AGRONOMY COLLEGE OF AGRICULTURE VELLAYANI, THIRUVANANTHAPURAM- 695 522 KERALA, INDIA

DECLARATION

I, hereby declare that this thesis entitled "SEED INVIGOURATION FOR YIELD ENHANCEMENT IN GRAIN COWPEA (Vigna unguiculata L. Walp)" is a bonafide record of research work done by me during the course of research and the thesis has not previously formed the basis for the award to me of any degree, diploma, associateship, fellowship or other similar title, of any other University or Society.

ANJU.B.RAJ (2017 - 11 - 041)

Place : Vellayani Date : 20/7/2019 П

CERTIFICATE

Certified that this thesis entitled "SEED INVIGOURATION FOR YIELD ENHANCEMENT IN GRAIN COWPEA (*Vigna unguiculata* L. Walp)" is a record of research work done independently by Ms. ANJU. B. RAJ under my guidance and supervision and that it has not previously formed the basis for the award of any degree, diploma, fellowship or associateship to her.

Place : Vellayani Date : 20/7/2019

Zard

Dr. Sheeja K Raj (Major Advisor, Advisory Committee) Assistant Professor (Agronomy) Department of Agronomy College of Agriculture, Vellayani

CERTIFICATE

the undersigned members of the advisory committee of We, Ms. ANJU. B. RAJ a candidate for the degree of Master of Science in Agriculture that the thesis entitled **"SEED** with major in Agronomy, agree INVIGOURATION FOR YIELD ENHANCEMENT IN GRAIN COWPEA (Vigna unguiculata L. Walp)" may be submitted by Ms. ANJU. B. RAJ in partial fulfilment of the requirement for the degree.

Dr. Sheeja K Raj

Dr. Sheeja K Raj (Chairman, Advisory Committee) Assistant Professor (Agronomy) Department of Agronomy College of Agriculture, Vellayani

Dr. K.Prathapan (Member, Advisory Committee) Professor (Agronomy) Coconut Research Station Balaramapuram

Dr. O. Kumari Swadija (Member, Advisory Committee) Professor (Agronomy) and Head Department of Agronomy College of Agriculture, Vellayani

Dr. N.V. Radhakrishnan (Member, Advisory Committee) Professor (Plant Pathology) and Head Coconut Research Station Balaramapuram

IV

ACKNOWLEDGEMENT

V

I bow my head before God Almighty for all the bountiful blessings he has showered on me at each and every moment without which this study never has seen light.

Foremost, I would consider myself lucky to have worked under the guidance of **Dr. Sheeja K Raj**, Assistant Professor, Department of Agronomy and Chairman of my advisory committee without her sincere guidance, constant encouragement, valuable suggestions and moral support throughout my post graduate programme, this task would not have been accomplished. I am much obliged to her keen interest and unfailing patience which greatly facilitated the preparation of this thesis.

My sincere thanks to **Dr. O. Kumari Swadhija**, Professor and Head, Department of Agronomy, for her inspiring guidance, precious advice, critical scrutiny and whole hearted cooperation throughout the course of investigation.

I express my sincere gratitude to **Dr. N.V. Radhakrishnan**, Professor (Plant Pathology)and Head, Coconut Research Station, Balaramapuram and member of my advisory committee for his expert suggestions and critical evaluation of the thesis.

I am equally thankful to **Dr. K. Prathapan**, Professor (Agronomy), Coconut Research Station, Balaramapuram and member of my advisory committee for his everwilling help and suggestions regarding the crop and the conduct of the experiment.

I would like to thank **Dr. Sheela K. R., Dr. Sansamma George** and **Dr. Elizabeth K Syriac**, Professor and Head (Retd.), Department of Agronomy for their proper guidance and constant support throughout the course of the study.

I am greatly thankful to all faculty members of the Department of Agronomy and labourer's and supporting staff of Coconut Research Station, Balaramapuram for their guidance and support throughout my research work. I duly acknowledge the encouragement, help, love and moral support by my dear class mates Abuji, Gopan, Dhanu, Cipla, Liz, Amala Chechi, Susu, S, Nami, Reni, Amal, Yamu, Golu and Bindhu. I am also indebted to express my thanks to Merin chechi, Pooja chechi, Ajmalikka, Dhana chechi, Lekshmi chechi, Gritta chechi, Anjana Chechi, Ishrath Itha and Sheeba Chechi for their hearted support throughout my research work.

Words are inadequate to express my thanks to my beloved friends Sayu, Cibi, Susan, Ponni, Ammu, Arya, Aiswarya, Swathy, Arunima, Thasmi, P.V, Deeptha, Aswathy, Keerthana, P.R., Vava, Kavya, Riyaz, Sooraj and Aju for their constant support, love, care and for the happiest moments we cherished together.

I acknowledge with high sense of regards, to my father Sri. C. S Rajendrakumar, Smt. Bindhu S and my brother Amal B Raj who has been a great support during every stages of my life and filling the confidence in me to be optimistic during every hurdle and inspired me to follow my dreams.

I once again express my sincere gratitude to all those who helped me in one way or another in the successful completion of this venture.

At the end, I bow down my head before the almighty who has shown a beam of spiritual light in the darkness. I still seek his blessings to proceed further.

ANJU. B. RAJ

VII TABLE OF CONTENTS

Sl. No.	Title	Page No.
1	INTRODUCTION	2-3
2	REVIEW OF LITERATURE	5-17
3	MATERIALS AND METHODS	19-38
4	RESULTS	40-86
5	DISCUSSION	88-117
6	SUMMARY	119-123
7	REFERENCES	125-149
8	ABSTRACT	151-153
9	APPENDIX	155

LIST OF TABLES

Table No.	Title	Page No.
1.	Physicochemical properties of the soil before the experiment	21
2.	Effect of seed invigouration treatments on germination parameters	41
3.	Effect of seed invigouration treatments on seedling growth and vigour index of grain cowpea	45
4.	Scoring to identify the best seed pelleting and seed priming treatments for field experiment	48
5.	Effect of seed invigouration treatments on field emergence, %	51
6.	Effect of seed invigouration treatments on plant height of grain cowpea, cm	52
7.	Effect of seed invigouration treatments on number of branches and green leaves per plant of grain cowpea	53
8.	Effects of seed invigouration treatments on dry matter production of grain cowpea, g per plant	55
9.	Effect of seed invigouration treatments on LAI at 30 DAS and 60 DAS	56
10.	Effect of seed invigouration treatments on chlorophyll content of leaves at 30 DAS and 60 DAS, mg g ⁻¹	57
11.	Effect of seed invigouration treatments on crop growth rate and relative growth rate of grain cowpea	60
12.	Effect of seed invigouration treatments on nodule parameters of grain cowpea at 50 per cent flowering	63
13.	Effect of seed invigouration treatments on yield attributes of grain cowpea	67
14.	Effect of seed invigouration treatment on yield and harvest index of grain cowpea	68
15.	Effect of seed invigouration treatments on crude protein content of seed, %	71

C

VIII

Table No.	Title	Page No.
16.	Effect of seed invigouration treatments on N uptake by crop at harvest, kg ha ⁻¹	75
17.	Effect of seed invigouration treatments on P uptake by crop at harvest, kg ha ⁻¹	76
18.	Effect of seed invigouration treatments on K uptake by crop at harvest, kg ha ⁻¹	77
19.	Effect of seed invigouration treatments on Zn uptake by crop at harvest, kg ha ⁻¹	78
20.	Effect of seed invigouration treatments on B uptake by crop at harvest, kg ha ⁻¹	79
21.	Effect of seed invigouration treatments on percentage disease index of anthracnose	81
22	Effect of seed invigouration treatments on economics of cultivation	82
23.	Effect of seed invigouration treatments on organic carbon and available N, P and K status of soil after the experiment, kg ha ⁻¹	84
24.	Effect of seed invigouration treatments on available Zn and B status of soil after the experiment, mg kg ⁻¹ soil	86

IX

LIST OF FIGURES

Figure No.	Title	Page No.
1	Weather data during the crop season $(10/11/2018$ to $4/02/2019)$	20
2	Lay out of experimental field	29
3	Effect of seed invigouration treatments on DMP at 30 DAS, 60 DAS and harvest, g per plant	94
4	Effect of seed invigouration treatments on LAI at 30 DAS and 60 DAS	94
5	Effect of seed invigouration treatments on total chlorophyll content of leaves at 30 DAS and 60 DAS, mg g^{-1}	97
6	Effect of seed invigouration treatments on total number of nodules and effective nodules per plant	97
7	Effect of seed invigouration treatments on nodule fresh and dry weight of grain cowpea, g per plant	102
8	Effect of seed invigouration treatments on number of pods per plant	102
9	Effect of seed invigouration treatments on seed yield, kg ha ⁻¹	108
10	Effect of seed invigouration treatments on total N, P and K uptake by crop, kg ha ⁻¹	108
11	Effect of seed invigouration treatments on total Zn and B uptake by crop, kg ha ⁻¹	112
12	Effect of seed invigouration treatments on available N, P and K status of soil after the experiment, kg ha ⁻¹	112
13	Effect of seed invigouration treatments on available Zn and B status of soil after the experiment, mg kg ⁻¹ soil	117
14	Effect of seed invigouration treatments on net income of grain cowpea, $\mathbf{\xi}$ ha ⁻¹	117

Х

LIST OF PLATES

Plate	Title	Page No.
No.		
1.	General view of the pot culture experiment	25
2.	General view of the experimental field	30
3.	Performance of best pelleting treatments (T ₃ and T ₄)	90
4.	Performance of best priming treatments (T ₇ and T ₈)	91
5.	Nodulation in T_4 (seed priming with ZnSO40.05 per cent for 4 h) at 50 per cent flowering compared to control	101
6.	Performance of best treatment T ₄ (seed priming with ZnSO ₄ 0.05 per cent for 4h) at different growth stages	107

11

X1 .

÷.

LIST OF APPENDICES

0

SI No.	Title	Appendix No.	
1.	Weather data during the crop season	1	
	(10/11/2018 to 4/02/2019)		

XI1

LIST OF ABBREVIATIONS

ANOVA	:	Analysis of variance
В	:	Boron
B: C	:	Benefit cost
CaNO ₃	:	Calcium nitrate
CD (0.05)	:	Critical difference at 5 % level
CMC	:	Carboxy methyl cellulase
CGR	:	Crop growth rate
CRG	:	Coefficient of rate of germination
CuSO ₄	:	Copper sulphate
DAP	:	Diammonium phosphate
DAS	:	Days after sowing
DMP	:	Dry matter production
dS m ⁻¹	:	deci Siemens per metre
day-1	:	Per day
EC	:	Electrical conductivity
EDTA	:	Ethylenediaminetetraacetic acid
et al.	:	Co-workers/ Co-authors
FeSO ₄	:	Ferrous sulphate
FYM	:	Farm yard manure
Fig.	:	Figure
g	:	Gram
g ⁻¹	:	Per gram
GI	:	Germination index
GP	:	Germination percentage
GRI	:	Germination rate index
h	:	Hour

XIII

ha	:	Hectare
ha ⁻¹	:	Per hectare
HC1	:	Hydrochloric acid
H ₃ BO ₃	:	Boric acid
ISTA	:	International seed testing association
K	:	Potassium
KAU	:	Kerala Agricultural University
KCl	:	Potassium chloride
KH ₂ PO ₄	:	Potassium dihydrogen phosphate
kg	:	Kilogram
kg ⁻¹	:	Per kilogram
KNO3	:	Potassium nitrate
L	:	Litre
LAI	:	Leaf area index
М	:	Molar
m ²	:	Square metre
MDG	:	Mean daily germination
mg	:	Milligram
MGT	:	Mean germination time
MgNO ₃	:	Magnesium nitrate
mm	:	Millimetre
mL	:	Millilitre
Ν	:	Nitrogen
$Na_2S_2O_3$:	Sodium thiosulphate
NS	:	Not significant
No.	:	Number
Р	:	Phosphorus
pH	:	Potenz hydrogen
RBD		Randomized block design
RGR	:	Relative growth rate

XIV

¥		
S	:	Sulphur
SG	:	Speed of germination
SVI I	:	Seedling vigour index I
SVI II	:	Seedling vigour index II
SEm	:	Standard error of mean
T ₅₀	:	Time to 50 per cent germination
viz.,	:	Namely
Zn	:	Zinc
ZnO	:	Zinc oxide
$Zn_3(PO_4)_2$:	Zinc phosphate
Zn-Lys	:	Zinc lysine
ZnSO ₄	:	Zinc sulphate

LIST OF SYMBOLS

%	:	Per cent
@	;	at the rate of
°C	:	Degree Celsius
μ	:	Micro
₹	:	Rupee

XV

Introduction

1. INTRODUCTION

Pulses are quick growing leguminous food crop after cereals, being the affordable and fastest means to enhance the protein production in developing countries. About 15 per cent of the dietary protein is met from pulses in India as against nine per cent in the world. According to World Health Organization, the dietary requirement of pulses per day per person is 80 g (ASSOCHAM, 2012).

Pulse production in Kerala is not sufficient to meet the dietary requirement of our people. The major constraint in pulse production is the low productivity that emphasis the necessity for the adoption of improved management techniques.

Cowpea (*Vigna unguiculata* (L.) Walp is the most widely cultivated pulse crop of Kerala. It is an important multipurpose grain legume crop which performs well as pure and as intercrop. Although cowpea is grown throughout the year, over a variety of farming situations, a large gap exists between the supply and demand for grain cowpea within the state. Thus, there is an urgent need to boost the production and productivity of grain cowpea.

There are certain challenges which reduce the yield and productivity of grain cowpea. The major challenges noticed are flower shedding, poor pod and seed setting and shrivelling of grains. These problems may be ascribed to the deficiencies of major and minor nutrients or due to biotic and abiotic stresses. Deficiencies of micronutrients especially zinc (Zn) and boron (B) are widely noticed in pulses. Zinc plays a vital role in plant metabolism and is known to be involved in nodule formation and improved N fixation (Shukla and Yadav, 1982). Boron is imperative for cell division, elongation and cell wall development in plants. It is also needed for the maintenance of nodule cell wall, membrane structure and development of symbiosome (Bolanos *et al.*, 2001). Since B plays a significant role in the development of B. Its deficiency caused flower drop and reduced fruit set due to the malformation of reproductive tissues and its effect on pollen germination. Boron deficiency also restricts the plant response to nitrogen (N) because N intensifies the demand for boron. Hence, application of Zn and B can enhance the

yield by reducing the flower drop and enhance the pod and seed setting in grain cowpea.

Soil and foliar application are the most common means of micronutrient application to crops. But there are some limitations in the adoption of these two methods. With respect to soil application, since the quantity of micronutrient applied is very less, it is difficult to spread uniformly over the soil. Though the foliar application is effective in correcting the micronutrient deficiencies, it is too laborious. Seed priming and pelleting with micronutrients are the two simple inexpensive strategies for overcoming these problems. There are several advantages to this approach: the effect of uneven application of micronutrients to the soil can be avoided, initial uptake and the nutrient availability in the early life cycle of the plant is guaranteed and the amount required is very less. Moreover, it is cost effective than soil and foliar application.

Inconsistent rainfall, degraded soils, inferior quality seed and changing climatic scenario contribute to a condition where better crop establishment and yield are often the exemption rather than the rule. These unfortunate events ultimately lead to crop failure, which makes crop production expensive. Seed pelleting and priming are the two cost effective seed invigouration methods that can be safely employed for pulse crops to enhance the germination, seedling establishment and seed yield. Seed invigoration is relatively a novel term and has been interchangeably used for both seed priming and seed pelleting (Farooq *et al.,* 2009). Seed invigouration with micronutrients ensures better stand establishment, increased seedling vigour, disease and stress tolerance and increased yield.

With this back ground, the present study entitled "Seed invigouration for yield enhancement in grain cowpea (*Vigna unguiculata* L.Walp)" was carried out with the following objectives.

- To assess the effect of seed invigouration with zinc sulphate and borax on grain cowpea.
- To evaluate its effect along with *Trichoderma viride* on growth and yield of the crop.

Review of Literature

2. REVIEW OF LITERATURE

Cowpea (*Vigna unguiculata* (L.) Walp is an important multipurpose pulse crop which performs well as pure and inter crop in coconut garden. In Kerala it is mostly cultivated under rainfed condition in rice fallows and marginal lands. Deficiencies of micronutrients especially Zn and B have been widely reported in pulses. Seed priming and pelleting with micronutrients are the two simple inexpensive strategies for micronutrient application.

Many investigators have explained the mechanism of better stand establishment, increased seedling vigour, disease and stress tolerance and increased yield due to seed invigouration techniques. The current state of knowledge regarding the effect of Zn and B on plant growth, nodulation, physiological parameters, yield and quality, effect of seed invigouration in crop production, its effect on germination and seedling vigour, growth and yield parameters and yield of crop plants and the effect of *Trichoderma* seed treatment in pulses are reviewed in this chapter.

2.1 EFFECT OF ZINC ON PLANT GROWTH

Zinc plays a major role in plant growth and development. Stevenson and Cole (1999) reported that a healthy plant contain 27 to 150 mg Zn kg⁻¹ plant biomass. Deficiency of Zn causes chlorosis, sterility, reduction in leaf size and reduction in spikelet number (Cakmak, 2000). Zinc also have a significant role in plant metabolism and synthesis of auxins, carbohydrate, phosphate and nucleic acid (Latef *et al.*, 2017).

Zinc is an important constituent of enzymes and proteins. It is the only metal element present in all the six enzyme classes, oxidoreductases, transferases, hydrolases, lyases, isomerases and ligases (Auld, 2001). It also acts as the co-factor of enzymes and stabilizes the structure of proteins (Evans and Halliwell, 2001). It also plays a vital role in stomatal regulation and maintaining an ionic balance in plant system (Baybordi, 2006). Zinc is also involved in chlorophyll production, pollen function, fertilization and germination (Pandey *et al.* 2006; Cakmak, 2008).

Zinc content in newly developed radicles and coleoptiles were much higher up to 200 mg kg⁻¹ (Ozturk *et al.*, 2006). The high concentration of Zn indicates the role of Zn in physiological processes *viz.*, protein synthesis, cell elongation, membrane function and resistance to abiotic stresses in early seedling development.

Marschner (1995) reported that higher seed Zn content during germination and seedling development stage expressed greater resistance to soil-borne pathogens, thus ensured good crop stand and better yield.

2.2 EFFECT OF BORON ON PLANT GROWTH

Boron is considered to be an essential micronutrient element for plant growth and development. Boron deficiency leads to several physiological damages in plant. It is considered to be essential for sugar transport, synthesis of cell wall, cell wall structure, metabolism of carbohydrate, RNA, phenol and indole acetic acid, respiration and membrane integrity (Parr and Loughman, 1983).

Boron is essential for maintaining the structural integrity of plasma membrane. Boron enhanced the uptake of K^+ ion and membrane bound ATPase activity which caused the hyperpolarization of plasma membrane. Serrano (1989) observed that the driving force for K^+ influx was increased by the pumping activity of membrane and hyperpolarization. Schon *et al.* (1990) observed an enhancement in the opening and closing of stomata by increased K^+ ion influx due to boron in dayflower (*Commelina communis*). Cheng and Rerkasem (1993) opined that plasma membranes are highly leaky and lost their structure due to B deficiency.

Boron is involved in the functioning of plant reproductive tissues. Marschner (1995) reported that B is found to be essential for pollen tube germination, cell elongation, cell division, male flower sterility and fruit and seed formation in plants. Aslam *et al.* (2002) reported that B nutrition leads to better pollination, seed setting and lower spikelet sterility, which finally contributed to higher grain yield in rice cultivars. Tariq and Mott (2007) pointed out that B deficiency during flowering prevents the pollen tube growth which causes pollen sterility, flower drop and poor pod setting. Boron deficiency was more under dry weather and low moisture conditions and its deficiency reduced the number of pollen grains, pollen germination and filling up of grains. It was also observed that foliar nutrition of B enhanced the flower development, pollen grain formation, pollen viability, pollen tube growth and seed development in green gram (Praveena *et al.*, 2018).

Rerkasem (1996) reported that the growing points *viz.*, root tips, new leaves and buds required higher amount of B than mature tissues. Dell and Huang (1997) pointed out that B deficiency in soil retards root elongation, cell division in the root tip, leaf expansion and reduction in photosynthesis. Boron is also involved in root growth (Moeinian *et al.*, 2011) and impart stress tolerance in plant and enhances grain production (Hussain *et al.*, 2012).

2.3 EFFECT OF ZINC AND BORON ON NODULATION IN PULSES

Boron had significant effect on symbiotic N fixation. Bolanos *et al.* (1994) reported that absence of B in the culture medium resulted in reduction in the number of nodules and variations in nodule development.

Boron is essential for the cell wall maintenance of nodule and symbiosome development (Bolanos *et al.*, 2001). Subasinghe *et al.* (2003) observed that B had a positive effect on nodulation and observed that up to 4 ppm, B enhanced the dry matter content and nodulation, but beyond 4 ppm it had negative impact. Noor and Hossain (2007) also revealed that B is essential for nodulation and N fixation in legumes. Application of B 0.5 kg ha⁻¹ significantly enhanced the N fixation in cowpea and ground nut by 89 per cent and 126 per cent, respectively over control, however higher dose (1 kg ha⁻¹) significantly reduced the N fixation in cowpea and ground nut by 89 per cent and 126 per cent, respectively over control, however higher dose (1 kg ha⁻¹) significantly reduced the N fixation in cowpea and groundnut (Yakubu *et al.*, 2010). Parry *et al.* (2016) reported that application of 30 kg S + 2 kg B ha⁻¹ recorded higher number of nodules per plant, nodule fresh and dry weight in garden pea. In black gram, the highest number of nodules per plant and nodule dry weight was observed in the treatment receiving 0.2 per cent borax along with 0.1 per cent Zn EDTA, 2 per cent urea and 2 per cent single super phosphate (Meena *et al.*, 2017). Quddus *et al.* (2018) observed that nodulation

8

increased with increase in rate of B application and the highest number of nodules was observed, when B was applied @ 2 kg ha^{-1} .

Zinc plays a major role in N fixation through nodule formation (Nandwall *et al.*,1990; Balusamy *et al.*,1996). Khorgamy and Farina (2009) reported that in chick pea, application of ZnSO₄ 20 kg ha⁻¹ markedly increased the root nodulation. Das *et al.* (2012) observed that, Zn plays a major role in leg haemoglobin synthesis and also observed that nodule number, size, leghaemoglobin content and dry weight of nodules depend on the Zn availability. Application of Zn 5 kg ha⁻¹ resulted in 91 per cent enhancement in nodulation in soybean (Chauhan *et al.*, 2013). Soil application of 15 kg Zn ha⁻¹ recorded higher number of nodules, effective nodules and nodule fresh weight per plant in cowpea (Upadhyay and Singh, 2016). However, Debnath *et al.* (2018) observed that, soil application of Zn 7.5 kg ha⁻¹ along with recommended dose of fertilizers recorded greater number of nodules per plant in cowpea. In cluster bean, nodule number and nodule fresh weight were greatly influenced by soil application of Zn 5 kg ha⁻¹ (Kuniya *et al.*, 2018).

2.4 EFFECT OF ZINC AND BORON ON PHYSIOLOGICAL PARAMETERS IN PULSES

Tripathy *et al.* (1999) reported that soil application of zinc 25 kg ha⁻¹ + B 10 kg ha⁻¹ recorded significantly higher leaf area index (LAI) in soybean. In mung bean foliar application of one per cent Zn recorded significantly higher LAI (Mondal *et al.*, 2011). Thamke (2017) pointed out that Zn nutrition significantly influenced the LAI of pigeon pea and higher LAI was recorded at 15 kg ZnSO₄. Seed polymer coating with ZnSO₄ + B + FeSO₄+ ammonium molybdate each at 2 g kg⁻¹ seed followed by foliar application of ZnSO₄ + B + FeSO₄+ ammonium molybdate (0.5 + 0.2 + 0.5 + 0.1 per cent) at 50 DAS and 60 DAS recorded significantly higher LAI in chick pea (Shinde *et al.*, 2017).

Akay (2011) reported that application of Zn 1 kg ha⁻¹ significantly enhanced the chlorophyll content in chickpea. Application of B 4 μ g g⁻¹ resulted in increase in chlorophyll and carotenoid content in mung bean (Seth and Aery, 2014). Rahdari *et al.* (2013) reported that in soybean, chlorophyll and carotenoid content increased

with the application of Zn 200 μ M. Seed polymer coating with ZnSO₄ + B + FeSO₄+ ammonium molybdate each at 2 g kg⁻¹ seed along with two foliar sprays (0.5+0.2+0.5+0.1 per cent) recorded significantly higher chlorophyll content in chick pea (Shinde *et al.*, 2017). Samreen *et al.* (2017) reported that in mung bean, the highest chlorophyll content was observed at 0.2 μ M concentration of Zn. Foliar nutrition of potassium nitrate 2 per cent + boric acid 50 ppm +ZnSO₄ 1 per cent at 30 days after sowing (DAS) and 60 DAS significantly enhanced the total chlorophyll content in soybean (Gowthami *et al.*, 2018). In pigeon pea, foliar application of 0.5 per cent ZnSO₄ resulted in 3 to 8 per cent increase in chlorophyll content (Purushottam *et al.*, 2018).

Mahilane and Singh (2018) observed higher crop growth rate (CGR) with the application of Zn 7.5 kg ha⁻¹. In black gram, foliar application of ZnSO₄ 0.3 per cent and H_3BO_3 0.2 per cent recorded significantly higher CGR and relative growth rate (RGR) than control (Akshata, 2013).

2.5 EFFECT OF ZINC AND BORON ON YIELD OF PULSES

Zinc fertilization had positive effect on the yield of pulses. Application of Zn 5 kg ha⁻¹ along with S 60 kg ha⁻¹ recorded 67 per cent higher seed yield over control in mung bean (Mali *et al.*, 2003). Khorgamy and Farina (2009) opined that soil application of ZnSO₄ 20 kg ha⁻¹ markedly enhanced the seed yield in chickpea cultivars. Foliar application of 0.4 per cent Zn at pre flowering and post pod forming stage increased the seed yield by 16.2 per cent over control in lentil (Singh and Bhati, 2013). Umesh and Shankar (2013) revealed that soil application of ZnSO₄ 12.5 kg ha⁻¹ along with the recommended dose of NPK recorded the highest seed yield (1759 kg ha⁻¹) in pigeon pea. Malik *et al.* (2015) revealed that significantly higher seed yield per plant (78.2 g) was recorded with foliar nutrition of 20 ppm Zn. In black gram, foliar nutrition of secondary nutrients *viz.*, CaNO₃, MgNO₃ and S each at one per cent along with 0.2 per cent ZnSO₄ at 25 DAS and 45 DAS recorded the highest seed yield (Lakshmi *et al.*, 2017). Kuniya *et al.* (2018) indicated that soil application of Zn 5 kg ha⁻¹ greatly enhanced the seed and stover yield of cluster bean.

Boron is essential for pod and seed formation in pulses (Vitosh *et al.*, 1997) Soil application of B 1 kg ha⁻¹ alone or in combination with S 30 kg ha⁻¹ were found best for higher yield in soybean (Sarker *et al.*, 2002). Foliar application of borax 0.2 per cent at vegetative and flowering stage significantly enhanced the seed yield in mung bean compared to control (Patra and Bhattacharya, 2009). Combined application of B 1.5 kg ha⁻¹ + Zn 3 kg ha⁻¹ enhanced the seed yield in lentil (Quddus *et al.*, 2014). Chatterjee and Bandyopadhyay (2017) observed that foliar nutrition of B 1.5 g L⁻¹ at four weeks after planting (WAP) recorded 39 per cent higher pod yield per plant over control in vegetable cowpea. Adhikary *et al.* (2018) reported that in lentil, foliar spray of 0.5 per cent B at 15 DAS, 40 DAS and flower initiation stage recorded 26.98 per cent higher seed yield in lentil. Soil application of Zn 5 kg ha⁻¹ followed by foliar spray of B 0.5 per cent at 20 DAS and 35 DAS registered the highest seed yield (2.18 t ha⁻¹) in green gram (Praveena *et al.*, 2018).

2.6 EFFECT OF ZINC AND BORON ON PROTEIN CONTENT IN PULSES

Debnath and Gosh (2011) reported that B plays a major role in metabolism of protein and nucleic acids. Foliar application of Zn 2 ppm and B 2 ppm significantly enhanced the protein content in cowpea seeds (Salih, 2013). In French bean, the highest crude protein content was observed with the application of B 1.5 kg ha⁻¹ (Ganie *et al.*, 2014)).

Taliee and Sayadian (2000) opined that due to the role of Zn in N metabolism, the seed quality was improved. Pigeon pea seeds treated with ZnSO4 4 g ha⁻¹ seed had significant impact on grain protein content (Sharma *et al.*, 2010). Chavan *et al.* (2012) opined that compared to soil application of Zn 20 kg ha⁻¹ the higher dose of 40 kg ha⁻¹ registered the highest protein content in cowpea. Application of 10 kg Zn ha⁻¹ recorded the highest protein content in mung bean (Ram and Katiyar, 2013). Higher protein content was observed with soil application of Zn 5 kg ha⁻¹ in cluster bean Kuniya *et al.* (2018).

2.7 EFFECT OF SEED INVIGOURATION IN CROP PRODUCTION

Farooq *et al.* (2009) opined that seed invigouration is quite a new term and be used for both seed pelleting and priming.

Scott (1989) described seed pelleting as a pre-sowing physical seed management procedure. In seed pelleting the seed-soil interface at the rhizosphere region is improved by applying growth promoting substances or substances with protective, nutritive and invigourative function on the seed surface. Seed pelleting ensures easy planting, uniformity in size, uniform stress tolerance and nourishment to the seedlings (Nargis, 1995 and Peterhalmer, 2003).

Mc Donald (2000) observed that seed priming is a pre-sowing approach for influencing the seedling development by modifying the pre-germination activity preceding the radicle emergence. Increased germination rate, uniformity in germination, faster emergence of seedlings, better allometric attributes, drought tolerance, earliness in flowering and increased yield are the beneficial effects of seed priming (Farooq *et al.*, 2007).

Seed priming (soaking the seeds in micronutrient solutions of definite concentration for a specific period) or seed coating with micronutrients are the two easy cost-effective methods of micronutrient application. It ensures better germination, seedling development, early flowering, early fruiting, resistance to soil borne pathogen and increased yield (Harris *et al*, 2005; Kaya *et al.*, 2007; Malla *et al.*, 2007 and Kumar *et al.*, 2008).

2.7.1 Effect of Seed invigouration on Germination and Vigour Index

Seed invigoration with Zn and B had significant influence on crop emergence, stand establishment and seedling vigour.

Zubal (1986) reported that seed pelleting favourably influenced the field emergence of legumes under field condition compared to other seed treatment methods. Soybean seeds pelleted with zinc sulphate 250 mg kg⁻¹ seed significantly influenced the field emergence compared to seed pelleting with DAP 2 g kg⁻¹ seed and borax 100 mg kg⁻¹ seed (Srimathi et al., 2001). Kavitha (2002) observed that, green gram seeds pelleted with 40 g DAP+ 100 mg ZnSO₄ +100 mg FeSO₄ + 250 mg ammonium molybdate kg⁻¹ seed markedly influenced the field emergence compared to control. Rathod et al. (2005) reported that in soybean, seeds pelleted with $ZnSO_4$ (0.3 g kg⁻¹ seed) + CMC (2 per cent) + filler significantly increased the field emergence. Vegetable cowpea seeds pelleted with ZnSO₄ 250 mg kg⁻¹ seed and borax 100 mg kg⁻¹ seed produced seedlings with significantly higher shoot length, root length, seedling dry weight and vigour index compared to non-pelleted seeds (Masuthi et al., 2009). Shashibhaskar et al. (2009 revealed that, the seed treatment with ZnSO4 300 mg kg⁻¹ seed recorded higher field emergence percentage (91) in tomato. Chick pea seeds coated with $ZnSO_4$ and borax each at 2 g kg⁻¹ seed with a polymer 6 ml kg⁻¹ seed registered significantly higher germination percentage (98) and speed of germination compared to control. Seedling root length, shoot length, seedling dry weight were also found significantly higher in seeds coated with ZnSO4 and borax at 2 g kg seed-1 compared to control (Shinde et al., 2016).

Seed priming is a simple, cost effective pre-sowing treatment which ensures rapid and uniform germination with better stand establishment and crop yield in many crop plants. It has been successfully demonstrated in field crops, pulses and oil seeds (Sadeghian and Yavari, 2004; Harris *et al.*, 2007; Rehman *et al.*, 2011). The success of seed priming depends on crop species, priming media, concentration of priming solution, duration of priming *etc*.

Peanut seeds treated with 1000 ppm concentration of nanoscale ZnO had significant effect on seedling growth (Prasad *et al.*, 2012). Seed priming with 100 and 200 ppm ZnSO₄ and CuSO₄ showed significant effect on germination and seedling growth of *Brassica rapa* seeds under stressed and non-stressed conditions (Begum *et al.*, 2014). Among the various nutrient priming treatments, KCl (1.5 and 3 per cent), KH₂PO₄ (1.5 and 3 per cent), KNO₃ (2 and 2.5 per cent) ZnSO₄ (0.05 and 0.075 per cent), chick pea seeds primed in ZnSO₄ 0.075 per cent for 24 h was found more effective in enhancing the germination and seedling vigour (Yanglem

et al., 2016). Sharma and Parmar (2018) observed that chick pea seeds primed in ZnSO₄ significantly improved the field emergence and stand establishment. Priming with ZnSO₄ (10^{-3} M) was found effective in increasing the germination percentage and reducing the mean germination time and time to 50 per cent germination in low vigour cowpea seeds (Arun *et al.*, 2017). Mahmood *et al.* (2019) observed that under drought conditions, seed priming with ZnSO₄ 0.05 per cent modulate the germination parameters *viz.*, germination percentage, germination rate and vigour index of chick pea).

Nutripriming with B had significant effect on germination and seedling vigour of crop plants and it is the most cost-effective method of B application. Concentration and duration of priming are the two important factors to be considered while priming with B. Farooq *et al.* (2012) observed that rice seeds primed in 0.001 per cent and 0.01 per cent B significantly reduced the time taken to 50 per cent germination and enhanced the germination index and germination percentage. Significant improvement in radicle and plumule length were also observed, whereas, radicle and plumule growth were affected in seed primed in 0.5 per cent B solution. Germination was severely affected when seeds of sunflower, turnip, soybean, wheat, sugar beet, wheat, barley, rice and alfalfa were primed in 0.5 per cent B solution (Rehman *et al.*, 2012). However, Iqbal *et al.* (2017) observed that, wheat seeds primed in 0.01 M B solution for 12 h recorded higher germination percentage, less mean emergence time and higher seedling vigour index.

2.7.2 Effect of Seed Invigouration on Growth Parameters

Seed invigouration treatments significantly influenced the growth parameters of crop plants. Ramesh and Thirumurughan (2001) reported that seed pelleting with Zn increased the plant height in soybean. Significantly taller plants at flowering and harvest stage were observed with seeds pelleted in ZnSO₄ (Suman, 2002). Masuthi *et al.* (2009) pointed out that in vegetable cowpea, seed pelleting with 100 mg borax kg⁻¹ seed recorded taller plants at 30 DAS and 60 DAS. However, branches per plant were highest in seed pelleting with ZnSO₄ 250 mg kg⁻¹ seed. In French bean seed pelleting with ZnSO₄ 3 g +borax 3 g + captan 2.5 g + imidacloprid 2.5 g kg⁻¹ seed recorded taller plants, a greater number of branches and leaves per plant (Devi *et al.*, 2017).

Harris *et al.* (2007) observed that maize seeds primed in ZnSO₄ for 16 h significantly enhanced the crop growth. Results of on-farm trials revealed that in chick pea, seed priming with 0.05 per cent ZnSO₄ significantly increased the total dry matter production (Harris *et al.*, 2008). Rice seeds primed in 0.001 per cent B produced more leaves than other treatments. Maize seeds primed in 2 per cent Zn solution + foliar application of Zn (2 per cent) at one month after sowing significantly improved the plant height (Mohsin *et al.*, 2014). Seed priming with ZnSO₄ 10⁻³ M concentration recorded significantly taller plants (80.7 cm) compared to control (73.1 cm) in cowpea (Arun *et al.*, 2017). Noman *et al.* (2017) observed that seed priming with Zn Lys (4.5 and 6 mg kg⁻¹ seed) caused an increase in plant height and root length over control under in radish.

2.7.3 Effect of Seed Invigouration on Yield Parameters

Seed invigouration with micronutrients significantly influenced the yield attributes of crop plants. Days to flower initiation and 50 per cent flowering was observed to be less (37 and 40.34, days respectively) in seeds treated with $ZnSO_4 + captan + imidacloprid in paprika chilli (Deshpande$ *et al.*, 2009). Vegetable cowpea seeds pelleted with borax 100 mg kg⁻¹ seed recorded the highest 100 seed weight (9.43 g), seed recovery percentage (72.38), pod weight per plant (42.7 g), pod yield ha⁻¹ (1863.7 kg), seed yield per plant (31.80 g) and seed yield ha⁻¹ (1586.3 kg) (Masuth*et al.*, 2009). Shashibhaskar*et al.*(2009) reported that tomato seeds treated with ZnSO₄ 300 mg kg⁻¹ seed recorded lesser days (58 and 64 days, respectively) for flower initiation and 50 per cent flowering and also recorded the highest 1000 seed weight (3.17 g).

Priming maize seeds in 2 per cent Zn solution followed by foliar application of 2 per cent Zn solution one month after sowing significantly improved the length and diameter of cob and 1000 grain weight (Mohsin *et al.*, 2014). Seeds primed in ZnSO₄ 4.5 g kg⁻¹ seed significantly improved the yield attributes in aerobic rice (Mukherjee and Pramanik, 2017). Iqbal *et al.* (2017) reported that priming of wheat seeds in 0.01 M B significantly improved 100 seed weight due to the role of B in grain setting. Chick pea seeds primed in $ZnSO_4 0.05$ per cent significantly enhanced the yield attributes (Mahmood *et al.*, 2019).

2.7.4 Effect of Seed Invigouration on Yield

Seed invigoration had significant effect on grain yield of crops. Srimathi et al. (2001) reported that in soybean, seeds pelleted with ZnSO4 recorded higher field emergence and seed yield compared to seeds pelleted with DAP 2 g kg⁻¹ seed and borax 100 mg kg⁻¹ seed. In green gram, seeds pelleted with DAP (2 g kg⁻¹ seed) + ZnSO₄100 mg + FeSO₄100 mg + ammonium molybdate 250 mg kg⁻¹ seed markedly improved the germination and seed yield. Balamurugan et al. (2003) opined that in sesamum, there was a yield increment of 20.6 per cent over control by treating the seeds with gypsum ammonium molybdate $+ ZnSO_4 + MnSO_4 + borax$ (300 mg each kg⁻¹ seed). Pelleting of vegetable cowpea seeds with borax 100 mg kg⁻¹ seed recorded higher seed yield than that of seeds pelleted with ZnSO₄ 250 mg kg⁻¹ seed (Masuthi et al. 2009). Seeds treated with ZnSO₄ 300 mg kg⁻¹ seed recorded the highest vield ha⁻¹ (564 kg) in tomato (Shashibhasker et al. 2009). Devi (2013) revealed that pelleting of French bean seeds with ZnSO₄ 3g kg⁻¹ seed + borax 3g kg⁻¹ seed+ captan 2.5g kg⁻¹ seed + imidacloprid 2.5g kg⁻¹ seed recorded 40.45 per cent enhancement in seed yield over control. Seed treatment with ZnSO₄ (3.6 g kg⁻¹ seed) with the recommended quantity of NPK significantly improved the grain yield of maize (Shabaz et al., 2015).

Research reports revealed that seed priming with Zn and B had favourable effect on the grain yield of many crops. Slaton *et al.* (2001) observed that rice seeds primed in ZnSO₄ 4.7 g kg⁻¹ seed registered 28.25 per cent yield enhancement over control. Maize seeds primed in 1 per cent ZnSO₄ for 16 h resulted in 27.10 per cent increase in grain yield over control (Harris *et al.*, 2007). Harris *et al.* (2008) revealed that, priming of wheat seeds in 0.3 per cent Zn solution for 10 h resulted in 14 per cent yield enhancement over control. He has also reported that seed priming chick pea seeds with 0.5 per cent Zn for 10 h resulted in 19 per cent yield enhancement over control. Compared to soil and foliar application of B, seed priming is the most economical and viable option for enhancing the yield in rice (Rehman *et al.*, 2014). Maize seeds primed in 0.5 per cent ZnSO₄ recorded significantly higher grain yield (7.45 t ha⁻¹) over control (4.78 t ha⁻¹) (Afzal *et al.*, 2015). Arun *et al.* (2017) observed that in cowpea, seeds primed in ZnSO₄ 10⁻³ M solution registered significantly higher seed yield (1100.5 kg ha⁻¹). Iqbal *et al.* (2017) pointed out that priming of wheat seeds in 0.01 M B enhanced the grain yield significantly over control. Seed priming of green peas with 1 per cent ZnSO₄ solution for 12 h significantly improved the seed yield of green peas (Sharma and Parmar, 2018).

2.7.5 Effect of Seed Invigouration on Nutrient Uptake

Seed invigouration significantly improved Zn uptake in many crops. Lorenz (1994) reported that Zn application to seed significantly enhanced the Zn content . in maize tissues over control. Ajouri *et al.* (2004) observed that barley seeds primed in Zn 10 mg kg⁻¹ seed increased the Zn content from 94 to 216 mg kg⁻¹. Johnson *et al.* (2005) opined that nutripriming enhanced the Zn and B uptake in chickpea. Priming with optimal concentrations of Zn and B increased the Zn content from 40-60 to 500-800 mg kg⁻¹ and B content from 10 to 80–100 mg kg⁻¹. In maize hybrid DK-919, seed priming with Zn 2 per cent followed by foliar application of Zn, 2 per cent improved the Zn content of grain (28.55 mg kg⁻¹) compared to control (19.88 mg kg⁻¹) (Afzal *et al.*, 2015). Munir *et al.* (2018) revealed that wheat seeds primed in ZnO nanoparticle 100 ppm significantly enhanced the Zn content in grain by 64 per cent, shoot by 65 per cent and root by 45 per cent over control.

Rehman *et al.* (2010) observed a linear increase in leaf and grain B content of fine grain aromatic rice with the increase in concentration of B in priming solution. Wheat seeds primed in 0.01 M B solution markedly enhanced the grain B content of grain by 27 per cent over control (Iqbal *et al.*, 2017). Ali *et al.* (2018) observed that nutripriming of wheat seeds with Zn and B enhanced the Zn and B content of grain.

Ghassemi-Golezani and Abdurrahman (2012) reported that nutripriming significantly enhanced the uptake of P, Zn, Fe, Mn and Cu by barley grain and

straw. Maize seeds primed in P solution significantly enhanced the P uptake (Miraj *et al.*, 2013). Wiatrak (2013) reported that in winter wheat, polymer coating of seeds with Zn, Cu and Mn significantly improved the total N, P, K and Zn uptake. Maize seeds primed in 0.2 per cent P solution significantly enhanced the N uptake (Ali *et al.*, 2016). Nitrogen and P uptake was significantly enhanced due to seed priming in summer green gram (Gohil *et al.*, 2017). Nutripriming with KNO₃, KH₂PO₄, Ca(NO₃)₂, KCl and Na₂S₂O₃ significantly enhanced the NPK uptake of rice (Kushwaha *et al.*, 2018).

2.8 EFFECT OF TRICHODERMA SEED TREATMENT IN PULSES

Trichoderma is considered as a magical weapon against soil borne pathogens. Pan and Das (2011) observed that seed biopriming with mycelial preparation of *Trichoderma harzianum* effectively control collar and root rot in cowpea and enhanced the seed yield. Seed treatment of both *Trichoderma viride* and *Trichoderma harzianum* significantly reduced the wilt incidence and improved the seedling emergence in chick pea (Rehman *et al.*, 2013). Purushottam *et al.* (2014) revealed that seed treatment with *Trichoderma harzianum* significantly reduced the wilt disease by 26.7 per cent in chickpea and 25.9 per cent in lentil over control and enhanced the yield by 16.6 and 12.6 per cent, respectively in chickpea and lentil. Treating the seeds with *Trichoderma viride* 50 g kg⁻¹ seed was very effective for the management of wilt and root rot disease in chick pea (Pandey *et al.*, 2017).

Materials and Methods

3. MATERIALS AND METHODS

The experiment entitled "Seed invigouration for yield enhancement in grain cowpea (*Vigna unguiculata* (L.) Walp)" was conducted during *Rabi* 2018 at Coconut Research Station, Balaramapuram, Kerala, India. The foremost goals of the investigation were to evaluate the effect of seed invigouration with zinc sulphate and borax on grain cowpea and to evaluate its effect along with *Trichoderma viride* on growth and yield of the crop.

3.1 GENERAL DETAILS

3.1.1 Location

The field experiment was conducted in the farm attached to Coconut Research Station (CRS), Balaramapuram, Kerala, located at 8° 22' 52" North latitude and 77° 1' 47" East longitude and at an altitude of 9 m above mean sea level.

3.1.2 Climate

A warm humid climate prevailed in the experimental site. The daily weather parameters *viz.*, mean temperature, relative humidity (RH), rainfall and evaporation prevailed during the cropping period were recorded standard week wise and are given in Appendix 1 and are graphically presented in Fig. 1.

The rainfall received during the crop season extending from 10/11/2018 to 04/02/2019 was 175 mm. The mean maximum temperature of 31.8 °C and minimum temperature of 16.66 °C recorded during the crop season.

3.1.3 Cropping Season

The field experiment was conducted during 2018 *Rabi* season (10/11/2019) to 4/02/2019).

3.1.4 Soil

Soil of the experimental site was sandy loam in texture, red in colour, acidic in reaction, medium in organic carbon, N and P and low in K. The physical and chemical properties of the soil and are presented in Table 1.

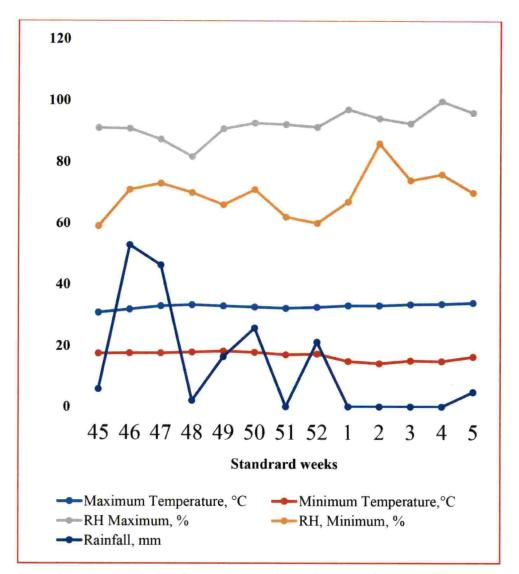


Fig.1. Weather data during the crop season (10/11/2019 to 4/02/2019)

Table 1. Physicochemical properties of the soil before the experiment

A. Mechanical Composition

Sl.	Fractions	Content in soil, per	Method
No.		cent	
1.	Sand	66.43	Bouyoucous hydrometer
2.	Silt	18.24	method (Bouyoucous,1962)
3.	Clay	15.30	

B. Chemical Properties

Sl.	Parameters	Content	Method adopted
No.			
1.	Soil reaction	4.5 (Acidic)	pH meter (1:2.5 soil water ratio)
			(Jackson, 1973)
2.	EC, dSm ⁻¹	0.10	Conductivity meter (1:2.5 soil water
		(Normal)	ratio) (Jackson, 1973)
3	Organic carbon, per	0.650	Walkley and Black rapid titration
	Cent	(Medium)	method (Walkley and Black, 1934)
4	Available N, kg ha ⁻¹	301.05	Alkaline permanganate method
	5 × 1 1 1	(Medium)	(Subbiah and Asija, 1956)
5	Available P, kg ha ⁻¹	20.52	Bray colorimetric method
		(Medium)	(Jackson, 1973)
6	Available K, kg ha ⁻¹	94.08	Ammonium acetate method
		(Low)	(Jackson, 1973)
7	Available Zn, mg kg ⁻¹ soil	0.457	HCl extraction and Atomic
		(deficient)	Absorption Spectrophotometry
			(Sims and Johnson, 1991)
8	Available B, mg kg ⁻¹ soil	0.018	Hot water extraction and colorimetry
		(deficient)	using Azomethine-H (Hesse, 1971)
	· · · · · · · · · · · · · · · · · · ·		

3.1.5 Cropping History

The crop was raised in the interrow spaces of 55 years old coconut planted at a spacing of 7.6 m x 7.6 m having more than 70 per cent light transmission. The interrow space of coconut had banana crop during the previous season.

3.2. MATERIALS

3.2.1 Crop Variety

Bhagyalakshmy a short duration (90 days) variety with bold grains released from College of Horticulture, Vellanikkara, Thrissur, Kerala was used for the experiment. The variety is dwarf bushy type.

3.2.2 Source of Seed

The seeds of the Bhagyalakshmy for the experiments were procured from College of Horticulture, Vellanikkara, Thrissur.

3.2.3 Source of Trichoderma

Talc based formulation of *Trichoderma viride* having 2 x 10⁶ CFU g⁻¹ was procured from Department of Agricultural Microbiology, College of Agriculture, Vellayani,

3.2.4 Manures and Fertilizers

Dried farm yard manure (FYM) having a N content of 0.45 per cent, P_2O_5 content of 0.17 per cent and K_2O content of 0.5 per cent was used as organic manure. Urea (46 per cent N), rajphos (20 per cent P_2O_5) and muriate of potash (60 per cent K_2O were used as source of NPK for the experiment. Borax with 11. 4 per cent B and zinc sulphate with 21 per cent Zn were used source for seed priming and seed pelleting.

3.3 METHODS

3.3.1 EXPERIMENT NO. I: POT CULTURE EXPERIMENT TO STUDY THE INFLUENCE OF SEED INVIGOURATION METHODS ON GERMINATION AND SEEDLING VIGOUR OF GRAIN COWPEA

Pot culture experiment was conducted in the net house of Coconut Research Station, Balaramapuram for a period of eight days from 29/10/2018 to 05/11/2018. The variety used for the study was Bhagyalakshmy.

3.3.1.1 Design and Layout

Design	: CRD
Replication	: 3
Treatments	: 13

3.3.1.2Treatment Details

T₁-Seed pelleting with ZnSO₄ 100 mg kg⁻¹ seed

T₂-Seed pelleting with ZnSO₄ 200 mg kg⁻¹seed

T₃-Seed pelleting with borax 50 mg kg⁻¹ seed

T₄-Seed pelleting with borax100 mg kg⁻¹seed

T₅-Seed pelleting with ZnSO₄ 100 mg + borax 50 mg kg⁻¹seed

T₆-Seed pelleting with ZnSO₄ 200 mg + borax 100 mg kg⁻¹seed

T₇-Seed priming with ZnSO₄ 0.025 per cent for 4 h

T₈-Seed priming with ZnSO₄ 0.05 per cent for 4 h

T₉-Seed priming with borax 0.01 per cent for 4 h

 T_{10} -Seed priming with borax 0.02 per cent 4 h

T₁₁-Seed priming with ZnSO₄ 0.025 per cent + borax 0.01per cent for 4 h

 $T_{12}\mbox{-}Seed$ priming with ZnSO4 0.05 per cent+ borax 0.02 per cent for 4 h

T₁₃- control

For pelleting, ZnSO₄ and borax were mixed thoroughly with 10 per cent maida as adhesive @ 200 mL kg⁻¹ seed, seeds were individually coated with the adhesive and shade dried. Seed priming was done by soaking the seeds in respective concentrations of ZnSO₄ and borax solutions for 4 h and shade dried to original

moisture content. Pelleted and primed seeds were sown @ 25 seeds per pot filled with pure river sand. The crop was maintained in the pot for eight days and the following observations were recorded.

3.3.1.3 Observations on Seed Germination and Seedling Growth

3.3.1.3.1 Days to Germinate

Number of days taken by the seeds to germinate were counted and recorded. The observations were recorded up to eighth day after sowing.

3.3.1.3.2. Number of Seeds Germinated on Each Day

Number of seeds germinated on each day was counted and recorded. Count was recorded up to eighth day after sowing.

3.3.1.3.3 Seedling Root Length and Shoot Length

On the eighth day, five seedlings were randomly selected and uprooted without damaging the root system. Root and shoot length were measured from the five seedlings, average was worked out and expressed in cm.

3.3.1.3.4 Seedling Shoot and Root Fresh Weight

The root system was removed with a sharp knife from the same five seedlings selected for measuring the root and shoot length. The fresh weight of shoot and root were recorded separately, the average was worked out and expressed in g.

3.3.1.3.5 Seedling Shoot and Root Dry Weight

The samples were dried in hot air oven at 65 ± 5 °C to constant weight and the dry weight of shoot and root were recorded and expressed in g.

3.3.1.4 Germination Parameters

Based on the above observations, the following germination parameters were worked out.



Plate 1. General view of the pot culture experiment

3.3.1.4,1 Time to 50 Per cent Germination

Time to 50 per cent germination (T_{50}) was worked out based on the formula suggested by Farooq *et al.* (2005) and expressed in days.

3.3.1.4.2 Speed of Germination

Speed of germination (SG) was computed based on the formula described by Czabator (1962).

3.3.1.4.3 Mean germination time

Mean germination time (MGT) was calculated by the formula suggested by Orchard (1977) and expressed in days.

3.3.1.4.4 Mean Daily Germination

Mean daily germination (MDG) was worked out by using the formula proposed by (Czabator,1962) and expressed in no. day⁻¹.

3.3.1.4.5. Germination index

Germination index (GI) was calculated by the formula developed by Bench *et al.* (1991).

3.3.1.4.6 Germination Percentage

The germination percentage was calculated based on the formula proposed by ISTA (1985).

3.3.1.4.7 Germination Rate Index

Germination rate index (GRI) was worked out based on the formula developed by Esechi (1994).

3.3.1.4.8 Coefficient of Rate of Germination

Coefficient of rate of gemination (CRG) was calculated by the formula suggested by Jones and Sanders (1987).

3.3.1.4.9 Seedling Vigour Index I

Seedling vigour index I (SVI I) was worked out by the formula suggested by Abdul-baki and Anderson (1973).

3.3.1.4.10 Seedling Vigour Index II (SVI II)

Seedling vigour index II (SVI II) was also calculated by the formula developed by Abdul-baki and Anderson (1973).

3.3.1.5 Identifying the Best Seed Pelleting and Seed Priming Treatments

To identify two best seed pelleting and priming treatments, score of 1 to 13 were assigned to different parameters *viz.*, time to 50 per cent germination, speed of germination, mean germination time, mean daily germination, germination percentage, coefficient of rate of germination, germination index, germination rate index, vigour index I and vigour index II. Score 1 was assigned to the best treatment and 13 to the least one. Two best seed pelleting and priming treatments were selected based on the total score obtained. Two seed pelleting treatments which scored lower score among the six seed pelleting treatments and two best seed priming treatments which scored lower score among the score among the six priming treatments were selected for the field experiment.

3.3.2 EXPERIMENT II. FIELD EXPERIMENT TO STUDY THE EFFECT OF SEED INVIGOURATION TECHNIQUES ON YIELD ENHANCEMENT IN GRAIN COWPEA

3.3.2.1 Design and Layout

Treatments: 9Replication: 3Season: Rabi 2018Spacing: 30 cm x 15 cmGross plot size: 3 m x 3 mNet plot size: 1.8 m x 2.4 mLocation: Coconut Research Station, Balaramapuram	Design	: RBD
Season: Rabi 2018Spacing: 30 cm x 15 cmGross plot size: 3 m x 3 mNet plot size: 1.8 m x 2.4 m	Treatments	: 9
Spacing: 30 cm x 15 cmGross plot size: 3 m x 3 mNet plot size: 1.8 m x 2.4 m	Replication	: 3
Gross plot size : 3 m x 3 m Net plot size : 1.8 m x 2.4 m	Season	: Rabi 2018
Net plot size : 1.8 m x 2.4 m	Spacing	: 30 cm x 15 cm
	Gross plot size	: 3 m x 3 m
Location : Coconut Research Station, Balaramapuram	Net plot size	: 1.8 m x 2.4 m
	Location	: Coconut Research Station, Balaramapuram

3.3.2.2 Treatment Details

 T_1 : Seed pelleting with borax 50 mg kg⁻¹ soil

T₂: Seed pelleting with borax 100 mg kg⁻¹ soil

T₃: Seed priming with ZnSO₄ 0.025 per cent for 4 h T₄: Seed priming with ZnSO₄ 0.05 per cent for 4 h T₅: T₁ + *Trichoderma viride* seed treatment 10 g kg⁻¹ seed T₆: T₂ + *Trichoderma viride* seed treatment 10 g kg⁻¹ seed T₇: T₃ + *Trichoderma viride* seed treatment 10 g kg⁻¹ seed T₈: T₄ + *Trichoderma viride* seed treatment 10 g kg⁻¹ seed T₉: Control

The crop was raised as per the POP recommendations of Kerala Agricultural University (KAU, 2016). Seed treatment with *Trichoderma viride* was done just before sowing the seeds.

3.3.2.3 Preparatory Cultivation

The experimental area was ploughed to fine tilth with a garden tiller. After removing the weeds and stubbles, field was levelled. Then the field was arranged into 27 plots each having a gross plot size of 3 m x 3 m and individual bunds were taken around each plot.

3.3.2.4 Lime Application

At the time of first ploughing, lime @ 250 kg ha⁻¹ was uniformly applied to the experimental plots.

3.3.2.5 Manure and Fertilizer Application

At the time of second ploughing, dried powdered FYM having 0.47 per cent N, 0.15 per cent P₂O₅ and 0.50 per cent K₂O @ 20 t ha⁻¹ was applied. Chemical fertilizers were applied @ 20:30:10 kg NPK ha⁻¹. Half N, full phosphorus (P) and potassium (K) were applied before sowing the seeds and remaining half N was applied at 20 days after sowing (DAS).

28

R	$\underline{}$	R	<u>"</u>	$\overset{\mathbf{R}}{\longrightarrow}$	Ĭ
R ₃ T ₂	R ₃ T ₃	R ₂ T ₈	R ₂ T ₇	R _i T,	R,Ts
R ₃ T,	R ₃ T ₉	R ₂ T ₆	R ₂ T ₅	R ₁ T ₈	R ₁ T ₄
R,T,	R ₃ T ₈	R ₂ T ₉	R ₂ T ₂	R ₁ T ₇	R ₁ T ₃
R,T4	R,T,	R ₂ T ₁	R ₂ T ₃	R ₁ T _s	R ₁ T ₂
	R ₃ T ₆		R ₂ T ₄		R _j T ₁

Fig.2. Layout of the experimental field

ă.

N ↑





Plate 2. General view of the experimental field

3.3.2.6 Seeds and Sowing

Single seed as per the treatment were sown at a spacing of 30 cm x 15 cm. After sowing the seeds, a light irrigation was given to ensure uniform germination. Germination count was recorded on eighth day after sowing.

3.3.2.7 After Cultivation

After taking the germination count at eighth day, gap filling was done by sowing the seeds as per the treatment. Manual weeding was carried out to control the weeds. First weeding was carried out at 15 DAS and second weeding at 30 DAS.

3.3.2.8 Plant Protection

For the control of anthracnose disease observed at 20 DAS, SAAF (carbendazim 12 per cent + mancozeb 63 per cent WP) was sprayed @ 3 g L⁻¹. Minor incidence of maruca pod borer was observed at the flowering stage. It was controlled by spraying coragen 3 ml 10 L⁻¹ (chlorantraniliprole 18.5 per cent EC).

3.3.2.9 Harvest

Harvesting was done by picking the mature pods. Three harvest were taken during the crop period and harvesting was completed on 86th day after sowing. The border rows and observation plants were harvested separately. The pods harvested from the net plot area were sun dried, threshed, seeds were separated, winnowed and the seed yield was recorded treatment wise. Haulm yield from the net plot area were also sun dried, weighed and recorded the yield treatment wise.

3.3.3 OBSERVATIONS ON CROP

3.3.3.1 Field Emergence Percentage

For calculating the field emergence percentage, germination count was recorded on eighth day and field emergence percentage was calculated by Field emergence percentage = Total number of seeds emerged

on the eighth day x 100

18.7.9 per - c

Total number of seeds sown

3.3.3.2 Growth Parameters

From the net plot area five plants were randomly selected and tagged for recording the observations on growth parameters *viz.*, plant height, number of green leaves per plant and branches per plant.

3.3.3.2.1 Plant Height

Height of the crop was measured from the ground level to the tip of the plant from the tagged plants at 30 DAS, 60 DAS and at harvest. The average was worked out and expressed in cm.

3.3.3.2.2 Number of Branches Per Plant

Number of branches per plant was recorded from the five tagged plants at 30 DAS, 60 DAS and at harvest and the average was worked out for each treatment.

3.3.3.2.3 Number of Green Leaves

Number of green leaves in the tagged plants were counted at 30 DAS and 60 DAS and the average was worked out.

3.3.3.2.4 Dry Matter Production

For the determination of DMP, randomly selected five plants and uprooted from outside the net plot area leaving the border rows at 30 DAS, 60 DAS and at harvest. The plant samples were initially air dried for two days and then oven dried at 65 ± 5 °C to constant weight. The average was worked out and expressed as g per plant.

3.3.3.3 Physiological Parameters

3.3.3.3.1 Leaf Area Index

The leaf area was measured by graphical method and expressed in cm^2 at 30 DAS and 60 DAS. Leaf area index (LAI) was worked out by the formula described by Watson (1952).

3.3.3.3.2 Chlorophyll Content

DMSO (dimethyl sulphoxide) method suggested by Yoshida *et al.* (1976) was adopted for the determination of chlorophyll content of the leaves at 30 DAS and 60 DAS.

3.3.3.3.3 Crop Growth Rate

Crop growth rate (CGR) was calculated by the formula proposed by Watson (1958) at two stages, from 30 DAS to 60 DAS and from 60 DAS to harvest.

3.3.3.3.4 Relative Growth Rate

Relative growth rate (RGR) was calculated by the formula suggested by Evens (1972) at two growth stages, from 30 DAS to 60 DAS and from 60 DAS to harvest.

3.3.3.4 Nodule Parameters

Nodulation was assessed at 50 per cent flowering. Five plants from outside the net plot area were randomly selected and uprooted without causing any damage to the roots. Soil adhered to the root portion were carefully removed by washing the roots in clean water. After the removal of soil, nodules were carefully detached from the roots. Total number of nodules, effective nodules and fresh weight of nodules were recorded from five plants treatment wise. The average was worked out and expressed as number per plant and g per plant, respectively. Then the nodules were transferred to a small brown paper cover, oven dried at 65 ± 5 °C to a constant weight and recorded the dry weight of nodules and expressed as g per plant.

3.3.3.5 Yield Parameters and Yield

3.3.3.5.1 Days to 50 Per cent Flowering

Days to 50 per cent flowering was recorded by counting the number of days from sowing to 50 per cent of the plants in each treatment plot produced first flower and was expressed in days.

3.3.3.5.2 Number of Pods Per Plant

Number of pods harvested from the tagged plants in each treatment were counted individually and the average was worked out and expressed as number of pods per plant.

3.3.3.5.3 Number of Seeds Per Pod

Five pods were randomly selected from the tagged plants in each treatment. Seeds were separated from the pods and counted. The mean number of seeds per pod was worked out by dividing the total number of seeds by number of pods.

3.3.3.5.4 Pod Length

Pod length was measured from five pods randomly selected from the observation plants. Pod length was measured from the base to the tip of the plant, the average was worked out and expressed in cm.

3.3.3.5.5 Pod Girth

Pod girth was measured from the same five pods selected for measuring the pod length. Pod girth was measured from the middle of the pod using a thread and scale and expressed in cm.

3.3.3.5.6 Pod Weight Per Plant

Pods were harvested separately from five observation plants in each treatment, sun dried, weighed and the average was arrived at and expressed in g.

3.3.3.5.7 Seed Yield Per Plant

Pods harvested from five observation plants in each treatment were sun dried, shelled and cleaned separately. After drying and cleaning, the seed weight from each plant was recorded and average was arrived at and expressed in g.

3.3.3.5.8 Total Seed Yield ha-1

Pods harvested from the net plot area in each treatment were sun dried, shelled and cleaned. The seed weight from five plants from which observations were recorded was also added for computing the seed yield per ha. Seed yield ha⁻¹ was computed from net plot yield and expressed in kg ha⁻¹.

3.3.3.5.9 Haulm Yield Per Plant

After the harvest of pods, the observation plants were uprooted from each treatment plot, dried in sun, weighed individually, average was worked out and expressed as g per plant.

3.3.3.5.10 Total Haulm Yield ha⁻¹

Plants from the net plot area of each treatment were uprooted after the harvest of the pods, dried in sun and weighed separately. Total haulm yield ha⁻¹ was worked out from the net plot haulm yield and expressed in kg ha⁻¹.

3.3.3.5.11 Harvest Index

The harvest index (HI) was calculated by the formula suggested by Donald and Hamblin (1976).

3.3.4 CHEMICAL ANALYSIS

3.3.4.1 Soil Analysis

For initial soil sample analysis, soil samples were drawn to a depth of 15 cm from four different spots in the experiment plot, shade dried, ground and composite sample was prepared by quartering. After the harvest of crop also, composite soil sample was drawn from each treatment plot for the analysis of organic carbon, available N, P, K, Zn and B.

3.3.4.1.1 Organic Carbon

Organic carbon content of soil was determined by rapid titration method (Walkley and Black, 1934) and expressed in percentage.

3.3.4.1.2 Available Nitrogen

Alkaline potassium permanganate method developed by Subbiah and Asija (1956) was adopted for the determination of available N content of soil.

3.3.4.1.3 Available Phosphorus

Available P status of post-harvest soil was determined by Dickman and Brays molybdenum blue method (Jackson, 1973).

3.3.4.1.4 Available Potassium

Available K status of post-harvest soil was determined by the method suggested by Jackson (1973).

3.3.4.1.5 Available Zinc

The method developed by Sims and Johnson (1991) was adopted for the determination of available Zn status of post-harvest soil.

3.3.4.1.6 Available Boron

Available B status of post-harvest soil was determined by the method described by Hesse (1971).

3.3.4.2 Plant Analysis

The grain and haulm samples at harvest stage were analysed for the total N, P, K, Zn and B content. The samples were sun dried initially for two days and then dried in hot air oven at 65 ± 5 °C to constant weight, ground and used for analysis. The required quantities of samples were weighed out accurately, subjected to acid extraction and N, P, K, Zn and B content were determined.

3.3.4.2.1 Total N Content

The method developed by Jackson (1973) was used for the determination of Total N content of haulm and seed.

3.3.4.2.2 Total P Content

Total P content of haulm and seed were estimated by the method described by Jackson (1973).

3.3.4.2.3 Total K Content

Total K content of haulm and seed were also determined by the method proposed by Jackson (1973).

3.3.4.2.4 Total Zn Content

Total Zn content was estimated by the method described by Lindsay and Norvell (1978).

3.3.4.2.5 Total B Content

Total B content was determined by azomethine-H calorimetric method developed by Wolf (1971).

3.3.4.3 Uptake of Nutrients

Nutrient uptake was worked out by multiplying the nutrient content with the respective dry matter production and expressed in kg ha⁻¹. Uptake by grain and haulm were determined separately and added both to get the total uptake of N, P, K, Zn and B by the crop.

3.3.5 QUALITY PARAMETERS

3.3.5.1 Crude Protein Content

Protein content was estimated from N content of the grain and multiplied with factor 6.25 Simpson *et al.* (1965).

3.3.6 ECONOMIC ANALYSIS

The economics was worked out based on the cost of cultivation and the prevailing market price of the produce.

3.3.6.1 Net Income

Net income was computed using the formula Net income $(\mathbf{E} ha^{-1}) = \text{Gross income} - \text{Cost of cultivation}$

3.3.6.2 Benefit Cost Ratio

Benefit cost ratio was computed using the formula

B: C ratio = Gross Income

Cost of cultivation

3.3.7 PEST AND DISEASE INCIDENCE

Maruca pod borer was observed at the flowering stage, but it was below the economic threshold level and hence, scoring was not done. The major disease observed was anthracnose. It was observed at the seedling stage (20 DAS). Severity of disease incidence was assessed by following 0-9 scale developed by Mayee and Datar (1986).

Percentage disease index was calculated by following the formula suggested by Wheeler (1969).

Per cent disease index= Total sum of numerical rating x 100 No. of leaves examined x maximum grade value

3.3.8 STATISTICAL ANALYSIS

Analysis of Variance technique for RBD (Cochran and Cox, 1965) was adopted for the statistical analysis of the experimental data and the significance was tested using F test. The data which required transformation were appropriately transformed and analysed. Wherever the F values were found significant, critical difference was calculated at five per cent probability level.

Results

4. RESULTS

The investigation on "Seed invigouration for yield enhancement in grain cowpea (*Vigna unguiculate* (L.) Walp)" was carried out at Coconut Research Station, Balaramapuram during November 2018 to February 2019. The objectives of the experiment were to evaluate the influence of seed invigouration with zinc sulphate and borax on grain cowpea and to evaluate its effect along with *Trichoderma viride* on growth and yield of grain cowpea. The results obtained after the statistical analysis of the data are presented in this chapter.

4.1 EXPERIMENT NO. I: POT CULTURE EXPERIMENT TO STUDY THE INFLUENCE OF SEED INVIGOURATION METHODS ON GERMINATION AND SEEDLING VIGOUR OF GRAIN COWPEA

4.1.1 Germination Parameters

Data on germination parameters *viz.*, GP, MDG, SI, MGT, GI, CRG and GRI) were statistically analysed and presented in Table 2.

4.1.1.1 Germination Percentage

Germination percentage was statistically influenced by seed invigouration treatments. Except T_{11} (seed priming with ZnSO₄ 0.025 percent + borax 0.01 percent for 4 h), all the other seed invigouration treatments registered higher germination percentage than control. The treatment, T_3 (seed pelleting with borax 50 mg kg⁻¹ seed) recorded the highest germination percentage (88 percent) and it was statistically comparable with all other seed invigouration treatments except T_{11} (seed priming with ZnSO₄ 0.025 percent + borax 0.01 percent for 4 h) and T_{12} (seed priming with ZnSO₄ 0.05 percent + borax 0.02 percent for 4 h). The lowest germination percentage was recorded in T_{11} .

Treatments	Germ	Germination	Mean daily	Speed of	Mean	Germination	Coefficient of	Germination rate	Time to 50
	percent	percentage (%)	germination (no. day ⁻¹)	germination	germination time (days)	Index	rate of germination	index	per cent germination (T ₅₀) (davs)
T ₁	78.67	(62.61)	2.46	5.53	3.74	103.33	26.75	22.14	3.33
<u>c</u> 1	76.00	(80.98)	2.38	5.30	3.74	00.66	26.95	21.19	3.33
Т,	88.00	(69.88);	2.75	6.41	3.61	119.67	27.74	25.65	3.00
T4	86.67	(69.41)	2.71	6.34	3.55	118.00	28.36	24.79	3.00
T ₅	86.67	(68.60)	2.71	6.33	3.57	117.33	28.25	25.31	3.33
T ₆	76.00	(60.82)	2.38	5.29	3.71	00.66	26.97	21.17	3.33
Τ7	86.67	(68.89)	2.71	6.25	3.68	115.33	27.31	24.32	3.00
T_8	85.33	(67.96)	2.67	6.43	3.48	118.00	28.82	25.72	3.00
T ₉	77.33	(61.97)	2.42	5.28	3.95	97.67	25.32	21.11	3.33
T ₁₀	84.00	(66.86)	2.63	6.09	3.55	110.00	28.23	24.31	3.67
T_{11}	62.67	(52.40)	1.96	4.65	3.52	86.00	28.58	18.60	3.33
T ₁₂	72.33	(58.94):	2.29	5.38	3.60	00.66	27.81	20.62	3.00
T ₁₃	72.00	(58.18)	2.25	4.89	3.91	83.67	25.61	19.43	3.67
SE m (±)		3.21	0.14	0.36	0.10	7.53	1.08	0.87	0.26
CD (0.05)		9.368	0.401	1.049	0.289	22.004	SN	2.542	NS
Values in parentl	neses are tr	ansformed v	alues (arc sine tra	Values in parentheses are transformed values (arc sine transformation), NS-not significant	5-not significant				

S

Table 2. Effect of seed invigouration treatments on germination parameters

41

4.1.1.2 Mean daily germination

Mean daily germination was also significantly influenced by seed priming and pelleting treatments. Similar to that of germination percentage, T₃ (seed pelleting with borax 50 mg kg⁻¹ seed) registered higher MDG (2.75) which was statistically comparable with all seed invigouration treatments except T₁₁ (seed priming with ZnSO₄ 0.025 percent + borax 0.01 percent for 4 h) and T₁₂ (seed priming with ZnSO₄ 0.05 percent + borax 0.02 percent for 4 h). The lowest mean daily germination (1.96) was recorded in T₁₁.

4.1.1.3 Speed of Germination

Speed of germination was also significantly influenced by seed invigouration treatments. The treatment T_8 (seed priming with ZnSO₄ 0.05 percent for 4 h) recorded the highest SG (6.43) among the seed pelleting and priming treatments and it was statistically comparable with T_3 (seed pelleting with borax 50 mg kg⁻¹ seed), T_5 (seed pelleting with ZnSO₄ 100 mg + borax 50 mg kg⁻¹ seed), T_4 (seed pelleting with borax 100 mg kg⁻¹ seed), T_7 (seed priming with ZnSO₄ 0.05 percent for 4 h), T_{10} (seed priming with borax 0.02 percent for 4 h) and T_1 (seed pelleting with ZnSO₄ 0.025 percent + borax 0.01 percent for 4 h) registered the lowest SG and it was statistically comparable with control (T_{13}).

4.1.1.4 Mean Germination Time

Mean germination time was also significantly influenced by seed pelleting and priming treatments. Among the seed pelleting and priming treatments, T_8 (seed priming with ZnSO₄ 0.05 percent for 4 h) registered the lowest MGT (3.48 days) which was statistically comparable with all other treatments except T₉ (seed priming with borax 0.01 percent for 4 h) and control (T₁₃). The highest MGT (3.95 days) was recorded in T₉.

4.1.1.5 Germination Index

Seed pelleting and priming treatments significantly influenced the germination index. The treatment T_3 (seed pelleting with borax 50 mg kg⁻¹ seed)

registered the highest GI (119.67) among the treatments and it was statistically comparable with all seed invigouration treatments, except T_{11} (seed priming with ZnSO₄ 0.025 percent + borax 0.01 percent for 4 h). The lowest GI (83.67) was recorded by T_{13} (control) and it was statistically comparable with T_{11} (seed priming with ZnSO₄ 0.025 percent + borax 0.01 percent for 4 h).

4.1.1.6 Coefficient of Rate of Germination

Coefficient of rate of germination was not statistically influenced by seed pelleting and priming treatments. Though statistically non-significant, T₈ (seed priming with ZnSO₄ 0.05 percent for 4 h) registered the highest CRG and the lowest by T₉ (seed priming with borax 0.01 percent for 4 h).

4.1.1.7. Germination Rate Index

Germination rate index was significantly influenced by seed priming and pelleting treatments. All the seed invigouration treatments recorded higher GRI than control. The treatment T_8 (seeds priming with 0.05 percent ZnSO₄ for 4 h) registered the highest GRI among the seed pelleting and priming treatments and it was statistically on par with T_3 (seed pelleting with borax 50 mg kg⁻¹ seed), T_4 (seed pelleting with borax 100 mg kg⁻¹ seed), T_5 (seed pelleting with ZnSO₄ 100 mg + borax 50 mg kg⁻¹ seed), T_7 (seed priming with ZnSO₄ 0.025 percent for 4 h) and T_{10} (seed priming with borax 0.02 percent for 4 h). The treatment T_{11} (seed priming with ZnSO₄ 0.025 percent + borax 0.01 percent for 4 h) recorded the lowest GRI (18.60) among the treatments.

4.1.1.8 Time to 50 Percent Germination (T₅₀)

Time to 50 percent germination was not statistically influenced by seed pelleting and seed priming treatments. Though not significant, T_3 and T_4 (seed pelleting with borax 50 and 100 mg kg⁻¹ seed), T_7 and T_8 (seed priming with ZnSO₄ 0.025 and 0.05 percent for 4 h) and T_{12} (seed priming with ZnSO₄ 0.05 percent + borax 0.02 percent for 4 h) recorded only three days to attain 50 percent germination and were the lowest among the seed invigouration treatments and control.

4.1.2 Seedling Growth and Vigour Index

Results of seedling growth and vigour index are presented in Table 3.

4.1.2.1 Seedling Shoot Length

Seedling shoot length was significantly influenced by seed priming and pelleting treatments. Among the treatments, T_3 (seed pelleting with borax 50 mg kg⁻¹ seed) recorded the highest shoot length (17.48 cm) and the control registered the lowest seedling shoot length (14.39).

4.1.2.2 Seedling Root Length

Seedling root length was also significantly influenced by seed pelleting and priming treatments. The treatment T_1 (seed pelleting with ZnSO₄ 100 mg kg⁻¹ seed) recorded seedlings with highest root length (9.87 cm) and it was statistically on par with T_5 (seed pelleting with ZnSO₄ 100 mg + borax 50 mg kg⁻¹ seed), T_3 (seed pelleting with borax 50 mg kg⁻¹ seed) and T_{12} (Seed priming with ZnSO₄ 0.05 percent+ borax 0.02 percent for 4 h). The control treatment (T_{13}) recorded significantly lower root length (5.86 cm) among the treatments.

4.1.2.3 Seedling Shoot Fresh Weight

Fresh weight of seedlings was also significantly influenced by the seed pelleting and priming treatments. Among the treatments, T_5 (seed pelleting with ZnSO₄ 100 mg + borax 50 mg kg⁻¹ seed) registered the highest seedling shoot fresh weight (1.096 g) and it was statistically on par with other seed invigouration treatments except, T_{12} (seed priming with ZnSO₄ 0.05 percent + borax 0.02 percent for 4 h) and T_6 (seed pelleting with ZnSO₄ 200 g + borax 100 mg kg⁻¹ seed). The control (T_{13}) registered the lowest seedling shoot fresh weight among the treatments.

Seedling vigour index II	53.79	60.35	61.36	62.04	60.92	50.49	67.83	65.56	47.88	60.56	39.11	51.12	37.32	2.47	7.205
Seedling vigour index I	1993	1754	2292	2174	2153	1659	2112	2069	1886	1871	1354	1751	1460	120	350.9
Root dry weight (g)	0.090	0.119	0.111	0.138	0.136	0.117	0.131	0.126	0.105	0.102	0.075	0.110	0.100	0.01	0.020
Root fresh weight (g)	0.150	0.151	0.160	0.154	0.172	0.137	0.162	0.175	0.201	0.152	0.157	0.135	0.112	0.01	0.029
Shoot dry weight (g)	0.596	0.684	0.583	0.577	0.577	0.570	0.679	0.646	0.488	0.628	0.539	0.586	0.417	0.03	0.092
Shoot fresh weight (g)	1.007	0.999	1.004	1.064	1.096	0.907	1.084	1.055	1.015	1.044	1.017	0.966	0.869	0.04	0.116
Root length, (cm)	9.87	7.02	8.58	8.34	8.71	6.37	8.06	7.79	8.10	7.35	7.09	8.88	5.86	0.45	1.323
Shoot length (cm)	15.53	16.33	17.48	16.42	16.07	15.40	16.33	16.44	16.29	14.81	14.63	15.02	14.39	0.46	1.339
Treatments	T_1	T ₂	Т3	T_4	T_5	T ₆	T ₇	T_8	Tg	T ₁₀	T11	T ₁₂	T ₁₃	SE m (±)	CD (0.05)

Table 3. Effect of seed invigouration treatments on seedling growth and vigour index of grain cowpea

4.1.2.4 Seedling Shoot Dry Weight

Seedling shoot dry weight was also significantly influenced by seed priming and seed pelleting treatments. The treatment T_2 (seed pelleting with ZnSO₄ 200 mg kg⁻¹ seed) recorded the highest seedling shoot dry weight (0.684 g) and was statistically on par with T_7 (seed priming with ZnSO₄ 0.025 per cent for 4 h), T_4 (seed pelleting with borax 100 mg kg⁻¹ seed), T_{10} (seed priming with borax 0.02 per cent for 4 h) and T_1 (seed pelleting with ZnSO₄ 100 mg kg⁻¹ seed). Control registered seedlings with the lowest shoot dry weight, however it was statistically comparable with T_9 (seed priming with borax 0.01 per cent for 4 h).

4.1.2.5 Seedling Root Fresh Weight

Seed invigouration treatments have significant effect on seedling root fresh weight. The treatment T₉ (seed priming with borax 0.01 per cent for 4 h) recorded the highest seedling fresh root weight (0.201 g) and it was statistically on par with T₈ (seed priming with ZnSO₄ 0.05 per cent for 4 h) and T₅ (seed pelleting with borax 100 mg kg⁻¹ seed). The control registered the lowest seedling fresh root weight (0.112 mg).

4.1.2.6 Seedling Root Dry Weight

Seedling root dry weight was also significantly influenced by seed invigouration methods. The treatment T_4 (seed pelleting with borax 100 mg kg⁻¹ seed) registered the highest seedling root dry weight (0.138 g) and it was statistically on par with T_5 (seed pelleting with ZnSO₄ 100 mg + borax 50 mg kg⁻¹ seed), T_7 (seed priming with ZnSO₄ 0.025 per cent for 4 h), T_8 (seed priming with ZnSO₄ 0.05 per cent for 4 h) and T_2 (seed pelleting with ZnSO₄ 200 mg kg⁻¹ seed). The treatment T_{11} (seed priming with ZnSO₄ 0.025 per cent + borax 0.01 per cent for 4 h) registered the lowest seedling root dry weight and it was statistically on par with T_1 (seed pelleting with ZnSO₄ 100 mg kg⁻¹ seed).

4.1.2.7 Seedling Vigour Index I

Seedling vigour index I was also significantly influenced by the seed pelleting and priming treatments. Among the seed pelleting and priming treatments, T₃ registered the highest SVI I (2292) and it was statistically comparable with T₃ (seeds pelleting with borax 50 kg⁻¹ seed) T₄ (seeds pelleting with borax 100 kg seed⁻¹), T₅ (seed pelleting with ZnSO₄ 100 mg + borax 50 mg kg⁻¹ seed), T₇ (seeds priming with ZnSO₄ 0.025 percent for 4 h), T₈ (seeds priming with ZnSO₄ 0.05 percent for 4 h) and T₁ (seeds pelleting with ZnSO₄ 100 mg kg⁻¹ seed). The treatment T₁₁ recorded the lowest SVI (1354) and it was statistically comparable with T₁₂ (seeds priming with ZnSO₄ 0.05 percent for 4 h) and control (T₁₃).

4.1.2.8. Seedling Vigour Index II

Seedling vigour index II was also significantly influenced by seed pelleting and priming treatments. Among the seed invigouration treatments, T_7 (seed priming in 0.025 percent ZnSO₄ for 4 h) registered the highest SVI II (67.83) and it was statistically comparable with T_8 (seed priming in 0.05 percent ZnSO₄ for 4 h), T_4 (seeds pelleting with borax 100 mg kg⁻¹ seed), T_3 (seed pelleting with borax 50 mg kg⁻¹ seed) and T_5 (seeds pelleting with ZnSO₄ 100 mg kg⁻¹ seed). The lowest SVI II (37.32) was recorded by control.

4.1.2.3 Scoring to Identify the Best Seed Pelleting and Seed Priming Treatments for Field Experiment (Table 4)

Scores of 1 to 13 were assigned to each germination parameter with the score of 1 was assigned to the best treatment and 13 to the treatment performed least (Table 4). Based on the total scores obtained, T_3 (seed pelleting with borax 50

Total Score	69	80	25	24	35	74	42	25	88	52	92	81	105	
II IAS	~	7	4	ŝ	5	10	-	2	Ξ	6	12	6	13	
I IAS	9	6	-	7	4	=	3	s	2	∞	13	10	12	
T 50	2	7	-	-	2	5	-	-	6	3	2	1	3	1
Germination rate index	8	6	2	4	3	7	5	-	10	9	13	11	12	
Coefficient of rate	germination 11	10	7	3	4	6	8	1	13	5	2	9	12	
Germination index	6	6	1	I	3	7	5	1	10	9	13	Ш	12	
Mean germination	11me 9	6	5	3	4	8	2	1	Ξ	3	2	9	10	ex II
Speed of germination	7	8	2	3	4	3	7	5	10	5	12	2	11	SVI I- seedling vigour index I, SVI II- seedling vigour index II
Mean daily germination	5	7	1	2	2	7	2	3	9	4	10	6	8	dex I, SVI II- se
Germination percentage	7	10	1	2	4	10	3	5	8	6	13	=	12	sedling vigour in
Treatments	T_1	T_2	Τ3	T_4	Τ5	T_6	T_7	T_8	T9	T_{10}	T ₁₁	T_{12}	T_{13}	SVI I- se

Table 4. Scoring to identify the best seed pelleting and priming treatments for field experiment

mg kg⁻¹ seed) and T₄ (seed pelleting with borax100 mg kg⁻¹seed) which scored lower scores (25 and 24, respectively) were selected as the two best seed pelleting treatments and among the priming treatments, T₈ (seed priming with ZnSO₄ 0.025 percent for 4 h) and T₇ (seed priming with ZnSO₄ 0.05 percent for 4 h) which scored lesser scores of 25 and 42, respectively were selected as the best seed priming treatments for field experimentation.

4.2 EXPERIMENT NO.II. FIELD EXPERIMENT TO STUDY THE EFFECT OF SEED INVIGOURATION TECHNIQUES ON YIELD ENHANCEMENT IN GRAIN COWPEA

4.2.1 Field Emergence Percentage

Field emergence percentage was significantly influenced by seed invigouration treatments (Table 5). The treatment T_4 (seeds primed in ZnSO₄ 0.05 percent for 4 h) recorded the highest field emergence percentage (97.44) and it was statistically comparable with all seed invigouration treatments. The control recorded the lowest field emergence percentage (76.58).

4.2.2 Growth Parameters

4.2.2.1 Plant Height

Data on plant height of grain cowpea at 30 DAS, 60 DAS and at harvest are furnished in Table 6. Results revealed that plant height was not significantly influenced by seed invigouration treatments at all the three stages.

4.2.2.2Number of Branches Per Plant

Effect of seed invigouration treatments on number of branches per plant are presented in Table 7.

Seed invigouration treatments significantly influenced the branches per plant at 30 DAS, 60 DAS and at harvest. Seeds primed in $ZnSO_4$ 0.05 percent for 4 h (T₄) and seeds primed in $ZnSO_4$ 0.025 percent for 4 h + *Trichoderma viride* seed treatment 10 g kg⁻¹ seed (T₇) recorded higher number of branches (3.33) and

these two treatments were statistically with other seed invigouration treatments except seed pelleted with borax 50 mg kg⁻¹ seed (T_1) at 30 DAS.

At 60 DAS also, T_7 recorded higher number of branches (3.60) and it was statistically comparable with T_1 and T_2 (seeds pelleted with borax 50 and 100 mg kg⁻¹ seed) and T_3 and T_4 (seeds primed in ZnSO₄ 0.025 and 0.05 percent for 4 h).

The treatment T_7 recorded higher number of branches at harvest and it was on par with T_4 and T_2 .

The lowest number of branches per plant was recorded by the control (T_9) at all the three stages of observation.

4.2.2.3 Number of Green Leaves Per plant

The influence of seed invigouration treatments on number of green leaves per plant at 30 and 60 DAS are given in Table 7.

Results revealed that seed invigouration treatments significantly influenced green leaves per plant at both stages of observation. At 30 DAS, T_4 (seeds primed in ZnSO₄ 0.05 percent) was found to be superior (13.27) and the lowest number of green leaves was observed in the control treatment (T₉) which was significantly inferior to other treatments.

At 60 DAS also, T₄ was found to be superior (19.27) and it was statistically on par with T₃ (seeds primed in ZnSO₄ 0.025 percent for 4 h), T₇ (seeds primed in 0.025 percent ZnSO4 for 4 h + *Trichoderma viride* 10 g kg⁻¹ seed) and T₈ (seeds primed in 0.025 percent ZnSO₄ + *Trichoderma viride* 10 g kg⁻¹ seed). Lesser number of green leaves per plant (14.87) was registered in the control treatment.

4.2.2.4 Dry Matter Production

Data related to the influence of seed invigouration treatments on dry matter production per plant is presented in Table 8. Seed invigouration treatments had significant effect on dry matter production per plant at 30 DAS, 60 DAS and at harvest.

Treatments		Field emergence
T_1 -Seed pelleting with borax 50 mg kg ⁻¹ seed	95.73	(79.18)
T ₂ -Seed pelleting with borax 100 mg kg ⁻¹ seed	96.58	(79.46)
T ₃ -Seed priming with ZnSO ₄ 0.025 per cent for 4 h	96.58	(79.84)
T ₄ -Seed priming with ZnSO ₄ 0.05 per cent for 4 h	97.44	(81.66)
T ₅ -Seed pelleting with borax 50 mg kg ⁻¹ seed + <i>Trichoderma viride</i> seed treatment10 g kg ⁻¹ seed	92.31	(75.30)
T ₆ -Seed pelleting with borax 100 mg kg ⁻¹ seed + <i>Trichoderma viride</i> seed treatment 10 g kg ⁻¹ seed	96.15	(79.32)
T ₇ -Seed priming with ZnSO ₄ 0.025 per cent for 4h + <i>Trichoderma viride</i> seed treatment 10 g kg ⁻¹ seed	93.16	(75.44)
T ₈ -Seed priming with ZnSO ₄ 0.05 per cent for 4h + <i>Trichoderma viride</i> seed treatment10 g kg ⁻¹ seed	92.31	(75.30)
T9 -Control	76.58	(61.14)
SEm (±)		2.95
CD (0.05)		8.927
		· · · · · · ·

Table 5. Effect of seed invigouration treatments on field emergence, %

Treatments		Plant height	
	30 DAS	60 DAS	At harvest
T1	47.31	58.06	58.96
T ₂	46.42	56.27	57.48
T ₃	44.05	59.48	60.02
T_4	47.57	56.73	60.75
T5	41.68	56.79	57.26
T_6	43.45	58.34	59.60
T ₇	47.02	61.65	62.08
T ₈	40.07	60.73	61.12
Τ9	41.58	55.66	55.59
SEm (±)	2.47	1.74	1.83
CD (0.05)	NS	NS	NS

Table 6. Effect of seed invigouration treatments on plant height of grain cowpea,

cm

NS- not significant

.

Treatments	Numbe	er of branch	es per plant		green leaves plant
	30 DAS	60 DAS	At harvest	30 DAS	60 DAS
T 1	2.60	3.33	3.27	9.87	16.47
T2	3.20	3.33	3.33	10.33	16.20
T ₃	3.27	3.40	3.47	11.33	18.13
T4	3.33	3.40	3.53	13.27	19.27
T5	3.13	3.13	3.33	10.33	15.67
T ₆	3.00	3.13	3.27	10.40	16.33
T ₇	3.33	3.60	3.67	11.20	17.73
T ₈	3.13	3.13	3.27	10.27	17.60
Τ9	2.27	2.80	2.90	7.73	14.87
SEm (±)	0.19	0.12	0.11	0.62	0.60
CD (0.05)	0.587	0.374	0.320	1.886	1.816

Table 7. Effect of seed invigouration treatments on number of branches and green leaves per plant of grain cowpea

Results revealed that, at 30 DAS, seeds primed in 0.025 percent ZnSO₄ for 4 h+ *Trichoderma viride* seed treatment 10 g kg⁻¹ seed (T₇) recorded significantly higher DMP per plant (8.29 g) and it was statistically on par with T₅ (seeds pelleted with borax 50 mg kg⁻¹ seed + *Trichoderma viride* seed treatment 10 g kg⁻¹ seed), T₄ (seeds primed in ZnSO₄ 0.05 percent for 4 h) and T₂ (seeds pelleted with borax 100 mg kg⁻¹ seed).

However, at 60 DAS T_1 (seeds pelleted with borax 50 mg kg⁻¹ seed) recorded the highest DMP per plant (20.49 g), which was statistically on a line with T_2 , T_4 and T_6 ($T_2 + Trichoderma viride$ seed treatment 10 g kg⁻¹ seed)

At harvest stage, the highest DMP per plant (43.44 g) was registered in T_4 and it was comparable with T_1 , T_2 , T_6 and T_3 (seeds primed in ZnSO₄ 0.05 percent for 4 h).

The control treatment registered the lowest DMP at all the three stages of observation.

4.2.3 Physiological Parameters

4.2.3.1 Leaf Area Index

Data pertaining to the effect of seed invigouration treatments on leaf area index at 30 DAS and 60 DAS are depicted in Table 9.

Leaf area index was markedly influenced by seed invigouration treatments both at 30 DAS and 60 DAS. Results revealed that at 30 DAS, seeds primed in ZnSO₄ 0.05 percent for 4 h (T₄) recorded the highest LAI (4.36) but it was statistically on par with T₁ and T₂ (seeds pelleted with borax 50 and 100 mg kg⁻¹ seed), T₅ (T₁ + *Trichoderma viride* seed treatment10 g kg⁻¹ seed) and T₃ (seeds primed in ZnSO₄ 0.025 percent for 4 h).

However, at 60 DAS, T_3 recorded the highest LAI (5.99) among the treatments which was statistically comparable with T_5 and T_4 .

Treatment		Dry matter proc	luction
Treatment	30 DAS	60 DAS	Harvest
T 1	5.84	20.49	43.27
T ₂	6.87	20.21	39.73
T3	6.63	18.40	39.33
T4	7.29	19.95	43.44
T5	8.10	16.60	30.07
T ₆	5.47	18.88	39.33
T ₇	8.29	16.99	28.20
T ₈	6.35	14.80	27.47
Τ9	5.18	13.12	26.93
SEm (±)	0.53	0.62	1.83
CD (0.05)	1.590	1.886	5.522

Table 8. Effect of seed invigouration treatments on dry matter production of grain cowpea, g per plant

Treatments	LAI 30 DAS	LAI 60 DAS
· T ₁	4.30	5.37
T ₂	4.20	5.30
T3	3.93	5.99
T4	4.36	5.50
T5	4.03	5.73
T ₆	3.79	5.38
T ₇	3.71	5.30
T ₈	3.28	5.33
T9	2.37	4.81
SEm (±)	0.17	0.18
CD (0.05)	0.514	0.547

Table 9. Effect of seed invigouration treatments on LAI at 30 DAS and 60 DAS

	Total chlorophyll	4.03	4.22	4.96	4.76	3.19	3.88	3.69	3.09	2.77	0.16	0.481
60 DAS	Chlorophyll b	2.04	2.41	2.57	2.42	1.44	2.13	1.99	1.57	1.45	0.16	0.493
	Chlorophyll a	1.98	1.81	2.39	2.34	1.74	1.74	1.70	1.52	1.33	0.10	0.314
	Total chlorophyll	4.86	4.53	4.99	5.11	3.48	4.19	3.63	3.61	2.15	0.18	0.528
30 DAS	Chlorophyll b	2.67	2.74	2.86	2.88	1.96	2.29	1.89	1.91	1.09	0.16	0.490
	Chlorophyll a	2.19	1.80	2.13	2.23	1.51	16.1	1.74	1.70	1.06	0.07	0.209
Treatments		T.	T_2	Т3	T.4	Тs	T_6	T_7	T_8	T_9	SE m (±)	CD (0.05)

Table 10. Effect of seed invigouration treatments on chlorophyll content of leaves at 30 DAS and 60 DAS, mg g⁻¹

The control treatment (T₉) registered significantly lower LAI at 30 DAS (2.37) and 60 DAS (4.81), respectively.

4.2.3.2 Chlorophyll Content

Data related to total chlorophyll, chlorophyll a and b content of leaves are presented in Table 10.

4.2.3.2.1 Total Chlorophyll Content

Total chlorophyll content of leaves was favourably influenced by seed invigouration treatments. At 30 DAS, T_4 (seeds primed in ZnSO₄ 0.05 percent for 4 h) recorded significantly higher total chlorophyll content in leaves (5.11 mg g⁻¹) but it was statistically on par with T_3 (seeds primed in ZnSO₄ 0.025 percent for 4 h) and T_1 (seeds pelleted with 50 borax mg kg⁻¹ seed). Control treatment (T_9) recorded significantly lower total chlorophyll content.

At 60 DAS also, total chlorophyll content of leaves was significantly influenced by seed invigouration treatments. Except T_7 ($T_3 + Trichoderma viride$ seed treatment10 g kg⁻¹ seed) and T₉ (control), all other treatments recorded lower chlorophyll content compared to 30 DAS. Among the treatments, the highest total chlorophyll content (4.96 mg g⁻¹) was observed in T₃ and it was statistically on par with with T₄. The control treatment (T₉) recorded the lowest total chlorophyll content (2.77 mg g⁻¹) and was on a line with T₅ (seeds pelleted with borax 50 mg kg⁻¹ soil+ *Trichoderma viride* seed treatment 10g kg⁻¹ seed) and T₈ (T₄ + *Trichoderma viride* seed treatment 10g kg⁻¹ seed).

4.2.3.2.2 Chlorophyll a Content

The effect of seed invigouration treatments on chlorophyll a content at 30 and 60 DAS is shown in Table 10.

At 30 DAS, seed invigouration treatments significantly influenced the chlorophyll a content. The treatment, T_4 (seeds primed in ZnSO₄ 0.05 percent for 4 h) recorded significantly higher chlorophyll a content (2.23 mg g⁻¹) and was statistically comparable with T_1 (seeds pelleted with borax 50 mg kg seed⁻¹) and T_3

(seeds primed in ZnSO₄ 0.025 percent for 4 h). The lowest value was recorded in control treatment (1.06 mg g⁻¹).

Similarly, at 60 DAS also, chlorophyll a content was found significant. Among the treatments, T_3 recorded the highest chlorophyll a content (2.39 m g⁻¹), which was comparable with T_4 (seeds primed in ZnSO₄ 0.05 percent for 4 h). Similar to that at 30 DAS, control recorded the lowest chlorophyll a content and was statistically on par with T_8 (T_4 + *Trichoderma viride* seed treatment 10 g kg⁻¹ seed).

4.2.3.2.3 Chlorophyll b Content

Chlorophyll b content was also significantly influenced by seed invigouration methods at 30 DAS and 60 DAS (Table 10).

At 30 DAS, the highest chlorophyll b content (2.88 mg g^{-1}) was registered in the treatment T₄ (seeds primed in ZnSO₄ 0.05 percent for 4 h) and was statistically on par with T₃ (seeds primed in ZnSO₄ 0.025 percent for 4 h), T₂ (seeds pelleted with borax 100 mg kg⁻¹ seed) and T₁ (seeds pelleted with borax 50 mg kg⁻¹ seed). The control (T₉) recorded significantly lower chlorophyll b content (1.09) among the treatments.

At 60 DAS, significantly higher chlorophyll b content (2.57 mg g⁻¹) was recorded in the treatment T₃ and was comparable with T₂, T₃ and T₆ (T₂ + *Trichoderma viride* seed treatment 10g kg⁻¹ seed). The treatment, T₅ (T₁ + *Trichoderma viride* seed treatment 10g kg⁻¹ seed) recorded the lowest chlorophyll b content (1.44 mg g⁻¹) and was on a line with T₈ (T₄ + *Trichoderma viride* seed treatment 10g kg⁻¹ seed) and control (T₉).

4.2.3.3 Crop Growth Rate

Data regarding to the influence of seed invigouration treatments on crop growth rate from 30 DAS to 60 DAS and from 60 DAS to harvest stage are presented in Table 11.

Treatments	CGR (g r	$m^{-2} day^{-1}$)	RGR (mg	g ⁻¹ day ⁻¹)
	30 DAS to	60 DAS to	30 DAS to 60	60 DAS to
-	60 DAS	harvest	DAS	harvest
T1	11.46	16.81	45.22	24.92
T ₂	9.83	14.47	35.95	22.41
T ₃	8.97	15.51	34.01	25.21
Τ4	9.28	17.37	33.67	25.82
T5	6.60	9.98	24.16	19.81
Τ ₆	10.53	15.15	41.23	24.43
Τ ₇	6.34	8.30	24.53	17.24
T_8	5.69	9.28	28.56	20.52
Т9	6.07	10.18	31.37	24.11
SEm (±)	0.56	0.62	0.97	0.80
CD (0.05)	1.698	1.888	2.935	2.681

Table 11. Effect of seed invigouration treatments on crop growth rate and relative growth rate of grain cowpea

Seed invigouration treatments had significant effect on CGR at both stages of observation.

From 30 to 60 DAS, seeds pelleted with borax 50 mg kg⁻¹ seed (T₁) recorded the highest CGR (11.46 g m⁻² day⁻¹) and was statistically comparable with T₆ (T₂ + *Trichoderma viride* seed treatment 10g kg⁻¹ seed (T₆) and T₂ (seeds pelleted with borax 100 mg kg⁻¹ seed). The treatment T₈ (seeds primed in ZnSO₄ 0.05 percent for 4 h + *Trichoderma viride* seed treatment 10g kg⁻¹ seed) recorded the lowest CGR (5.69 g m⁻² day⁻¹) and it was statistically comparable with T₇ (seeds primed in ZnSO₄ 0.025 percent for 4 h + *Trichoderma viride* seed treatment 10g kg⁻¹ seed), T₅ (T₁+ *Trichoderma viride* seed treatment 10g kg⁻¹ seed) and T₉ (control).

Similarly, from 60 DAS to harvest stage, T_4 (seeds primed in ZnSO₄ 0.05 percent for 4 h) recorded the highest CGR (17.37 g m⁻² day⁻¹) and it was statistically on a line with T_1 and T_3 . The lowest CGR was observed in T_7 and it was statistically comparable with T_8 , T_5 and T_9 .

4.2.3.4 Relative Growth Rate

Data pertaining to the effect of seed invigouration treatments on RGR from 30 DAS to 60 DAS and from 60 DAS to harvest stage are presented in Table 11. Seed invigouration treatments favourably influenced the RGR at both the stages of observation.

Results on RGR from 30 DAS to 60 DAS revealed that the treatment, T_1 (seeds pelleted with borax 50 mg kg⁻¹ seed) recorded significantly higher RGR (45.22 mg g⁻¹ day⁻¹). The treatment T_1 was followed by T_6 ($T_2 + Trichoderma viride$ seed treatment 10g kg⁻¹ seed). The lowest RGR was recorded by T_7 (seeds primed in ZnSO₄ 0.025 percent for 4 h + *Trichoderma viride* seed treatment 10g kg⁻¹ seed) and was comparable with T_5 ($T_1 + Trichoderma viride$ seed treatment 10 g kg⁻¹ seed).

From 60 DAS to harvest stage, T_4 (seeds primed in ZnSO₄ 0.05 percent for 4 h) recorded the highest RGR (25.82 mg g⁻¹ day⁻¹) which was statistically on a line with T_3 (seeds primed in ZnSO₄ 0.025 percent for 4 h), T_1 (seeds pelleted with borax

50 mg kg⁻¹ seed), T₆ and T₉ (control). The treatment T₇ recorded the lowest RGR (17.24 mg g⁻¹ day⁻¹) and was statistically on par with T₅ (T₁ + *Trichoderma viride* seed treatment 10g kg⁻¹ seed).

4.2.4 Nodule Parameters

Results on nodule parameters *viz.*, total nodules per plant, effective nodules per plant, nodule fresh weight and nodule dry weight are presented in Table 12.

4.2.4.1 Total Nodules Per Plant

Seed invigouration methods had significant effect on total number of nodules per plant (Table 12). Seeds pelleted with borax 50 and 100 mg kg⁻¹ seed (T₁ and T₂) recorded the highest total number of nodules per plant (32.7) and it was statistically on par with T₆ (T₂ + *Trichoderma viride* seed treatment 10 g kg⁻¹ seed). Among the treatments, the control (T₉) recorded the lowest number of nodules per plant (12.00).

4.2.4.2 Effective Nodules Per Plant

Seed invigouration treatments significantly influenced the effective nodules per plant (Table 12). The highest number of effective nodules per plant (29.0) was recorded in the treatment T_2 (seeds pelleted with borax 100 mg kg⁻¹ seed). It was statistically on par with T_1 (seeds pelleted with borax 50 mg kg⁻¹seed) and T_6 (T_2 + *Trichoderma viride* seed treatment 10 g kg⁻¹ seed). The control (T_9) recorded the lowest number of effective nodules per plant (8.00).

4.2.4.3 Fresh Weight of Nodules Per plant

Fresh weight of nodules per plant was significantly influenced by seed invigouration treatments. Seeds primed in ZnSO₄ 0.05 percent for 4 h (T₄) recorded nodules with the highest fresh weight (0.60 g) and it was significantly superior to other seed invigouration treatments. The treatment T₄ was followed by T₃ (seeds primed in ZnSO₄ 0.05 percent for 4 h) and T₃ was statistically on par with T₈ (T₄+ *Trichoderma viride* seed treatment 10g kg⁻¹ seed). Among the treatments, control (T₉) registered the lowest fresh weight of nodules per plant (0.15 g).

Treatments	Total no. of	No. of effective	Nodule fresh	Nodule dry
	nodules per	nodules per	weight	weight
	plant	plant	(g per plant)	(g per plant)
T ₁	32.7	27.3	0.33	0.06
T ₂	32.7	29.0	0.43	0.08
T ₃	20.3	17.0	0.45	0.08
T4	25.3	22.3	0.60	0.09
T5	18.0	14.7	0.22	0.03
T ₆	29.7	26.0	0.25	0.06
T ₇	17.3	15.7	0.29	0.04
T ₈	22.7	20.0	0.33	0.05
Τ9	12.0	8.0	0.15	0.03
SEm (±)	1.9	1.5	0.03	0.01
CD (0.05)	5.74	4.41	0.074	0.014

 Table 12. Effect of seed invigouration treatments on nodule parameters of grain

 cowpea at 50 per cent flowering

.2.4.4 Dry Weight of Nodules Per Plant

Seed invigouration treatments significantly influenced the nodule dry weight per plant (Table 12). Seeds primed in ZnSO₄ 0.05 percent for 4 h (T₄) recorded the highest dry weight (0. 09 g) and it was statistically on par with T₃ (seeds primed in ZnSO₄ 0.05 percent for 4 h) and T₂ (seeds pelleted with borax 100 mg kg⁻¹ seed). The control (T₉) recorded the lowest dry weight of nodules (0.03 g).

4.2.5 Yield Parameters

The influence of seed invigoration treatments on yield attributes of grain cowpea are presented in Table 13.

4.2.5.1 Days to 50 Percent Flowering

Seed invigouration treatments did not have any significant effect on days to 50 percent flowering (Table 13). Though it was not significant T_4 (seeds primed in ZnSO₄ 0.05 percent for 4 h) recorded lesser days (41) to 50 percent flowering.

4.2.5.2 Pods Per Plant

Seeds primed in ZnSO₄ 0.05 percent for 4 h (T₄) recorded the highest no. of pods per plant (24.13) which was significantly higher to other treatments (Table 13). The treatment T₄ was followed by T₂ (seed pelleted with borax 100 mg kg⁻¹ seed) which was comparable with T₃ (seeds primed in ZnSO₄ 0.025 percent for 4 h), T₁ (seed pelleted with borax 100 mg kg⁻¹ seed) and T₆ (T₁ + *Trichoderma viride* seed treatment 10 g kg⁻¹ seed). The control (T₉) recorded the lowest no. of pods per plant (11.06).

4.2.5.3 Seeds Per Pod

Seeds per pod was not significantly influenced by seed invigouration treatments (Table 13).

4.2.5.4 Pod Length

Differences in the length of pods due to seed invigouration treatments are depicted in Table 13. Among the treatments, seeds primed in ZnSO₄ 0.05 percent

for 4 h (T₄) recorded the highest pod length (17.47 cm) and it was statistically on par with T₃ (seeds primed in ZnSO₄ 0.025 percent for 4 h), T₆ (seed pelleted with borax 50 mg kg⁻¹ seed + *Trichoderma viride* seed treatment 10g kg⁻¹ seed), T₁ and T₂ (seeds pelleted with borax 50 and 100 mg kg⁻¹ seed). The shortest pods were observed in the control treatment (14.99 cm).

4.2.5.5 Pod Girth

Results in Table 13 revealed that pod girth was significantly influenced by seed invigouration treatments. Among the treatments, seeds primed in ZnSO₄ 0.05 percent for 4 h (T₄) recorded the highest pod girth (2.00 cm) which was statistically on par with T₁, T₂ (seed pelleted with borax 50 and 100 mg kg⁻¹ seed), T₃ (seeds primed in ZnSO₄ 0.025 percent for 4 h) and T₈ (T₄ + *Trichoderma viride* seed treatment 10g kg⁻¹ seed. The lowest pod girth was observed in control (1.39 cm).

4.2.5.6 Pod Weight Per Plant

Pod weight was significantly influenced by seed invigouration treatments (Table 13). Seeds primed in ZnSO₄ 0.05 percent for 4 h (T₄) recorded the highest pod weight (17.05 g) and it was statistically comparable with T₁ (seeds pelleted with borax 50 mg kg⁻¹ seed), T₃ (seed primed with ZnSO₄ 0.025 percent for 4 h), T₂ (seeds pelleted with borax 100 mg kg⁻¹ seed) and T₆ (T₂+ *Trichoderma viride* seed treatment 10g kg⁻¹ seed). The control (T₉) recorded the lowest pod weight (9.34 g).

4.2.5.7 100 Seed Weight

Seed invigouration treatments did not have any significant effect on hundred seed weight (Table 13).

4.2.6 Yield and Harvest Index

Results relating to the effect of seed invigouration treatments on seed yield per plant, seed yield ha⁻¹, haulm yield per plant, haulm yield ha⁻¹ and harvest index are presented in Table 14.

4.2.6.1 Seed Yield Per Plant

Seed invigouration treatments had a significant effect on seed yield per plant. Seeds primed in ZnSO₄ 0.05 percent for 4 h (T₄) recorded the highest seed yield per plant (14.60 g) which was statistically on par with T₃ (seeds primed in ZnSO₄ 0.025 percent), T₁ and T₂ (seeds pelleted with borax 50 and 100 mg kg⁻¹ seed) and T₆ (T₂ + *Trichoderma viride* seed treatment 10g kg⁻¹ seed). The control (T₉) recorded the lowest seed yield per plant (6.93 g) and it was statistically comparable with T₇ and T₈ (seeds primed in ZnSO₄ 0.025 and 0.05 percent + *Trichoderma viride* seed treatment 10 g kg⁻¹ seed).

4.2.6.2 Seed Yield Per Hectare

Seed yield ha⁻¹ was favourably influenced by seed invigouration (Table 14) and the results followed the similar trend as that of seed yield per plant. The highest seed yield ha⁻¹ (1446 kg ha⁻¹) was registered in T₄ (seeds primed in ZnSO₄ 0.05 percent for 4 h) and it was statistically on par with T₃ (seeds primed in ZnSO₄ 0.025 percent for 4 h), T₁ and T₂ (seeds pelleted with borax 50 and 100 mg kg⁻¹ seed) and T₆ (seeds pelleted with borax100 mg kg⁻¹ seed + *Trichoderma viride* seed treatment 10g kg⁻¹ seed). The lowest seed yield (842 kg ha⁻¹) was recorded by the control (T₉) and it was statistically comparable with T₈ (T₄ + *Trichoderma viride* seed treatment 10 g kg⁻¹ seed).

4.2.6.3 Haulm Yield Per Plant

Seed invigouration treatments had significant effect on haulm yield per plant (Table 14). Seeds primed in ZnSO₄ 0.05 percent for 4 h (T₄) recorded the highest haulm yield per plant (26.35 g) and it was statistically comparable with T₁ (seeds pelleted with borax 50 kg⁻¹ seed), T₆ (T₂ + *Trichoderma viride* seed treatment 10 g kg⁻¹ seed), T₂ (seeds pelleted with borax 100 kg⁻¹ seed) andT₃ (seeds primed in ZnSO₄ 0 0.025 percent for 4 h). The control (T₉) recorded lower haulm yield per plant (16.61 g) but was on par with T₅ (T₁ + *Trichoderma viride* seed treatment 10 g kg⁻¹ seed), T₇ (T₃ + *Trichoderma viride* seed treatment 10 g kg⁻¹ seed).

pod (cm) (cm) (g per plant) v 15.23 16.64 1.87 16.98 1.87 16.98 15.13 16.57 1.93 15.97 15.97 16.97 15.97 15.13 16.90 1.84 16.31 16.31 16.31 16.31 15.87 16.90 17.47 2.00 17.05 <	per cent	No. of pods N	No. of seeds per	Pod length	Pod girth	Pod weight	100 seed
$ \begin{array}{ c c c c c c c c c c c c c c c c c c c$			pod	(cm)	(cm)	(g per plant)	weight (g)
$\begin{array}{ c c c c c c c c c c c c c c c c c c c$		18.40	15.23	16.64	1.87	16.98	11.45
15.87 16.90 1.84 16.31 16.10 17.47 2.00 17.05 14.83 16.19 1.79 12.28 15.40 16.80 1.83 15.32 15.40 16.80 1.83 15.32 15.20 15.93 1.82 11.58 15.20 15.93 1.82 11.58 14.67 16.42 1.85 10.16 14.67 16.42 1.85 10.16 14.43 14.99 1.39 9.34 0.49 0.31 0.05 0.89 NS 0.940 0.165 2.667		20.53	15.13	16.57	1.93	15.97	10.96
16.10 17.47 2.00 17.05 14.83 16.19 1.79 12.28 15.40 16.80 1.83 15.32 15.20 15.93 1.82 11.58 14.67 16.42 1.85 10.16 14.43 14.99 1.39 9.34 0.49 0.31 0.05 0.89 NS 0.940 0.165 2.667		20.47	15.87	16.90	1.84	16.31	11.91
14.83 16.19 1.79 12.28 15.40 16.80 1.83 15.32 15.20 15.93 1.82 11.58 14.67 16.42 1.85 10.16 14.43 14.99 1.39 9.34 0.49 0.31 0.05 0.89 NS 0.940 0.165 2.667		24.13	16.10	17.47	2.00	17.05	11.73
15.40 16.80 1.83 15.32 15.20 15.93 1.82 11.58 14.67 16.42 1.85 10.16 14.43 14.99 1.39 9.34 0.49 0.31 0.05 0.89 NS 0.940 0.165 2.667		18.00	14.83	16.19	1.79	12.28	10.78
15.20 15.93 1.82 11.58 14.67 16.42 1.85 10.16 14.43 14.99 1.39 9.34 0.49 0.31 0.05 0.89 NS 0.940 0.165 2.667		18.07	15.40	16.80	1.83	15.32	11.20
14.67 16.42 1.85 10.16 14.43 14.99 1.39 9.34 0.49 0.31 0.05 0.89 NS 0.940 0.165 2.667		16.87	15.20	15.93	1.82	11.58	10.52
14.43 14.99 1.39 9.34 0.49 0.31 0.05 0.89 NS 0.940 0.165 2.667		15.47	14.67	16.42	1.85	10.16	10.90
0.49 0.31 0.05 0.89 NS 0.940 0.165 2.667		11.06	14.43	14.99	1.39	9.34	10.18
NS 0.940 0.165 2.667		1.54	0.49	0.31	0.05	0.89	0.63
	-	4.640	NS	0.940	0.165	2.667	NS

B

Table 13. Effect of seed invigouration treatments on yield attributes of grain cowpea

x											
Harvest index	0.26	0.24	0.26	0.27	0.24	0.25	0.25	0.24	0.21	0.01	0.030
Haulm yield (kg ha ⁻¹)	3837	3846	3611	3876	3504	3628	3315	3413	3178	92	277
Seed yield (kg ha ⁻¹)	1246	1234	1250	1446	1100	1213	1094	1063	842	78	235.6
Haulm yield per plant (g)	26.28	23.76	23.02	26.35	17.78	24.01	17.60	17.17	16.61	1.43	4.331
Seed yield per plant (g)	13.06	12.80	13.60	14.60	9.73	12.67	8.20	7.47	6.93	0.78	2.369
Treatments	Tı	T_2	Τ ₃	T_4	T_5	T_6	T_7	T ₈	T9	SEm (±)	CD (0.05)

Table 14. Effect of seed invigouration treatments on yield and harvest index of grain cowpea

4.2.6.4 Haulm Yield Per Hectare

Seed invigouration treatments also had significant effect on the haulm yield ha⁻¹ of grain cowpea (Table 14). The results of haulm yield ha⁻¹ followed the similar trend as that of haulm yield per plant. Seeds primed in ZnSO₄ 0.05 percent for 4 h (T₄) recorded the highest haulm yield (3876 kg ha⁻¹) among the treatments and it was statistically comparable with T₁ and T₂ (seeds pelleted with borax 50 and 100 mg kg⁻¹ seed), T₆ (T₂ + *Trichoderma viride* seed treatment 10 g kg⁻¹ seed) and T₃ (seeds primed in ZnSO₄ 0.025 percent for 4 h). The control recorded the lowest haulm yield per ha (3178 kg ha⁻¹) but was statistically on a line with T₇ (T₃ + *Trichoderma viride* seed treatment 10 g kg⁻¹ seed).

4.2.6.5 Harvest Index

The treatment T₄ (seeds primed in ZnSO₄ 0.05 percent for 4 h) recorded higher HI (0.27) (Table 14) and it was statistically on par with T₁ and T₂ (seeds pelleted with borax 50 and 100 mg kg⁻¹ seed), T₃ (seeds primed in ZnSO₄ 0.025 percent for 4 h), T₆ (T₂+ *Trichoderma viride* seed treatment 10 g kg⁻¹ seed), and T₇ (T₃ + *Trichoderma viride* seed treatment 10 g kg⁻¹ seed). The control treatment registered the lowest harvest index (0.21) but it was on par with T₅ (T₁ + *Trichoderma viride* seed treatment 10 g kg⁻¹ seed) and T₈ (T₄ + *Trichoderma viride* seed treatment 10 g kg⁻¹ seed).

2.7 Quality Parameter

4.2.7.1 Crude Protein Content of Seed

The influence of seed invigouration treatments on crude protein content of the seed is furnished in Table 15.

Results revealed that seed invigouration treatments had significant effect on the crude protein content of seed. Among the treatments, T_4 (seeds primed in ZnSO₄ 0.05 percent for 4 h) recorded significantly higher crude protein content (27.11 percent) which was statistically comparable with all seed invigouration treatments except T_8 ($T_4 + Trichoderma viride$ seed treatment 10 g kg⁻¹ seed). Crude protein content of seed was the lowest in control (T_9).

4.2.8 Nutrient Uptake by Crop

Uptake of N, P, K, Zn and B by the crop at harvest stage are presented in Table 16 to 20.

4.2.8.1 N Uptake by Crop

The results presented in Table 16 indicated that seed invigouration treatments significantly influenced the total N uptake by the crop. Seeds primed in ZnSO₄ 0.05 percent for 4 h (T₄) recorded the highest N uptake by grain cowpea (96.38 kg ha⁻¹) which was statistically comparable with T₁ (seeds pelleted with borax 50 and 100 mg kg seed⁻¹), T₃ (seeds primed in ZnSO₄ 0.025 percent for 4 h) and T₆ (seeds pelleted with borax 100 mg kg seed⁻¹ + *Trichoderma viride* seed treatment 10g kg⁻¹). The lowest total N uptake (51.31 kg ha⁻¹) by the crop was registered in T₉ (control).

The N uptake by haulm was also found significant. Among the treatments, the highest N uptake (51.64 kg ha⁻¹) by haulm was registered in T_7 (T_3 + *Trichoderma viride* seed treatment 10g kg⁻¹ seed) and it was on a line with T₄, T₆, T_5 (T_1 + *Trichoderma viride* seed treatment 10g kg⁻¹ seed), T_1 , T_2 and T_3 (seeds primed in ZnSO₄ 0.05 percent for 4 h). The control treatment recorded the lowest N uptake by haulm (32.83 kg ha⁻¹).

Table 15.	Effect of seed	invigouration	treatments	on crude	protein c	ontent of
	seed					

Treatments	Crude protein content (%)
T_1 -Seed pelleting with borax 50 mg kg ⁻¹ seed	26.50
T_2 -Seed pelleting with borax 100 mg kg ⁻¹ seed	26.25
T_3 -Seed priming with ZnSO4 0.025 per cent for 4 h $$	26.25
T_4 -Seed priming with ZnSO4 0.05 per cent for 4 h $$	27.11
T ₅ -Seed pelleting with borax 50 mg kg ⁻¹ seed + <i>Trichoderma viride</i> seed treatment10 g kg ⁻¹ seed	25.25
T ₆ -Seed pelleting with borax 100 mg kg ⁻¹ seed + <i>Trichoderma viride</i> seed treatment 10 g kg ⁻¹ seed	25.81
T ₇ -Seed priming with ZnSO ₄ 0.025 per cent for 4h + <i>Trichoderma viride</i> seed treatment 10 g kg ⁻¹ seed	25.38
T ₈ -Seed priming with ZnSO ₄ 0.05 per cent for 4h + <i>Trichoderma viride</i> seed treatment10 g kg ⁻¹ seed	23.63
T ₉ -Control	21.00
SEm (±)	0.74
CD (0.05)	2.231

Seed invigouration treatments also significantly influenced the N uptake by seed. The treatment T₄ recorded the highest N uptake by grain (46.96 kg ha⁻¹) which was statistically on par with T₁, T₂, T₃ and T₆. The lowest N uptake by seed was recorded in control (18.48 kg ha⁻¹).

4.2.8.2 P Uptake

Seed invigouration treatments significantly influenced the total P uptake by the crop (Table 17). Seeds primed in ZnSO₄ 0.05 percent for 4 h (T₄) recorded the highest total P uptake by crop (35.56 kg ha⁻¹) and it was statistically comparable with T₂ (seeds pelleted with borax 100 mg kg⁻¹ seed). The treatment T₂ was comparable with T₃ (seeds primed in ZnSO₄ 0.025 percent for 4 h) and T₆ (T₂ + *Trichoderma viride* seed treatment 10g kg⁻¹ seed). The control (T₉) recorded the lowest total P uptake (14.69 kg ha⁻¹) and was significantly inferior to other treatments.

Seed invigouration treatments also significantly influenced the P uptake by haulm. The highest P uptake by haulm (17.02 kg ha⁻¹) was observed in T₂ and it was followed by T₇ (T₃+ *Trichoderma viride* seed treatment 10g kg⁻¹ seed). The treatment T₇ was statistically comparable with T₄ and T₃. The control (T₉) recorded significantly lower P uptake by haulm (8.61 kg ha⁻¹).

Phosphorus uptake by seed was also found significant. Among the treatments, the highest P uptake by seed (20.83 kg ha⁻¹) was observed in the treatment T_4 and it was followed by T_6 . The treatment T_6 was statistically on par with T_2 , T_3 and T_1 (seeds pelleted with borax 50 mg kg⁻¹ seed). Among the treatments, the control recorded the lowest P uptake by seed (6.41 kg ha⁻¹).

4.2.8.3 K Uptake

Seed invigouration treatments significantly influenced the total K uptake by crop (Table 18). The treatment, T₄ (seeds primed in ZnSO₄ 0.05 percent for 4 h) recorded the highest total K uptake (63.70 kg ha⁻¹), which was comparable with T₃ (seeds primed in ZnSO₄ 0.025 percent for 4 h), T₁ and T₂ (seeds pelleted with borax 50 and 100 mg kg⁻¹ seed) and T₆ (seeds pelleted with borax 100 mg kg seed⁻¹ +

Trichoderma viride seed treatment 10g kg⁻¹ seed). The control (T₉) recorded the lowest total K uptake by crop $(33.41 \text{ kg ha}^{-1})$.

Potassium uptake by haulm was also significantly influenced by seed invigouration treatments. Seeds primed in ZnSO₄ 0.05 percent for 4 h (T₄) recorded higher K uptake by haulm (31.17 kg ha⁻¹) and was statistically comparable with T₁ and T₂, T₃ T₅ (T₁ + *Trichoderma viride* seed treatment 10 g kg⁻¹ seed), T₆ and T₈ (T₄ + *Trichoderma viride* seed treatment 10g kg⁻¹ seed). The control treatment recorded significantly lower value (16.47 kg ha⁻¹).

Seed invigouration treatments also markedly influenced the K uptake by seed. The treatment T_1 recorded the highest K uptake by seed (32.96 kg ha⁻¹) which was statistically comparable with T_2 , T_3 , T_4 and T_6 . The control registered the lowest K uptake by seed (16.94 kg ha⁻¹).

4.2.8.4 Zn Uptake

Seed invigouration treatments had a significant effect on total Zn uptake by crop (Table 19). The treatment, T_8 (seeds primed in ZnSO₄ 0.05 percent for 4 h + *Trichoderma viride* seed treatment 10g kg⁻¹ seed) recorded the highest total Zn uptake by crop which was statistically comparable with all treatments except T₅ (seeds pelleted with borax 50 mg kg⁻¹ seed + *Trichoderma viride* seed treatment 10g kg⁻¹ seed), T₂ (seeds pelleted with borax 100 mg kg⁻¹ seed) and control (T₉).

Zn uptake by haulm was also significantly influenced by seed invigouration treatments. The treatment T_8 (seeds primed in ZnSO₄ 0.05 percent for 4 h + *Trichoderma viride* seed treatment 10g kg⁻¹ seed) registered the highest Zn uptake by haulm which was statistically comparable with all seed invigouration treatments except control. The control registered the lowest Zn uptake by haulm (0.186 kg ha⁻¹).

The highest Zn uptake by seed was recorded in T_4 (seeds primed in 0.05 percent ZnSO₄ for 4 h) and it was statistically comparable with T_3 (seeds primed with 0.025 percent ZnSO₄ for 4 h), T_7 (T_3 + *Trichoderma viride* seed treatment 10g

kg⁻¹ seed) and T₈ (T₄+ *Trichoderma viride* seed treatment 10g kg⁻¹ seed). The control treatment registered the lowest Zn uptake by seed (0.061kg ha⁻¹).

4.2.8.5 B Uptake

Seed invigouration treatments significantly influenced the total B uptake by grain cowpea (Table 20). Among the treatments, T_2 (seeds pelleted with borax 100 mg kg⁻¹ soil) registered higher total B uptake by crop and it was statistically on par with all treatments except T_7 (seeds primed in ZnSO₄ 0.025 percent for 4 h + *Trichoderma viride* seed treatment 10 g kg⁻¹ seed) and the lowest total B uptake by crop (0.298 kg ha⁻¹) was registered in control.

Seed invigouration treatment also had a significant effect on B uptake by haulm. The treatment T₂ registered the highest B uptake by haulm which was statistically comparable with T₄ (seeds primed in ZnSO₄ 0.05 percent for 4 h), T₆ (T₂+*Trichoderma viride* seed treatment 10 g kg⁻¹ seed) and T₇. The lowest B uptake by haulm was recorded in control (T₉) (0.239 kg ha⁻¹).

Boron uptake by seed was also favourably influenced by seed invigouration treatments. The treatment T_8 recorded the highest uptake of B by seed (0.112 g ha⁻¹) which was comparable with T_4 and T_3 (seeds primed in ZnSO₄ 0.025 percent for 4 h).

	<u>-</u>		
Treatment		N uptake	
	Uptake by haulm	Uptake by seed	Total uptake
T ₁	46.69	45.40	92.10
T2	43.37	43.70	87.07
T ₃	44.31	43.94	88.25
T4	49.43	46.96	96.38
T5	47.49	32.50	79.99
T_6	47.81	40.42	88.23
T ₇	51.64	32.76	84.40
Τ ₈	40.88	25.57	66.45
T9	32.83	18.48	51.31
SEm (±)	3.23	3.07	3.41
CD (0.05)	9.763	9.271	10.321

Table 16. Effect of seed invigouration treatments on N uptake by crop at harvest, kg ha⁻¹

Kg ha			
Treatment		P uptake by crop	
	Uptake by haulm	Uptake by seed	Total uptake
T1	13.48	15.10	28.59
T2	17.02	15.79	32.82
T ₃	14.88	15.64	30.53
T4	14.73	20.83	35.56
T5	11.84	10.99	22.83
T ₆	12.38	17.28	29.66
T ₇	15.33	10.87	26.20
T ₈	12.85	8.47	21.32
T9	8.28	6.41	14.69
SEm (±)	0.58	0.86	1.08
CD (0.05)	1.741	2.614	3.271

Table 17. Effect of seed invigouration treatments on P uptake by crop at harvest, kg ha⁻¹

8 s - 2 s

Treatment	V unteles her ever					
Treatment		K uptake by crop				
	Uptake by haulm	Uptake by seed	Total uptake			
T ₁	29.56	32.96	62.52			
T2	30.58	29.74	60.32			
T ₃	30.35	32.43	62.78			
T4	31.17	32.53	63.70			
T5	28.67	23.18	51.85			
T ₆	29.48	28.74	58.22			
T ₇	24.68	19.74	44.41			
T ₈	30.68	18.45	45.60			
Т9	16.47	16.94	33.41			
SEm (±)	1.69	1.94	2.99			
CD (0.05)	5.106	5.852	9.061			

Table 18. Effect of seed invigouration treatments on K uptake by crop at harvest, kg ha⁻¹

K5 III			
Treatment		Zn uptake by cro	p
	Uptake by haulm	Uptake by seed	Total uptake
T ₁	0.217	0.088	0.305
T ₂	0.217	0.077	0.294
T ₃	0.221	0.090	0.310
T4	0.213	0.102	0.315
T5	0.206	0.082	0.289
T ₆	0.221	0.087	0.308
T ₇	0.216	0.094	0.310
Τ ₈	0.236	0.093	0.329
T9	0.186	0.061	0.246
SEm (±)	0.008	0.004	0.009
CD (0.05)	0.0248	0.0131	0.027

Table 19. Effect of seed invigouration treatments on Zn uptake by crop at harvest, kg ha⁻¹

kg lid			
Treatment		B uptake by crop	
	Uptake by haulm	Uptake by seed	Total uptake
T1	0.285	0.079	0.364
T ₂	0.346	0.073	0.419
T ₃	0.279	0.097	0.376
T4	0.307	0.104	0.410
T5	0.282	0.078	0.360
T ₆	0.301	0.088	0.389
T ₇	0.215	0.083	0.298
T ₈	0.245	0.112	0.356
T9	0.239	0.059	0.298
SEm (±)	0.018	0.007	0.025
CD (0.05)	0:056	0.021	0.075

80 S Y 386 - Y 2

Table 20. Effect of seed invigouration treatments on B uptake by crop at harvest, kg ha⁻¹

4.2.9 Disease Incidence

Seed invigouration had significant effect on anthracnose disease incidence in grain cowpea (Table 21). Anthracnose disease was the major disease observed when the crop was at 20 DAS. From the results, it was observed that, seed invigouration treatments registered lower incidence of anthracnose compared to control. The lowest percentage of incidence (20.7 percent) was observed in the treatment T₄ (seeds primed in ZnSO₄ 0.05 percent for 4h). It was followed by T₃ (seeds primed in ZnSO₄ 0.025 percent for 4h) and T₃ was statistically on a line with T₁ and T₂ (seeds pelleted with borax 50 and 100 mg kg⁻¹ seed) and T₆ (T₁ + *Trichoderma viride* seed treatment 10 g kg⁻¹ seed). The highest percentage incidence was observed in control (33.9 percent).

4.2.10 Economics

The economics of cultivation in terms of net income and B: C ratio as influenced by seed invigouration treatments is presented in Table 22.

4.2.10.1 Net Income

Net Income was also significantly influenced by seed invigouration treatments as evident from Table 22. Results followed the similar trend as that of gross income. Among the treatments, T_4 (seeds primed in ZnSO₄ 0.05 percent for 4 h) recorded significantly higher net income ha⁻¹ (₹ 55, 387 ha⁻¹). The lowest income was registered in T_9 (control) and was significantly different from other treatments.

4.2.10.2 B:C Ratio

Benefit cost ratio also followed the similar trend as that of gross and net income (Table 22). Seeds primed in ZnSO₄ 0.05 percent for 4 h (T₄) registered the highest B: C ratio (1. 92) and it was statistically comparable with T₃ (seeds primed in ZnSO₄ 0.025 percent for 4 h), T₁ and T₂ (seeds pelleted with borax 50 and 100 mg kg⁻¹ seed) and T₆ (T₂+ *Trichoderma viride* seed treatment 10 g kg⁻¹ seed). The control treatment (T₉) registered the lowest B:C ratio (1.12).

		V .	
Treatments	Percentage disease index		
T_1 -Seed pelleting with borax 50 mg kg ⁻¹ seed	22.4	(28.22)	
T ₂ -Seed pelleting with borax 100 mg kg ⁻¹ seed	22.7	(28.40)	
T ₃ -Seed priming with ZnSO ₄ 0.025 per cent for 4 h	21.7	(27.72)	
T ₄ -Seed priming with ZnSO ₄ 0.05 per cent for 4 h	20.7	(27.01)	
T ₅ -Seed pelleting with borax 50 mg kg ⁻¹ seed + Trichoderma <i>viride</i> seed treatment10 g kg ⁻¹ seed	24.0	(29.32)	
T ₆ -Seed pelleting with borax 100 mg kg ⁻¹ seed + <i>Trichoderma viride</i> seed treatment 10 g kg ⁻¹ seed	22.7	(28.42)	
T ₇ -Seed priming with ZnSO ₄ 0.025 per cent for 4h + <i>Trichoderma viride</i> seed treatment 10 g kg ⁻¹ seed	24.3	(29.54)	
T_8 -Seed priming with ZnSO ₄ 0.05 per cent for 4h + <i>Trichoderma viride</i> seed treatment10 g kg ⁻¹ seed	24.0	(29.27)	
T ₉ -Control	33.9	(35.56)	
SEm (±)		0.96	
CD (0.05)		2.894	

Table 21. Effect of seed invigouration treatments on percentage disease index of anthracnose

Values in parentheses are transformed values, (arc sine transformation)

Treatments	Net income (₹ ha ⁻¹)	B: C ratio
T_1 -Seed pelleting with borax 50 mg kg ⁻¹ seed	39282	1.65
T ₂ -Seed pelleting with borax 100 mg kg ⁻¹ seed	38170	1.63
T ₃ -Seed priming with ZnSO ₄ 0.025 per cent for 4 h	39,721	1.66
T ₄ -Seed priming with ZnSO ₄ 0.05 per cent for 4 h	55,387	1.92
T ₅ -Seed pelleting with borax 50 mg kg ⁻¹ seed + Trichoderma <i>viride</i> seed treatment10 g kg ⁻¹ seed	27,590	1.46
T ₆ -Seed pelleting with borax 100 mg kg ⁻¹ seed + <i>Trichoderma viride</i> seed treatment 10 g kg ⁻¹ seed	36,452	1.60
T ₇ -Seed priming with ZnSO ₄ 0.025 per cent for 4h + <i>Trichoderma viride</i> seed treatment 10 g kg ⁻¹ seed	27, 223	1.45
T ₈ -Seed priming with ZnSO ₄ 0.05 per cent for 4h + <i>Trichoderma viride</i> seed treatment10 g kg ⁻¹ seed	24,695	1.41
T ₉ -Control	7, 385	1.12
SEm (±)	1, 259	0.10
CD (0.05)	3807.8	0.312

Table 22. Effect of seed invigouration treatments on economics of cultivation

a

4.2.11 Soil Nutrient Status

The results on the effect of seed invigouration treatments on organic carbon content and available N, P, K, Zn and B status in the soil after the experiment are presented in Table 23 and 24.

4.2.9.11.1 Organic Carbon Content of Soil

The organic carbon content of soil was significantly influenced by seed invigouration treatments (Table 23). The highest organic carbon content of soil (1.018 percent) was observed in the treatment, treatment T₄ (seeds primed in ZnSO₄ 0.05 percent for 4 h) which was statistically comparable with T₁ (seeds pelleted with borax 50 mg kg⁻¹ seed), T₃ (seeds primed in ZnSO₄ 0.025 percent for 4 h), T₅ (T₁+ *Trichoderma viride* seed treatment 10 g kg⁻¹ seed), T₇ (seeds primed in ZnSO₄ 0.025 percent for 4 h + *Trichoderma viride* seed treatment 10 g kg⁻¹ seed) and T₈ (T₄+*Trichoderma viride* seed treatment 10 g kg⁻¹ seed). The control (T₉) recorded the lowest soil organic carbon content.

4.2.11.2 Available N Status

Seed invigouration treatments had profound influence on available N status of the soil (Table 23). Seeds primed in $ZnSO_4 0.05$ percent for 4 h (T₄) recorded higher soil available N (376.31 kg ha⁻¹) which was statistically comparable with all seed invigouration treatments except T₂ (seeds pelleted with borax 100 mg kg⁻¹ soil) and control (T₁₃).

4.2.11.3 Available P Status of Soil

The results depicted in Table 23 indicated that seed invigouration treatments significantly influenced the available P status of the soil. Seeds pelleted with borax 100 mg kg⁻¹ soil (T₂) recorded the highest available soil P (48.63 kg ha⁻¹), which was on par with T₁ (seeds pelleted with borax 100 mg kg⁻¹ soil). The lowest available P was recorded in the control (22.78 kg ha⁻¹).

Treatments	Organic	Available N	Available P	Available K
	carbon (%)	(kg ha ⁻¹)	(kg ha ⁻¹)	(kg ha ⁻¹)
T ₁	0.920	363.78	41.89	117.39
T ₂	0.976	338.69	48.63	125.77
T'3	0.977	363.78	37.95	135.41
T4	1.018	376.31	35.70	131.60
T5	0.883	319.27	38.37	128.50
T ₆	0.864	329.59	38.51	127.23
T7	0.852	329.78	29.09	149.14
T ₈	0.896	338.69	27.64	146.37
Τ9	0.663	313.59	22.78	98.73
SEm (±)	0.044	16.43	2.82	6.62
CD (0.05)	0.1317	49.679	8.515	20.006

Table 23. Effect of seed invigouration treatments on organic carbon and available

4.2.9.4 Available K Status of Soil

The result furnished in Table 23 revealed that seed invigouration treatments favourably influenced the available K status of the soil. Among the treatments, higher soil available K (149.14 kg ha⁻¹) was registered in the treatment T₇ (seeds primed in ZnSO₄ 0.025 percent for 4 h + *Trichoderma viride* seed treatment10 g kg⁻¹ seed) and it was comparable with T₈ (seeds primed in ZnSO₄ 0.05 percent for 4 h+ *Trichoderma viride* seed treatment 10 g kg⁻¹ seed), T₃ (seeds primed in ZnSO₄ 0.05 percent for 4 h+ *Trichoderma viride* seed treatment 10 g kg⁻¹ seed), T₃ (seeds primed in ZnSO₄ 0.05 percent for 4 h), T₄ (seeds primed in ZnSO₄ 0.05 percent for 4 h), T₅ (seeds pelleted with borax 50 mg kg⁻¹ soil + *Trichoderma viride* seed treatment10 g kg⁻¹ seed). The lowest soil available K status (98.73 kg ha⁻¹) was observed in control.

4.2.9.5 Available Zn Status

The available Zn status in the soil was significantly influenced by seed invigouration treatments (Table 24). The treatment T₈ (seeds primed in ZnSO₄ 0.025 percent for 4 h + *Trichoderma viride* seed treatment 10 g kg⁻¹ seed) registered the highest available Zn status (2.223 mg kg⁻¹ soil) which was significantly different from other treatments. The treatment T₈ was followed by T₇ (seeds primed in ZnSO₄ 0.025 percent for 4 h + *Trichoderma viride* seed treatment 10 g kg⁻¹ seed) and T₄; T₄ was statistically comparable with T₁ (seeds pelleted with borax 50 mg kg⁻¹ seed). The lowest available Zn status (0.403 mg kg⁻¹ soil) was registered in control (T₉) and was significantly inferior to other treatments.

4.2.8.6 Available B Status of Soil

Seed invigouration treatments significantly influenced the available B status of soil (Table 24). The treatment T_2 (seeds pelleted with borax 100 mg kg⁻¹ seed) registered the highest available B status which was significantly different from other treatments and it was followed by T_1 (seeds pelleted with borax 50 mg kg⁻¹ seed). The control treatment (T₉) registered the lowest available B status.

Treatments	Available Zn content	Available B content
T ₁	0.861	0.115
T ₂	0.577	0.140
T3	1.237	0.057
T4	1.484	0.073
T5	1.1996	0.088
T ₆	0.808	0.088
T ₇	1.912	0.051
Τ ₈	2.223	0.080
T9	0.403	0.021
SEm (±)	0.034	0.004
CD (0.05)	0.1033	0.012

Table 24. Effect of seed invigouration treatments on Zn and B content of soil after the experiment, mg kg⁻¹ soil

Discussion

5. DISCUSSION

The results of the investigation entitled "Seed invigouration for yield enhancement in grain cowpea (*Vigna unguiculata* L. Walp)" conducted at Coconut Research Station, Balaramapuram, Thiruvananthapuram district, Kerala, are discussed in this chapter.

5.1 EXPERIMENT NO. I - POT CULTURE EXPERIMENT TO STUDY THE INFLUENCE OF SEED INVIGOURATION METHODS ON GERMINATION AND SEEDLING VIGOUR OF GRAIN COWPEA

5.1.1 Effect of Seed Invigouration Treatments on Germination Parameters

Seed invigouration treatments significantly influenced the seed germination parameters viz, GP, SG, GI, GRI, MGT and MDG. However, CRG and T₅₀ were not significantly influenced by seed invigouration. Mean germination time was calculated to find out the mean time a seed took to initiate and end germination process. Germination index gave a measure of both the percentage and speed of germination while, GRI gave an indication of percentage seeds germinated per day of test period. Coefficient of rate of germination indicated the rapidity of germination. Among the treatments T₃ (seed pelleting with borax 50 mg kg⁻¹ seed), T_4 (seed pelleting with borax 100 mg kg⁻¹ seed), T_5 (seed pelleting with ZnSO₄ 100 mg + borax 50 mg kg⁻¹seed), T_7 (seed priming with ZnSO₄ 0.025 percent for 4 h) and T₈ (seed priming with ZnSO₄ 0.05 percent for 4 h) recorded higher SG, MDG, GI and GRI and less MGT. The enhancement in germination observed in T₃, T₄, T₅, T₇ and T₈ were in the order of 22.22, 20.38, 20.28, 20.38 and 18.51 percent, respectively over control. These treatments also recorded less MGT, higher values for MDG, GI and GRI compared to other treatments. Though it was not significant, the treatments T₃, T₄, T₅, T₇ and T₈ also recorded higher CRG and lesser T₅₀. Hussain et al. (2006) reported that seed invigouration treatments activate the metabolic process taking place during the phase I and II of germination process before the radicle emergence. This may lead to the acceleration of germination and

 0^{2}

resulting in high SG, MDG, GI, GRI and less MGT. Aboutalebian *et al.* (2012) observed that ZnSO₄ priming enhanced the speed of germination in wheat. Similarly, Chomontowski *et al.* (2019) re that seed priming resulted in higher speed of germination. Nutripriming with KCl reduced the mean germination time in cabbage (Batool *et al.*, 2015). Prakash *et al.* (2018) pointed out that seed pelleting may resulted in increased hydration of colloids and greater viscosity of plasma membrane and cell membrane which allows rapid entry of moisture into the seed. Rapid entry of moisture into the seed triggers the hydrolysis of reserved food material in the seed resulting in the growth of embryo which facilitates fast emergence compared to untreated seeds (Andoh and Kobata, 2002).

5.1.2 Effect of Seed Invigouration Treatments on Vigour Index and Seedling Growth

Seed invigouration treatments favourably influenced the growth parameters of seedlings viz., shoot and root length, fresh and dry shoot weight, fresh and dry root weight, seedling vigour index I and II. Among the twelve seed invigouration treatments, treatments T₃ (seed pelleting with borax 50 mg kg⁻¹ seed), T₄ (seed pelleting with borax 100 mg kg⁻¹ seed), T_5 (seed pelleting with ZnSO₄ 100 mg + borax 50 mg kg⁻¹seed), T₇ (seed priming with ZnSO₄ 0.025 percent for 4 h) and T₈ (seed priming with ZnSO₄ 0.05 percent for 4 h) recorded higher root and shoot length, higher dry matter production and higher vigour index. Improvement in seedling growth observed in T₃, T₄, T₅, T₇ and T₈ might be due to the fact that pregermination process viz., membrane repair, DNA and RNA synthesis and repair, embryo development, modifications of endosperm tissue surrounding the embryo, reserve mobilization etc. has been favourably initiated in these treatments prior to sowing. Heydeckar and Cool bear (1977) reported that in primed seeds, radicle protrusion occurs in a very fast manner, since the pre-germinative process have already been completed. Rowse (1995) also opined that primed seeds rapidly imbibe water and revive seed metabolism resulting in a fast and uniform emergence of seedling with good vigour. Compared to control, the treatments T₃, T₄, T₅, T₇ and T₈ produced seedlings with 41.69 to 48.87 percent more seedling vigour index I and

89




Plate 3. Performance of best pelleting treatments (T_3 and T_4)

10)




Plate 4. Performance of best priming treatments (T7 and T8)

63.84 to 81.75 percent more vigour index II. Higher seedling vigour index I and II observed in these treatments might be due to the better seedling length and biomass recorded in these treatments (Table 3). Improved seedling growth and biomass production observed in these treatments might be due to increased metabolic activity, earliness in germination and seedling growth as observed from the data on SG, MGT, T₅₀, GI, GRI and seedling growth. The improvement in seedling growth due to ZnSO₄ and borax pelleting was also observed by Masuthi *et al.* (2009). Carrot seeds primed in one percent ZnSO₄ solution recorded higher germination percentage, mean root and shoot length and vigour index (Munawar *et al.*, 2013). Similarly, Ajouri *et al.* (2004) reported that seed priming with Zn improved the germination and seedling development in barley. The beneficial effect of seed pretreatment in germination and dry weight of seedling was also reported by Abdulrahmani *et al.* (2007) and Ghassemi-Golezai *et al.* (2008).

5.2. EXPERIMENT NO. II -FIELD EXPERIMENT TO STUDY THE EFFECT OF SEED INVIGOURATION TECHNIQUES ON YIELD ENHANCEMENT IN GRAIN COWPEA

5.2.1 Seed Invigouration Treatments on Field Emergence

Seed invigouration significantly influenced the final germination percentage of grain cowpea compared to control. Due to seed invigouration, an enhancement in the final emergence of 20.54 to 27.79 percentage was observed. Though, the treatment T_4 (seeds primed in ZnSO₄ 0.05 percent for 4 h) recorded the highest germination percentage (97.86 percent), it was statistically comparable with all the seed invigouration treatments. Osmotic adjustment, metabolic process repair and build-up of metabolites occurred during seed invigouration may be the plausible reason for higher germination in seed invigouration treatments (Chen and Arora, 2013; Jisha *et al.*, 2013). Seed invigouration shortened or reduced the lag or metabolic phase in the germination process. In normal course, metabolic or lag phase in the germination process occurs when the seeds are fully imbibed or just before the radicle emergence. During seed invigouration, the seeds have already completed the lag phase or metabolic phase and hence germination time in the field

has been reduced resulting in the fast and uniform emergence of seedlings with better establishment and higher germination percentage. The result is in consonance with the observations made by Basra *et al.* (2005) and Ghiyasi *et al.* (2008) who observed that seed invigouration improved the germination and establishment. Thomson and El-Kassaby (1993) viewed that faster the seed germination, better the chance of survival in the field. The lesser percentage of emergence observed in the control might be due to seed damage by soil borne pathogens or pests or due to low vigour of seeds.

5.2.2 Seed Invigouration Treatments on Growth Parameters

Seed invigouration treatments significantly influenced the growth parameters *viz.*, number of green leaves per plant (30 DAS and 60 DAS), number of branches per plant and dry matter production (30 DAS, 60 DAS and harvest stage). Results revealed that plant height increased with the progress of crop growth, though it was not significantly influenced by seed invigouration treatments.

In general, seed invigouration treatments recorded higher number of branches per plant than control. Chaubey *et al.* (1999) and Vaiyapuri *et al.* (2010) also made similar observations that seeds pelleted with Zn and B enhanced the primary branches in lentil and soybean. At 60 DAS and harvest stage, seeds primed in ZnSO₄ recorded higher number of branches than borax pelleted seeds. This might be due to the fact that Zn plays a major role in the biosynthesis of tryptophan which is the precursor of plant hormone IAA and IAA helps to trigger the growth of the plant tissues (Naruka *et al.*, 2000). Usman *et al.* (2014) reported that seed treatment with ZnSO₄ significantly increased the pod bearing branches in green gram. The highest number of branches were recorded in T₇ (seeds primed in ZnSO₄ 0.025 percent for 4 h + *Trichoderma viride* seed treatment 10 g kg⁻¹ seed) at 30 DAS, 60 DAS and at harvest, this might be due to production of plant growth hormones especially IAA by *Trichoderma viride* (Chagas *et al.*, 2016).

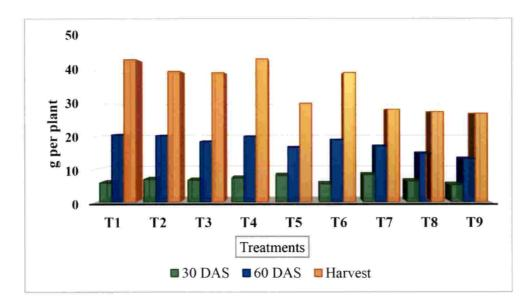


Fig. 3 Effect of seed invigouration treatments on DMP at 30 DAS, 60 DAS and harvest, g per plant

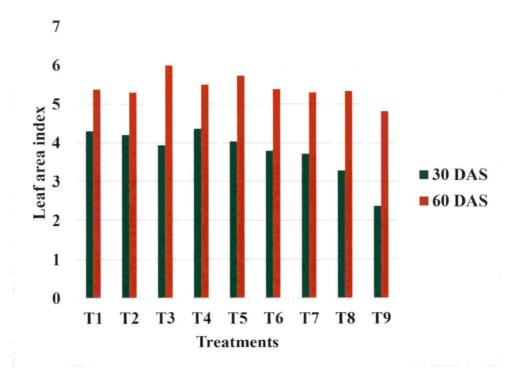


Fig. 4 Effect of seed invigouration treatments on leaf area index at 30 DAS and 60 DAS

Seed invigouration treatments had significant effect on green leaves per plant at 30 DAS and 60 DAS. Compared to control, seeds pelleted with borax and primed in ZnSO₄ recorded higher number of green leaves per plant at both stages of observation. Seed invigouration resulted in fast and uniform emergence of vigourous seedlings, which paved the way for increased crop growth. At 30 DAS and 60 DAS, the highest number of green leaves were observed in the treatment T₅ (seeds pelleted with borax 50 mg kg⁻¹ seed + *Trichoderma viride* seed treatment 10 g kg⁻¹ seed). However, at 60 DAS, though the treatment T₅ recorded the highest number of leaves it was statistically on par with T₃ (seeds primed in ZnSO₄ 0.05 percent for 4 h), T₇ and T₈ (seeds primed in ZnSO₄ 0.025 and 0.05 percent for 4 h followed by *Trichoderma viride* seed treatment 10 g kg⁻¹ seed). Masuthi (2005) revealed that cowpea seeds pelleted with ZnSO₄ increased the number of leaves compared to control. Rehman *et al.* (2012) observed that in rice, the number and rate of leaf and tiller production were considerably increased by seed priming with lower concentration of B solution.

Seed invigouration treatments significantly influenced the dry matter production. As the crop advances its age the DMP was found to increase. The maximum DMP of grain cowpea was observed at harvest stage. Higher DMP per unit area is necessary for higher production, which in turn depends on assimilating leaf area and environmental conditions (Reshma, 2014). Compared to control, seed invigoration treatments recorded higher DMP at all the stages of observation. Better DMP recorded in these treatments was due to the production of more branches and leaves (Table 7) which will enhance the assimilatory area and photosynthesis. The treatment T_4 (seeds primed in ZnSO₄ percent for 4 h) recorded the highest DMP among the treatments at 30 DAS and at harvest. Hansen (1972) observed that net photosynthesis in crop plants is primarily influenced by leaf area index. Higher LAI observed in T_4 at 30 DAS and 60 DAS facilitated more light interception which enhanced the photosynthesis and assimilate translocation to different plant parts. The result is in conformity with the observation made by Amanullah *et al.* (2008) reported that light interception increases with increase in leaf area, which ultimately increases the dry matter production. Increased availability and uptake of nutrients led to better expression of growth and yield attributes which also contributed to higher DMP in T₄ at harvest. The finding is in accordance with the observations of Trehan and Sharma (2000) who reported that in maize, DMP increased with the application of zinc. Total DMP significantly increased by priming with one percent Zn (Harris *et al.*, 2007). Favourable influence of Zn on dry matter accumulation in pulses were also reported by several workers (Khorgamy and Farina, 2009; Valenciano *et al.*, 2010; Usman *et al.*, 2014).

5.2.3 Effect of Seed Invgouration Treatments on Physiological Parameters

Leaf area index, an important indicator of plant growth was significantly influenced by seed invigouration treatments. Seed invigouration treatments registered significantly higher LAI at 30 DAS and 60 DAS. The reason might be due to the fact that seed invigouration enhanced the vigour of seedlings which accelerates the leaf development resulting in higher number of leaves with larger leaf area. Chomontoswki et al. (2019) reported that seed priming accelerates the leaf development and significantly enhanced the LAI in sugar beet. These treatments also recorded higher number of effective nodules and nodule mass compared to control (Fig. 6 and Fig.7), which will increase the N fixation and N supply to the plants. Shanti et al. (1997) observed that increased N supply enhanced the vegetative growth with more photosynthetic surface and higher LAI. At 30 DAS, the treatment T₄ registered higher LAI and it was statistically on par with T₁ (seeds pelleted with borax 50 mg kg⁻¹ seed), T_2 (seeds pelleted with borax 100 mg kg⁻¹ seed), T₃ (seeds primed in ZnSO₄ 0.025 percent for 4 h) and T₅ (T₁ + Trichoderma viride seed treatment 10 g kg⁻ⁱ seed). However, at 60 DAS, T₃ registered the highest LAI and it was statistically comparable with T₄ and T₅. Higher LAI recorded in these treatments might be due to the better development of roots and increased availability of nutrients, which might have enable the crop to absorb and translocate sufficient quantity of nutrients to establish good canopy with higher number of leaves and branches (Table 7).

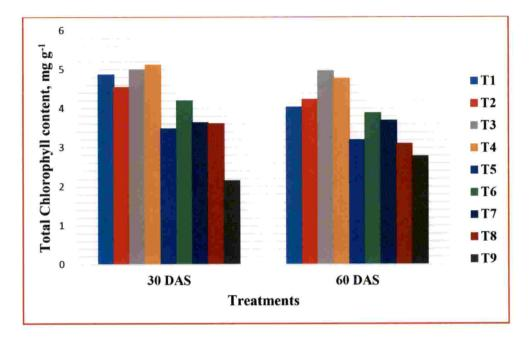


Fig. 5 Effect of seed invigouration treatments on total chlorophyll content of leaves at 30 DAS and 60 DAS, mg g⁻¹

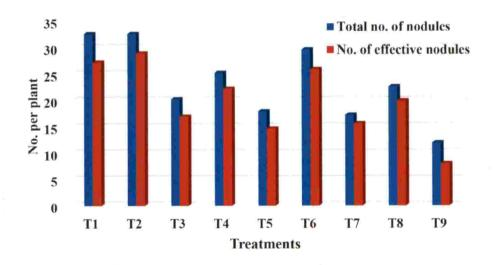


Fig. 6 Effect of seed invigouration treatments on total number of nodules and effective nodules per plant

Moreover, presence of effective nodules with higher nodule mass might have enhanced the N fixation and N assimilation which will also favours vegetative growth. Grindlay (1997) reported that N availability is essential to enhance the leaf area and to maintain the leaf longevity. The present result is in agreement with the findings of Shinde *et al.* (2017) who observed that seed polymer coating with micronutrients enhanced the seedling vigour resulting in good crop establishment leading to better crop growth with large leaf area index.

Seed invigouration treatments significantly influenced the chlorophyll content of leaf. Similar to that of LAI, total chlorophyll content, chlorophyll a and b were higher in seed invigouration treatments. This was owing to the fact that fast and uniform germination and vigorous crop growth achieved due to seed invigouraion might have helped the plant to absorb required quantity of available plant nutrients from the soil which will favour the plant metabolism and chlorophyll synthesis and enhanced the photosynthetic activity. Sathiyanarayanan et al. (2015) opined that seed hardening enhanced the absorption of nutrients from the soil. The increased absorption and translocation of nutrients enhanced the chlorophyll synthesis and photosynthetic activity. Among the seed invigouration treatments, seed priming with ZnSO₄ 0.025 and 0.05 percent for 4 h recorded higher total chlorophyll, chlorophyll a and chlorophyll b content. The result is in accordance with the findings of Afzal et al. (2015) who pointed out that seed priming with Zn increased the chlorophyll content in spring maize. Seeds primed in 0.5 percent ZnSO₄ recorded higher chlorophyll a (2.64 mg g^{-1}) and b (1.23 mg g^{-1}) content compared to control (1.57 mg g⁻¹ and 0.39 mg g⁻¹, respectively). Seed priming with ZnSO₄ might have enhanced the availability of Zn right from seedling to subsequent growth stages of crop growth and increased the nodulation, N fixation, N availability and chlorophyll formation. Sharma et al. (2010) reported that Zn plays a major role in chlorophyll formation and enhanced the chlorophyll content of leaf. Enhancement in chlorophyll content due to the application of Zn was that, Zn acts as the structural and catalytic component of proteins, enzymes and a co-factor for the production of chlorophyll biosynthesis (Balashouri, 1995). Hisamitsu et al.

(2001) and Kryvoruchko (2017) reported that deficiency of Zn interrupts chloroplast structure and chlorophyll formation.

Crop growth rate and RGR were also significantly influenced by seed invigouration treatments. In general, higher CGR was observed in all the seed invigouration treatments at both the stages of observation. The increase in CGR and RGR values observed in seed invigouration treatments might be due to higher biomass production resulting from higher LAI and total chlorophyll content. At 30 DAS, the treatment T_1 (seeds pelleted with borax 50 mg kg⁻¹ seed) recorded higher CGR which was statistically on par with T₂ (seeds pelleted with borax 100 mg kg⁻¹ seed) and T₆ (T₂ + *Trichoderma viride* seed treatment 10 g kg⁻¹ seed). However, at 60 DAS, T₄ (seeds primed in ZnSO₄ 0.05 percent for 4 h) registered higher CGR which was statistically comparable with T₃ (seeds primed in ZnSO₄ 0.025 percent for 4 h) and T₁. This might be due to increased DMP (Fig. 3) and dry matter partitioning observed in these treatments. Higher LAI (Fig. 4) and chlorophyll content (Fig. 5) observed in these treatments enhanced the photosynthesis which ultimately increased the dry matter production. The result is in line with the observation made by Amanullah et al. (2008) who reported that increase in LAI increases the light interception and total DMP at various growth stages. Afzal et al. (2013) reported that seed priming with ZnSO₄ 0.5 percent significantly enhanced the CGR in maize. Seed priming significantly improved the CGR and NAR in wheat under moisture stress conditions (Hussain et al., 2013). Higher CGR due to the application of Zn and B was also reported by Wasaya et al. (2017) in maize. Relative growth rate was found to decrease from 60 DAS to harvest stage in all treatments compared to 30 DAS to 60 DAS stage. Similar observation was also made by Arun et al. (2017) in cowpea. Similar to that of CGR, significantly higher RGR was observed in T_1 (seeds pelleted with borax 50 mg kg⁻¹ seed) from 30 DAS to 60 DAS and T_4 (seeds primed in ZnSO₄ 0.05 percent) at 60 DAS to harvest stage. This might be due to increased DMP resulting from the enhanced photosynthesis as evident from the data on LAI (Fig. 4) and total chlorophyll content (Fig. 5). Several workers (Cakmak, 2008; Khan et al., 2010; Marschner, 2012) reported that Zn and B activated the physiological process viz., chlorophyll formation, enzyme activation and biochemical process which resulted in increased dry matter production.

5.2.4 Effect of Seed Invigouration Treatments on Nodule Number, Nodule Fresh and Dry Weight

Total number of nodules, effective nodules and nodule fresh and dry weight per plant were significantly influenced by seed invigouration treatments. Compared to control, seed invigouration treatments recorded higher number of nodules per plant, effective nodules per plant and nodule fresh and dry weight per plant. Early seedling emergence, better seedling establishment, better root development and root biomass production might have helped in the formation of more nodules in seed invigouration treatments. The present finding is in accordance with the observations of Lhungdim et al. (2014) who observed that seed invigouration enhanced the rhizobial population in lentil. Among the treatments, seeds pelleted with borax registered a greater number of total nodules and effective nodules per plant compared to seeds primed in ZnSO4. This was due to the role of B in cell division in the formation of nodule (Brady and Weil, 2002). Zehirov and Georgiev (2003) also observed that B deficiency will inhibit the cell wall development and cell wall permeability which cause reduction in nodule number. Positive effect of nodulation and dry matter content up to four ppm boron solution was also reported by Subasinghe et al. (2003). Though the seeds primed in ZnSO4 recorded lesser nodule number compared to seeds pelleted with borax, nodules were bigger in size and hence the fresh weight as well as dry weight of nodules were found to be more. This was mainly because of high Zn availability (Fig. 13) in these treatments. Upadhyay and Singh (2016) reported that Zn has a significant role in N fixation through nodule formation. The growth of symbiotic bacteria inside the nodule depend on the sucrose transport from leaves to root nodule. The transport of sucrose from leaves to root nodule is mediated by Zn (Udvardi and Poole, 2013), also Zn plays a key role in the biosynthesis of leghaemoglobin (Misra et al., 2002; Das et al., 2012). Marsh and Waters (1985) reported that Zn deficiency in legumes reduces the size of nodules. Compared to nodule number, nodule mass was the more reliable








Plate 5. Nodulation in T_4 (seed priming with $ZnSO_4 0.05$ per cent for 4 h) at 50 per cent flowering compared to control

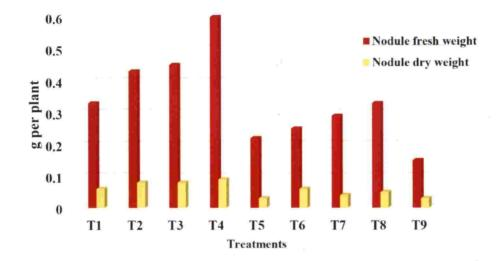


Fig. 7 Effect of seed invigouration treatments on nodule fresh and dry weight of grain cowpea

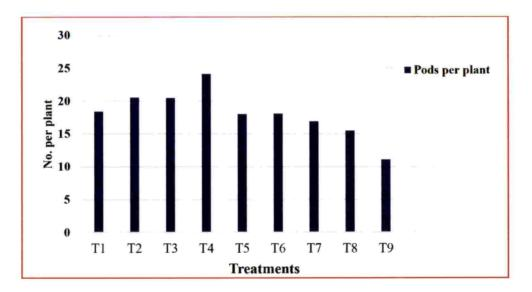


Fig. 8 Effect of seed invigouration treatments on number of pods per plant

measure of nodulation (Kurdali, 2002). Increase in nodule weight due to Zn fertilization was also reported by Desta *et al.* (2015) and Debnath *et al.* (2018).

5.2.5 Effect of Seed Invigouration on Yield Attributes of Grain Cowpea

et al.

Seed invigouration significantly influenced the yield attributes of grain cowpea. Control treatment registered lesser values for the yield attributes. This might be due to low DMP observed in the treatment (control). Dry matter production is an important growth factor which determines the yield of any crop. Lower DMP observed in control was due to the production of lesser number of green leaves and branches per plant (Table 7) and also due to reduced photosynthesis as manifest from the data on LAI (Fig. 4) and chlorophyll content (Fig. 5). Among the seed invigouration treatments, T₄ (seeds primed in ZnSO₄0.05 percent for 4h) registered higher number of pods per plant, seeds per pod, pod length and pod girth and have taken lesser number of days to attain 50 percent flowering. This might be due to better crop growth and higher DMP achieved through the adequate supply and uptake of nutrients and also due to the increased photosynthesis and efficient translocation of photosynthates from source to sink. Siddiqui et al. (2009) opined that during grain formation, with the sufficient supply of Zn, the uptake of N might have increased, which might have improved the yield attributes and yield. Grzebisz et al. (2008) also revealed that the uptake of N during the grain formation stage was enhanced due to early stage Zn application. The result is in conformity with the findings of Mohsin et al. (2014) who revealed that seed priming with two percent Zn followed by foliar application of Zn (two percent) increased the cob length, cob diameter and 1000 grain weight. Deshpande et al. (2009) pointed out that, paprika chilli seeds treated with ZnSO₄ + captan + imidacloprid took lesser number of days to flower initiation (37 days) and 50 percent flowering (40.34 days). Shashibhaskar et al. (2009) also observed that tomato seeds treated with ZnSO₄ 300 mg kg⁻¹ seed have taken lesser days for flower initiation and 50 percent flowering (58 and 64, respectively) compared to control (66 and 74 days, respectively). The treatment T₄ (seeds primed in ZnSO₄ 0.05

NU

percent for 4 h) recorded higher number of pods per plant and pod weight per plant, pod length and girth. This might be due to the beneficial effect of Zn nutrition. Usman *et al.* (2014) revealed that in green gram Zn nutrition had favourable effect on pod bearing branches per plant, pods per plant and 1000 seed weight. Similar observations were also made by Srimathi *et al.* (2001) in soybean and Masuthi *et al.* (2011) in cowpea. Gacche (2013) who reported that seed pelleting with ZnSO4 300 mg kg⁻¹ seeds recorded significantly higher number of capsules (98.11) and seeds per capsule (49.33) compared to control in sesamum.

5.2.6 Effect of Seed Invigouration Treatments on Yield and Harvest Index

Seed yield per plant was significantly influenced by seed invigouration treatments. Compared to control, all seed invigouration treatments registered higher seed yield. Seed invigouration with Zn and B along with recommended dose of manures and nutrients increased the seed yield from 842 to 1446 kg ha⁻¹ in grain cowpea. Fast and uniform germination, high germination percentage (Table 5) and seedling vigour resulting from seed invigouration gave a vigorous start for the crop to continue its growth. This would be resulted in the production of higher number of branches per plant, pods per plant, pods with more length and girth and seeds per pod. Varier et al. (2010) revealed that seed invigouration advanced the seed metabolism which has a positive effect in improving the seed performance, earliness in flowering and finally resulted in higher grain yield. Among the treatments, T₄ (seeds primed in ZnSO₄ 0.05 percent for 4 h) registered the highest seed yield per plant, which was statistically on par with T_3 (seeds primed in ZnSO₄ 0.025 percent for 4 h), T_1 and T_2 (seeds pelleted with borax 50 and 100 mg kg⁻¹ seed) and $T_6(T_2 + Trichoderma viride seed treatment 10 g kg⁻¹ seed)$. Higher seed yield observed in these treatments might be due to the better expression of yield attributes especially pods per plant resulting from better uptake of nutrients (Fig. 10 and 11). Higher LAI (Fig. 4) and chlorophyll content (Fig. 5) observed in these treatments significantly improved the photosynthetic activity leading to the production of more amount of carbohydrates and translocation of assimilates from

source to sink which finally contribute to higher seed yield. Also, higher number of nodules and nodule mass observed in these treatments enhanced the N assimilation, production of proteins and translocation of carbohydrate from source to sink which might have led to the production of higher number of pods per plant which in turn enhanced the seed yield per plant and seed yield ha⁻¹. Masuthi *et al.* (2009) observed that Zn and B plays a major role in pollen germination, fruit setting, seed development and translocation of starch from source to sink. Similar observation

was also made by Peda-Babu *et al.* (2007) who observed that Zn fertilization enhanced the carbohydrate synthesis and their transport from source to sink. Role of B in N utilization, protein synthesis and carbohydrate translocation were also reported by Johnson and Albert (1967) and Masuthi *et al.* (2009). Significant increase in the seed yield of green gram due to seed treatment with ZnSO₄ 4 g kg⁻¹ seed was reported by Usman *et al.* (2014). Higher seed yield due to seed pelleting with B in minor millets was reported by Angamuthu (1991) and by Srimathi *et al.* (2001) in soybean.

From the results it has been observed that, seed invigouration with Zn or B followed by *Trichoderma viride* seed treatment 10 g kg⁻¹ registered lesser seed yield than the treatments without *Trichoderma viride* seed treatment. This might due to the lesser uptake of Zn and B (Fig. 11) and production of lesser number of pods per plant. Several researchers (Howell, 2003; Verma *et al.*, 2007; Segarra *et al.*, 2010) revealed that *Trichoderma* have the ability to release fungal siderophores and the fungal siderophores increase the Fe availability and uptake by crop plants. Dimpka *et al.*, (2009) and Santiago *et al.*, (2011) pointed out that the increased availability of Fe decreased the availability of other micronutrients due to antagonistic effect. The lowest seed yield recorded in control was due to lower dry matter production (Fig. 3), lesser nodulation (Fig. 6 and 7), lesser uptake (Fig. 10 and 11)) and also due to the production of lesser number of pods per plant (Fig. 8). Fageria (1992) reported that in legumes, the number of pods per unit area determined the yield.

Haulm yield was also significantly influenced by seed invigouration treatments. Compared to control, all seed invigouration treatments recorded higher

haulm yield. This might be due to better seedling establishment, seedling vigour, better uptake of nutrients and production of higher number of branches per plant and green leaves per plant (Table 7). Haulm yield also followed the same trend as that of dry matter production. Fageria *et al.* (2006) revealed that an increase in the number of leaves and plant height increased the biological yield. Among the treatments, the highest haulm yield per plant and haulm yield ha⁻¹ was registered in T₄ (seeds primed in ZnSO₄ 0.05 percent for 4 h). This might be due to the better uptake of nutrients which improved the growth attributes, leaf area index, chlorophyll content and CGR. The increase in haulm yield due to Zn fertilization in pulses was also revealed by Shanti *et al.* (2008) and Mahilane and Singh (2018).

Harvest index gave an indication of amount of photosynthates translocated to the economic part of the plant. Seed invigouration treatments significantly influenced the harvest index. Among the treatments, the lowest HI was observed in control. This was due to the lowest grain yield recorded in the treatment. Among the seed invigouration treatments, the treatment T₄ (seeds primed in ZnSO₄ 0.05 percent for 4h) registered the highest harvest index. This was due to higher seed yield recorded in the treatment. Increased photosynthesis, as evident from data on LAI (Fig. 4) and total chlorophyll content (Fig. 5) at 60 DAS and efficient translocation of photosynthates from source to sink might have contributed to higher seed yield in T₄. Seed priming with ZnSO₄ enhances the viability of seeds resulting in fast and uniform germination and seedling vigour. Better crop growth enhanced the absorption of nutrients through root and enhanced the synthesis of IAA, carbohydrate and N metabolism which ultimately led to higher economic yield with higher harvest index. Increased photosynthetic efficiency, assimilation and dry matter production resulting from the better availability and uptake of nutrients was reported by Amjad et al. (2004) and Calhor (2006). Usman et al., (2014) observed that HI was significantly improved with the application of 20 kg ZnSO₄ ha⁻¹. Similarly, Mohsin et al. (2014) who reported that seed priming with two percent Zn followed by foliar application of Zn (two percent) recorded the highest harvest index in maize. Afzal et al. (2013) reported that maize seeds primed









Flowering stage

Harvest stage

Plate 6. Performance of best treatment T₄ (seed priming with ZnSO₄ 0.05 per cent for 4h) at different growth stages

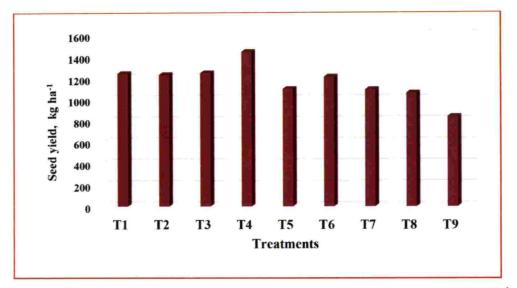


Fig. 9 Effect of seed invigouration treatments on seed yield of grain cowpea, kg ha-1

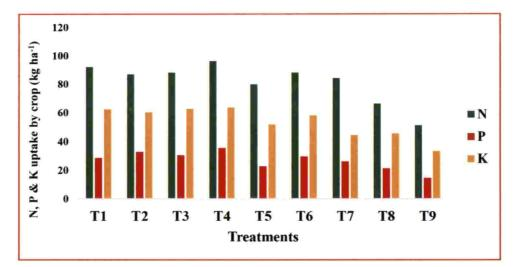


Fig.10 Effect of seed invigouration treatments on total N, P and K uptake by grain cowpea, kg ha⁻¹

in ZnSO₄ 1.5 percent increased the harvest index. Khorgamy and Farina (2009) stated that in chick pea, Zn fertilization had significant effect on harvest index.

5.2.7 Effect of Seed Invigouration Treatments on Crude Protein Content of Seed

Crude protein content of grain was significantly influenced by seed invigouration treatments. Compared to control, seed invigouration treatments registered higher seed crude protein content. This might be due to increased N uptake observed in these treatments. Cai et al. (2008) revealed that nitrate reductase and glutamine synthase enzymes which play a key role in the integration of N into amino acid during protein synthesis was stimulated under increased N supply which might have enhanced the crude protein content in seed. Adequate Zn and B availability enhanced the N metabolism which might have increased the synthesis of amino acids (Suman, 2018). Sudha and Stalin (2015) reported that increased build-up of amino acids enhanced the protein synthesis and protein content in rice grain. Among the treatments, the highest crude protein content observed in T₄ (seeds primed in ZnSO₄ 0.05 percent for 4 h) was due to higher N and Zn uptake by seed (Fig.10 and 11). Since, Zn plays a key role in the translocation of starch from source to sink, carbohydrate and N metabolism, adequate Zn availability improved the seed quality (Taliee and Sayadian, 2000). Improvement in protein content of grain legumes due to Zn fertilization was reported by several workers (Singh and Singh, 2012; Ram and Katiyar, 2013; Samreen et al., 2017 and Kuniya et al., 2018).

5.2.8 Effect of Seed Invigouration Treatments on Anthracnose Incidence in Grain Cowpea

Seed invigouration had significant effect on anthracnose disease incidence in grain cowpea. Compared to control, seed invigouration treatments recorded lesser percentage incidence of anthracnose and the lowest incidence was recorded in T_4 (seed priming with ZnSO₄ 0.05 percent for 4 h). Lower incidence of

anthracnose observed in seed priming and pelleting with borax and ZnSO4 might be due to the increased seedling vigour observed in these treatments and also due to the role of zinc and boron in pest and disease suppression. Zn plays a major role in disease tolerance. Since zinc act as a cofactor of many enzymes, it plays a major role in crop physiology (Brown et al., 2002). Pandey et al. (2002) revealed that, as an activator of Cu/Zn superoxide dismutase, Zn is involved in membrane protection against oxidative damage through the detoxification of superoxide radicals (Cakmak, 2000). Wadhwa et al. (2014) opined that Zn nutrition increased the antioxidant enzyme activity in plants which provides resistance against fungal diseases. Boron promotes the stability and rigidity of cell wall structure and therefore supports the shape and strength of the plant cell (Brown et al., 2002). Since, B is possibly involved in the structural integrity of plasma membrane (Dordas and Brown, 2005), B nutrition reduces disease incidence in crop plants. Graham and Webb (1991) reported that B reduces the diseases caused by Plasmodiophora brassicae in crucifers, Fusarium solani in bean, Verticillium alboatrum in tomato and cotton, tobacco mosaic virus in bean, tomato yellow leaf curl virus in tomato and Blumeria graminis in wheat (Marshner, 1995). The lesser incidence of anthracnose in T₅ and T₆ (seeds pelleted with borax 50 and 100 mg kg⁻¹ seed + *Trichoderma viride* seed treatment 10 g kg⁻¹ seed) and T₇ and T₈ (seed priming with ZnSO₄ 0.025 and 0.05 percent for 4 h + Trichoderma viride seed treatment 10 g kg⁻¹ seed) might also be due to the antagonistic effect of Trichoderma viride on the growth of Colletotrichum. Amin et al. (2014) reported that seed treatment with Trichoderma viride reduced the anthracnose disease incidence in Haricot bean compared to control.

5.2.9 Effect of Seed Invigouration Treatments on Nutrient Uptake by Crop

Uptake of N, P, K, Zn and B uptake by the crop at harvest was markedly influenced by seed invigouration treatments. Compared to control, seed invigouration treatments registered higher uptake, due to higher dry matter production recorded in these treatments. Nutrient uptake by crop is related to nutrient content in the plant and dry matter production; dry matter production in turn depends on the photosynthetic ability of the plant. Enhanced seedling vigour resulting from the fast and uniform crop establishment might have led to the development of higher number of branches with more leaves with higher leaf area and chlorophyll content. This might have increased the photosynthetic rate and uptake of nutrients in seed invigouration treatments. Tabassum *et al.* (2013) observed that increased availability of nutrients also accelerated the physiological processes which in turn influenced the DMP and nutrient uptake.

Among the seed invigouration treatments, total uptake as well as grain uptake of N, P and K was the highest in T₄ (seed priming with ZnSO₄ 0.05 percent for 4 h). This might be due to higher dry matter accumulation (Fig. 3) and higher content of N, P and K registered in the treatment. Higher uptake of N, P and K by the seed in T₄ might be due to the role of Zn in activating the enzymes present in the chloroplast and cytoplasm *viz.*, carbonic anhydrase, fructose-1, 6-bisphosphate and aldolase enzymes and this will lead to the transport of photosynthates from source to sink. Marshner and Cakmak (1989) pointed out that deficiency of Zn resulting in the accumulation of carbohydrate in plant leaves. Pooniya and Shivay (2013) pointed out that Zn fertilization significantly improved the N and K uptake in Basmati rice grain and straw. Khattak *et al.* (2006) reported that Zn nutrition improved the N uptake by maize crop. Similarly, Karki *et al.* (2005) observed an increase in the uptake of nutrients due to Zn fertilization. Higher seed yield recorded in T₄ might also be due to higher uptake of nutrients.

Zinc and B uptake were also significantly influenced by seed invigouration treatments. Seed invigouration treatments recorded higher uptake of Zn and B compared to control. Better crop growth attained by the early establishment of seedlings might have resulted in better absorption and uptake of major nutrients along with micronutrients Zn and B. Among the seed invigouration treatments, treatments involving ZnSO₄ priming registered higher Zn uptake by the grain. This result is in consonance with the observation of Harris *et al.* (2007) who observed that Zn priming enhanced the Zn concentration of wheat grain by 12 percent, chickpea by 29 percent and maize by 19 percent. In the present experiment, cowpea

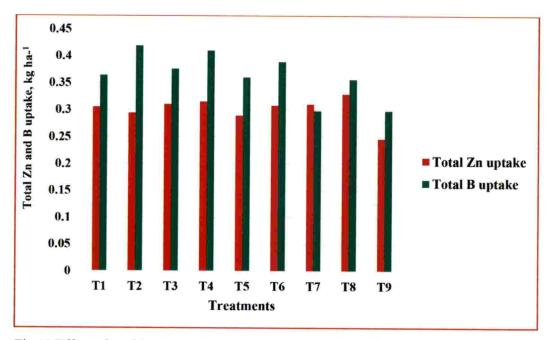


Fig.11 Effect of seed invigouration treatments on total Zn and B uptake by crop, kg ha⁻¹

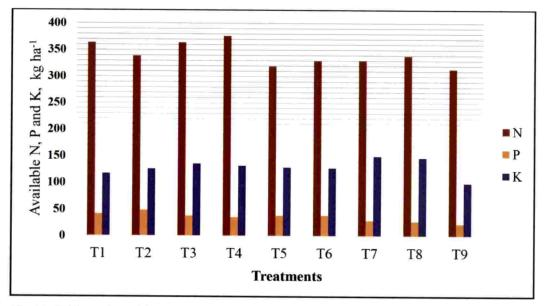


Fig.12. Effect of seed invigouration treatments on available N, P and K status of soil after the experiment, kg ha⁻¹

seeds primed in ZnSO₄ 0.05 percent enhanced the Zn uptake of seed by 40.2 per cent. The result is in agreement with the observation of Harris *et al.* (2007) who observed that Zn priming significantly increased the grain Zn concentration in maize and is a low-cost technology to augment the Zn content in grain. Slaton *et al.* (2001) and Miraj *et al.* (2013) also reported that nutripriming significantly enhanced the Zn uptake by rice seedlings. Borax pelleted seeds also recorded higher Zn uptake compared to control. The result is in conformity with the observation of Debnath *et al.* (2018) who observed that application of B along with recommended dose of fertilizers increased the B uptake in grain cowpea. The B uptake by grain was the highest in ZnSO₄ primed seeds than in borax pelleted seeds. Sinha *et al.* (2000) observed a positive Zn x B interaction in mustard.

5.2.10 Effect of Seed Invigouration Treatments on Economics

Economic evaluation of treatments is of great relevance for its acceptance in the farmers field. Seed invigouration treatments significantly influenced the net income and B:C ratio. Control treatment recorded the lowest net returns and B:C ratio. This was due to the lowest seed yield recorded in the treatment. Seed invigouration treatments resulted in an increase in net income of ₹ 17, 310 ha⁻¹ to ₹ 48,001 ha⁻¹ compared to control (Fig. 14). This was owing to the fact that fast and uniform emergence of seedlings with vigourous growth resulting in the better expression of yield attributing characters particularly pods per plant which in turn lead to higher seed yield. Better utilization of nutrients due to early emergence of seedlings resulted in higher grain yield in cereal crops was reported by Badiri et al. (2014). Among the seed invigouration treatments, higher net income was recorded in T₄ (seeds primed in ZnSO₄ 0.05 percent for 4 h), this might be due to higher grain yield recorded in the treatment. Harris et al. (2007) observed that monetary benefits are high in seed priming with one percent solution of Zn compared to soil application of 2.75 kg Zn ha⁻¹ in maize. Benefit cost ratio was also significantly influenced by seed invigouration treatments. It followed the similar trend as that of net income and the highest B:C ratio was registered in T₄. The result is in conformity with the observations of Harris *et al* (2007) who observed that $ZnSO_4$

priming enhanced the grain yield of maize by two times and is a low-cost technology which can be easily adopted by resource poor farmers.

5.2.11 Effect of Seed Invigouration on Post Harvest Organic Carbon and Available N, P, K, Zn and B Content in the Soil

As compared to initial nutrient status, nutrient status of soil after the experiment was improved. This was due to the fact that, being a leguminous crop, cowpea have the ability to fix atmospheric N and tap nutrients from deeper layers (Melero *et al.*, 2007). The result is in consonance with the observation of Amanullah *et al.* (2007). Thamburaj (1991) revealed that raising legumes in rotation increased the NPK content of soil. Wani *et al.* (2002) and Jensen *et al.* (2012) also reported that inclusion of legumes in rotation significantly improved the soil organic carbon and available nutrients in the soil.

Post-harvest organic carbon content of soil was significantly influenced by seed invigouration treatments. In general, an enhancement in organic carbon content of soil was observed in all the treatments compared to initial soil status. The enhancement in organic carbon content observed in all the treatments might be due to the uniform application of FYM 20 t ha-1, biological N fixation, addition of organic residues and exudation of root exudates in to the soil by the crop root as well as the symbiotic N fixing bacteria associated with the crop. Seed invigouration treatments registered higher organic carbon content compared to control. This might be due to the enhanced crop growth resulting from the better seedling establishment and improved nodulation observed in these treatments. Lynch and Whips (1990) revealed that about 40 percent of dry matter accumulated by the plant was released into the rhizosphere as root exudates. Among the seed invigouration treatments, higher organic carbon content was observed in T₄ (seeds primed in ZnSO₄ 0.05 percent for 4h) which was statistically comparable with T₁ and T₂ (seeds pelleted with borax 50 and 100 mg kg⁻¹ seed), T₃ (seeds primed in ZnSO₄ 0.025 percent for 4 h) and T₈ (T₁ + Trichoderma viride seed treatment 10 g kg seed⁻¹). This was also due to the increased nodulation (Fig. 6 and 7) and higher dry matter production (Fig. 3) observed in these treatments. Organic substances

(organic acid, amino acid, sugars, vitamins, mucilage *etc.*) released into the rhizosphere during the crop growth as well as due to the addition of organic matter in the form of FYM and leaf fall might have enhanced the organic carbon content of soil (Hasanuzzaman *et al.*, 2019).

Available N, P, K, Zn and B status of soil was also significantly influenced by seed invigouration treatments. Compared to control, all seed invigouration treatments registered higher availability of N, P, K, Zn and B. The better crop establishment and better rooting allow the crop to tap nutrients from the deeper layers. Further organic matter addition due to the falling of senescent leaves and atmospheric N fixation by the symbiotic N fixing bacteria present in the nodule also contribute to the increased availability of N, P and K. Chatterjee and Bandyopadhyay (2017) reported that seed treatment with micronutrients have prominent effect on the availability of major nutrients.

The available N status of all the treatments are in medium range. Availability of N was found to be higher in treatments with higher organic carbon content. The result is in accordance with the findings of Sakin (2012) who reported that high soil organic carbon enhanced the N content of the soil. Available P status in the soil after the experiment was found to be high in all the treatments. However, the treatments having high Zn content registered lower available P content compared to those treatments having low Zn content. This might be due to the antagonism exists between Zn and P and also due to the formation of insoluble zinc phosphate. Similar observations were also made by Balai *et al.* (2017). Available K status was comparatively higher in treatment T₇ and T₈ (seeds primed in ZnSO₄ 0.025 and 0.05 percent + *Trichoderma viride* seed treatment 10 g kg⁻¹ seed) compared to other seed invigouration treatments which might be due to lower K uptake registered in these treatments (Fig. 10).

Seed invigouration treatments registered higher available Zn and B content in soil compared to control. This might be due to the fact that higher soil organic carbon content prevented the leaching of nutrients and sustained the soil fertility status. Similar observation was also made by Suman (2018). Among the seed invigouration treatments, the treatments having higher post-harvest Zn content registered lower B content. This might be due to the antagonistic effect of Zn on B. The result is in agreement with the findings of Mullah *et al.* (2015) and Hosseini *et al.* (2007) who observed that higher Zn availability in soil decreased the B availability in soil.

The present study revealed the importance of seed invigouration of micronutrients *viz*, Zn and B in the production of grain cowpea. Seed invigouration with zinc and boron had significant effect in enhancing seed germination, seedling vigour, nodulation, growth and yield attributes and seed yield of grain cowpea. Considering the seed yield and economics, seed priming with 0.05 percent ZnSO₄ for 4h along with recommended dose of manures and fertilizers could be recommended for better plant establishment and enhanced production and productivity of grain cowpea.

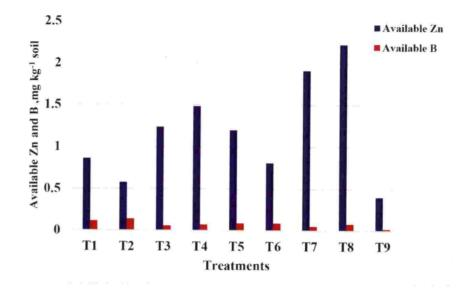


Fig.13 Effect of seed invigouration treatments on available Zn and B status of soil after the experiment, mg kg⁻¹ soil

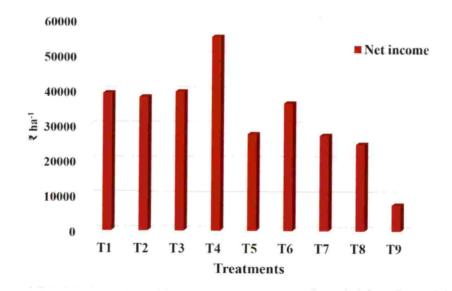


Fig. 14 Effect of seed invigouration treatments on net income of grain cowpea, ₹ ha⁻¹

Summary

6. SUMMARY

The research work entitled "Seed invigouration for yield enhancement in grain cowpea (*Vigna unguiculata* L.Walp)" was conducted with an objective to evaluate the effect of seed invigouration with zinc sulphate and borax on grain cowpea and to assess its effect along with *Trichoderma viride* on the growth and yield of the crop. The research work comprised of two experiments, a pot culture experiment and a field experiment. The experiments were carried out during *Rabi* season 2018 at Coconut Research Station, Balaramapuram. Salient findings of the experiments were summarised below.

Pot culture experiment was laid out in completely randomized block design with thirteen treatments in three replications. The treatments comprised of six pelleting treatments *viz.*, T_1 and T_2 (seeds pelleting with ZnSO₄ 100 and 200 mg kg⁻¹ seed), T_3 and T_4 (seeds pelleting with borax 50 and 100 mg kg⁻¹ seed), T_5 and T_6 (ZnSO₄ 100 mg + borax 50 mg kg⁻¹ seed and ZnSO₄ 200 mg + borax 100 mg kg⁻¹ seed) and six priming treatments *viz.*, T_7 and T_8 (seed priming with ZnSO₄ 0.025 and 0.05 percent for 4h), T_9 and T_{10} (seed priming with borax 0.01 percent and 0.02 percent for 4 h), T_{11} and T_{12} (seed priming with ZnSO₄ 0.025 + borax 0.01percent for 4 h and ZnSO₄ 0.05 + borax 0.02 percent for 4 h) and a control (T_{13}).

Seed pelleting with borax 50 and 100 mg kg⁻¹ seed and seed priming with ZnSO₄ 0.025 and 0.05 percent recorded higher GP, MDG, SG, GI, GRI, CRG, SVI I and SVI II and lesser MGT and T_{50} . Hence, seed pelleting with borax 50 and 100 mg kg⁻¹ seed and seed priming with ZnSO₄ 0.025 and 0.05 percent which showed fast, uniform synchronous emergence with high vigour index were selected as the two best seed pelleting and priming treatments for field experimentation.

The field experiment was laid out in randomized block design with nine treatments in three replications. The treatments comprised of T_1 -seed pelleting with borax 50 mg kg⁻¹ seed, T_2 -seed pelleting with borax 100 mg kg⁻¹ seed, T_3 -seed priming with ZnSO₄ 0.025 percent for 4 h, T_4 -seed priming with ZnSO₄ 0.05

percent for 4 h, $T_5 - T_1 + Trichoderma viride$ seed treatment 10 g kg⁻¹ seed, $T_6 - T_2 + Trichoderma viride$ seed treatment 10 g kg⁻¹ seed, $T_7 - T_3 + Trichoderma viride$ seed treatment10 g kg⁻¹ seed, $T_8 - T_4 + Trichoderma viride$ seed treatment 10 g kg⁻¹ seed and T_9 -control.

Seed invigouration treatments had significant effect on growth parameters *viz.*, number of branches per plant, number of green leaves per plant and DMP at 30 DAS, 60 DAS and at harvest. However, plant height was not significantly influenced by seed invigouration treatments. Seed priming with ZnSO₄ 0.05 percent for 4 h alone (T₄) or seed priming with ZnSO₄ 0.05 percent for 4 h alone (T₄) or seed priming with ZnSO₄ 0.05 percent for 4 h +*Trichoderma viride* seed treatment 10 g kg⁻¹ seed (T₇) recorded significantly higher number of branches and green leaves per plant at 30 DAS and 60 DAS. At 30 DAS and harvest, the treatment T₄ recorded the highest DMP, however at 60 DAS, the highest DMP was observed in T₁ (seeds pelleted with borax 50 mg kg⁻¹ seed).

Seed invigouration treatments recorded significantly higher LAI at 30 DAS and 60 DAS compared to control. Among the treatments, at 30 DAS, seed priming with ZnSO₄ 0.05 percent for 4 h (T₄) recorded the highest LAI (4.36) and at 60 DAS, seed priming with ZnSO₄ 0.025 percent for 4 h (T₃) recorded the highest LAI (5.99).

Compared to control, seed invigouration treatments recorded higher CGR and RGR from 30 DAS to 60 DAS and from 60 DAS to harvest. From 30 DAS to 60 DAS, the highest RGR ($45.22 \text{ mg g}^{-1} \text{ day}^{-1}$) and CGR ($11.463 \text{ g}^{-1} \text{ day}^{-1}$) were recorded in T₁ (seed pelleting with borax 50 mg kg⁻¹ seed), however from 60 DAS to harvest stage, T₄ (seed priming with ZnSO₄ 0.05 percent for 4 h) recorded the highest RGR ($25.82 \text{ mg g}^{-1} \text{ day}^{-1}$) and CGR ($17.369 \text{ g}^{-1} \text{ day}^{-1}$).

Among the treatments, seed priming with $ZnSO_4 \ 0.05$ percent for 4 h (T₄) recorded the highest total chlorophyll content (5.113 mg g⁻¹) at 30 DAS and seed priming with $ZnSO_4 \ 0.025$ percent for 4 h (T₃) recorded the highest total chlorophyll content (4.956 mg g⁻¹) at 60 DAS.

Nodule parameters were also significantly influenced by seed invigouration treatments. The treatment, T_1 (seed pelleting with borax 50 mg kg⁻¹ seed) and T_2 (seed pelleting with borax 100 mg kg⁻¹ seed) recorded the highest total number of nodules per plant whereas the treatment T_2 recorded the highest number of effective nodules per plant. However, the treatment T_4 (seed priming with ZnSO₄ 0.05 percent for 4 h) recorded the highest nodule fresh weight (0.60 g) and dry weight (0.09 g) per plant.

Seed invigouration treatments, significantly influenced pods per plant, pod length, pod girth and pod weight, while days to 50 percent flowering, seeds per pod and 100 seed weight were not significantly influenced by seed invigouration. Among the treatments, T₄ (seed priming with ZnSO₄ 0.05 percent for 4 h) recorded the highest values for pods per plant, pod length, pod girth and pod weight per plant.

Seed invigouration treatments recorded significantly higher seed yield than the control. Among the seed invigouration treatments, the treatments with *Trichoderma viride* seed treatment 10 kg seed⁻¹ registered lesser yield (T₅, T₆, T₇ and T₈) than the treatments without *Trichoderma viride* seed treatment (T₁, T₂, T₃ and T₄). The treatment T₄ (seed priming with ZnSO₄ 0.05 percent for 4 h) recorded the highest seed yield plant⁻¹ and seed yield ha⁻¹ (1446 kg ha⁻¹) and was on par with T₁ and T₂ (seed pelleted with borax 50 and 100 mg kg⁻¹ seed), T₃ (seed priming with ZnSO₄ 0.025 percent for 4h) and T₆ (T₂ + *Trichoderma viride* seed treatment 10g kg⁻¹ seed). Haulm yield per plant, haulm yield ha⁻¹ and harvest index followed the same trend as that of seed yield per plant and seed yield per hectare.

Among the treatments, seed priming with $ZnSO_4$ 0.05 percent for 4h (T₄) recorded the highest crude protein content of seed (27.11percent) and the control (T₉) recorded the lowest crude protein content.

In general, seed invigouration treatments recorded lower incidence of anthracnose than the control and the lowest disease incidence (20.7 percent) of anthracnose was recorded in T_4 (seed priming with ZnSO₄ 0.05 percent for 4h).

Seed invigouration treatments significantly influenced the N, P, K, Zn and B uptake by crop. Among the treatments, the treatment T_4 (seed priming with ZnSO₄ 0.05 percent for 4 h) recorded the highest total N, P and K uptake, The highest Zn uptake was observed in T_8 (seed priming with ZnSO₄ 0.05 percent for 4h + *Trichoderma viride* 10 g kg⁻¹ seed) and B uptake in T_2 (seed pelleting with borax 100 mg kg⁻¹ seed).

Seed invigouration treatments also had significant effect on post-harvest organic carbon and available N, P, K, Zn and B content of soil. Among the treatments, seed priming with ZnSO₄ 0.05 percent for 4h (T₄) recorded the highest soil organic carbon content (1.018 percent) and soil available N (376.61 kg ha⁻¹). The highest soil available P was registered in T₂ (seed pelleted with borax 100 mg kg⁻¹ soil) and available K in T₇ (seeds primed in ZnSO₄ 0.025 percent for 4 h + *Trichoderma viride* seed treatment10 g kg⁻¹ seed). The treatment T₈ (T₄ + *Trichoderma viride* 10 g kg⁻¹ seed) recorded the highest soil available Zn and T₂ recorded the highest soil available B.

Net income and B: C ratio were also significantly influenced by seed invigouration treatments. Among the treatments, T_4 (seed priming with ZnSO₄ 0.05 percent for 4h) recorded higher net income. The B: C ratio was also the highest in T₄, but it was statistically on par with T₁ (seed pelleted with borax 50 mg kg⁻¹ seed), T₂ (seed pelleted with 100 mg kg⁻¹ seed), T₃ (seed priming with ZnSO₄ 0.025 percent for 4 h) and T₆ (seed pelleted with 100 mg kg⁻¹ seed + *Trichoderma viride* seed treatment 10 g kg⁻¹ seed).

Considering the growth attributes, physiological parameters, yield attributes, disease incidence, nutrient uptake, seed yield and economics, T_4 (seed priming with ZnSO₄ 0.05 percent for 4h) can be recommended for better crop establishment and higher seed yield in grain cowpea.

Future line of work

- For the confirmation of results, the experiment has to be repeated for one or more seasons and also with different varieties.
- Seed pelleting and priming with zinc sulphate and borax followed by *Trichoderma viride* seed treatment recorded lesser seed yield and hence a detailed study can be taken up to find out the antagonistic/ synergistic effect of *Trichoderma viride* with Zn and B.
- Study can also be taken up to find out the production of siderophore by the *Trichoderma viride* and its effect on Fe, Zn and B uptake by grain cowpea.

174665



References

REFERENCES

- ASSOCHAM (Associated Chambers of Commerse and Industry of India). 2012. Study paper on emerging pulses scenario in 2015 productivity, awareness and affordability to drive pulses economy in India. The Associated chambers of commerce and industry of India, New Delhi, India, pp.1-8.
- Abdul-Baki, A. A. and Anderson, J. D. 1973. Vigour determination in soybean seed by multiple criteria. *Crop Sci.* 13 (6): 630-633.
- Abdulrahmani, B., Ghassemi-Golezani, K., Valizadeh, M., and Feisiasl, V. 2007. Seed priming and establishment of barley (*Hordeum vulgare L.*). J. Food Agric. Environ. 5:179-184.
- Aboutalebian, M. A., Ekbatani, G. Z., and Sepehri, A. 2012. Effects of on-farm seed priming with zinc sulphate and urea solutions on emergence properties, yield and yield components of three rainfed wheat cultivars. *Ann. Biol. Res.* 3 (10): 4790-4796.
- Adhikary, P., Giri, S., Hansda, A., Saren, S., and Tudu, B. 2018. Effect of boron on growth and yield of lentil in alluvial soil. Int. J. Pure. Appl. Biosci. 6 (5):1171-1175
- Afzal, I., Noor, M. A., Bakhtavar, M. A., Ahmad, A., and Haq, Z. 2015. Improvement of spring maize performance through physical and physiological seed enhancements. *Seed Sci. Technol.* 43 (2): 238-249.
- Afzal, S., Akbar, N., Ahmad, Z., Maqsood, Q., Iqbal, M. A., and Aslam, M. R. 2013. Role of seed priming with zinc in improving the hybrid maize (*Zea mays L.*) yield. *Am. Eur. J. Agric. Environ. Sci.* 13 (3): 301-306.
- Ajouri, A., Asgedom, H., and Becker, M. 2004. Seed priming enhances germination and seedling growth of barley under conditions of P and Zn deficiency. J. *Plant Nutr. Soil Sci.* 167 (5): 630-636.
- Akay, A. 2011. Effect of zinc fertilizer applications on yield and element contents of some registered chickpeas varieties. *Afr. J. Biotechnol.* 10 (60): 12890-12896.

- Akshata, S. P. 2013. Effect of nutrients on physiology, yield and yield components and disease incidence in black gram (*Vigna mungo* (L.) Hepper) M.Sc. (Ag) thesis, University of Agricultural Sciences, Dharwad, 59p.
- Ali, M., Ullah, Z., Mian, I. A., Khan, N., Adnan, M., and Saeed, M. 2016. Response of maize to nitrogen levels and seed priming. *Pure. Appl. Biol.* 5(3): 578-587.
- Ali, N., Farooq, M., Hassan, M. A., Arshad, M. S., Saleem, M. K., and Faran, M. 2018. Micronutrient seed priming improves stand establishment, grain yield and biofortification of bread wheat. *Crop Pasture Sci.* 69 (5): 479-487.
- Amanullah, H., Rahman, Z., and Shah, P. 2008. Plant density and nitrogen effects on growth dynamics and light interception of maize. *Arch. Agro. Soil Sci.* 54: 401-411.
- Amanullah, M. M., Sathyamoorthi, K., Vaiyapuri, K., Alagesan, A., and Pazhanivelan, S. 2007. Influence of organic manures on the nutrient uptake and soil fertility of cassava (*Manihot esculenta* Crantz.) intercropping systems. *Int. J. Agric. Res.* 2: 136-144.
- Amin, M., Teshele, J., and Tesfay, A. 2014. Evaluation of bioagents seed treatment against *Colletotrichum lindemuthianum* in haricot bean anthracnose under field condition. *Plant Sci.* 2(1): 22-26.
- Amjad, M., M. A. Anjum and N. Akhtar, 2004. Influence of phosphorus and potassium supply to the mother plant on seed yield, quality and vigour in pea (*Pisum sativum L.*). Asian J. Plant Sci. 3 (1): 108-113.
- Andoh, H. and Kobata, T. 2002. Effect of seed hardening on the seedling emergence and alpha-amylase activity in the grains of wheat and rice sown in dry soil. *Jpn. J. Crop Sci.* 71: 220-225.
- Angamuthu, K. 1991. Studies on seed pelleting, physiological maturity, sowing quality and storage in small millets. M.Sc. (Ag) thesis, Tamil Nadu Agricultural University, Coimbatore, 102p.
- Arun, M. N., Bhanuprakash, K., Hebbar, S. S., and Senthivel, T. 2017. Effects of seed priming on biochemical parameters and seed germination in cowpea [Vigna unguiculata (L.) Walp]. Legume Res. Int. J. 40 (3: 562-570

- Aslam, M. I., Mahmood, H., Qureshu, R. H., Nawaz, S., and Akhtar. 2002. Salinity tolerance of rice as affected by boron nutrition. *Pak. J. Soil Sci.* 21: 110-118.
- Auld, D. S. 2001. Zinc coordination sphere in biochemical zinc sites. *Biometals* 14: 271-313.
- Badiri, A., Mirshekari, B., Hadavi, E., and Hamidi, A. 2014. Effect of seeds priming with micronutrients on growth, seed yield and mucilage of plantain. *Int. J. Plant Anim. Environ. Sci.* 4: 335-42
- Balai, K., Sharma, Y., Jajoria, M., Deewan, P., and Verma, R. 2017. Effect of phosphorus and zinc on growth, yield and economics of chickpea (*Cicer* arietinum 1.). Int. J. Curr. Microbiol. Appl. Sci. 6(3): 1174-1181.
- Balamurugan, P., Balasubramani, V., and Sundaralingam, K. 2003. Nutrient coating and foliar application on seed yield and quality in sesame. ICAR Short course on seed hardening and pelleting technologies for rainfed/garden land ecosystems, May 27-June 5, Tamil Nadu Agricultural. University. Coimbatore, India.
- Balashouri, P. 1995. Effect of zinc on germination, growth and pigment content and phytomass of *Vigna radiata* and *Sorghum bicolor*. J. Ecobiol. 7: 109-114.
- Balusamy, M., Ravichandran, V. K., and Balasubramanian, N. 1996. Effect of zinc, boron and FYM on growth and yield of soybean. *Madras Agric. J.* 83 (3): 134-136.
- Basra, S. M. A., Farooq, M., Tabassam, R., and Ahmad, N. 2005. Physiological and biochemical aspects of pre-sowing seed treatments in fine rice (*Oryza sativa* L.). Seed Sci. Technol. 33 (3): 623-628.
- Batool, A., Ziaf, K., and Amjad, M. 2015. Effect of halo-priming on germination and vigour index of cabbage (*Brassica oleracea* var. *capitata*). J. Environ. Agric. Sci. 2 (7):1-8
- Baybordi, A. 2006. Effect of Fe, Mn, Zinc and Cu on the quality and quantity of wheat under salinity stress. J. Water Soil Sci. 17: 140-150.

- Begum, N., Gul, H., Muhammad, H., Rahman, I, U., and Liaz, F. 2014. Influence of seed priming with ZnSO₄ and CuSO₄ on germination and seedling growth of *Brassica rapa* under NaCl stress. *Middle-East J. Sci. Res.* 22 (6): 879-885.
- Bench, A. R., Fenner, M., and Edwards, P. 1991. Changes in germinability, ABA content and ABA embryonic sensitivity in developing seeds of *Sorghum bicolor* (L.) Moench induced by water stress during grain filling. *New Phytol.* 118: 339-347.
- Bolanos, L., Cebrian, A., Redonto-Nieto, N., Rivilla, R., and Bonilla, I. 2001. Lectin like glycoprotein PsNLEC-1 is not correctly glycosylated and targeted in boron deficient pea nodules. *Mol. Plant Microbe Interaction* 14: 663-670.
- Bolanos, L., Esteban, E., De Lorenzo, C., Fernandez-Pascual, M., de Felipe, M. R., Garate, A., and Bonilla, I. 1994. Essentiality of boron for symbiotic dinitrogen fixation in pea (*Pisum sativum*) rhizobium nodules. *Plant Physiol.* 104: 85-90.
- Bouyoucous, C. J. 1962. Hydrometer method improved for making particle size analysis of soil. J. Agron. 54: 464-465.
- Brady, N. C. and Weil, R. R. 2002. *The Nature and Properties of Soils, Upper Saddle River*. Prentice Hall, New Jersey, 960p.
- Brown, P. H., Bellaloui, N., Wimmer, M. A., Bassil, E. S., Ruiz, J., Hu, H., Pfeffer, H., Dannel, F., and Römheld, V. 2002. Boron in plant biology. *Plant Biol.* 4 (2): 205-223.
- Cai, J., Zheng, P., and Mahmood, Q. 2008. Effect of sulfide to nitrate ratios on the simultaneous anaerobic sulfide and nitrate removal. *Bioresource Technol.* 99 (13): 5520-5527.
- Cakmak, I. 2000. Possible roles of zinc in protecting plant cells from damage by reactive oxygen species. *New Phytologist* 146 (2): 185-205.
- Cakmak, I. 2008. Enrichment of cereal grains with zinc: Agronomic or genetic biofortification. *Plant Soil* 302: 1-17.

- Calhor, M. 2006. Effect of nitrogen and zinc on yield of durum wheat in Khoramabad Region. Int. J. Agric. Crop Sci. 5:1-5.
- Chagas, L. F. B., Decastro, H. G., Colonia, B. S. O., Filho, M. R. D., Miller, L. D., and Chagas, A. F. J. 2016. Efficiency of *Trichoderma* sp. as a growth promoters of cowpea (*Vigna unguiculata*) and analysis of phosphate solubilisation and indole acetic acid synthesis. *Braz. J. Bot.* Doi: 10.1007/540415-015-02476-6.
- Chatterjee, R. and Bandyopadhyay, S. 2017. Effect of boron, molybdenum and biofertilizers on growth and yield of cowpea (*Vigna unguiculata* L. Walp.) in acid soil of eastern Himalayan region. J. Saudi Soc. Agric. Sci. 11: 26-31.
- Chaubey, A. L., Kaushik, M. K., and Singh, S. B. 1999. Response of lentil to phosphorus and zinc sulphate application. *Crop Res.* 17 (9): 309-312.
- Chauhan, S., Titov, A., and Tomar, D. S. 2013. Effect of potassium sulphate and zinc on growth, yield and oil content in soybean (*Glycine max L.*) in *Vertisols* of central India. *Indian J. Appl. Res.* 3 (6): 489-491.
- Chavan, A. S., Khafi, M. R., Raj, A. D., and Parmar, R. M. 2012. Effect of potassium and zinc on yield, protein content and uptake of micronutrients on cowpea (*Vigna unguiculata* (L.) Walp. Agric. Sci. Digest 32: 175-177.
- Chen, K. and Arora, R. 2013. Priming memory invokes seed stress tolerance. *Environ. Exp. Bot.* 94: 33-45.
- Cheng, C. and Rerkasem, B. 1993. Effects of boron on pollen viability in wheat. Plant Soil 155: 313-315.
- Chomontowski, C., Wzorek, H., and Podlaski, S. 2019. Impact of sugar beet seed priming on seed quality and performance under diversified environmental conditions of germination, emergence and growth. J. Plant Growth Reg. https://doi.org/10.1007/s00344-019-09973-2
- Cochran, W. G. and Cox, G. M. 1965. *Experimental Designs*. John Willey and Sons Inc., New York, 182p.
- Czabator, F. J. 1962. Germination value: An index combining speed and completeness of pine seed germination. *Forest Sci.* 8(4): 386-396.

- Das, S., Pareek, N., Raverkar, K. P., Chandra, R., and Kaustav, A. 2012. Effectiveness of micronutrient application and Rhizobium inoculation on growth and yield of Chickpea. *Int. J. Agric. Environ. Biotechnol.* 5 (4): 445-452.
- Debnath, P. and Ghosh, S. K. 2011 Determination of critical limit of available boron for rice in terai zone soils of West Bengal *J. Indian Soc. Soil Sci.* 59: 82-86.
- Debnath, P., Pattanaaik, S. K., Sah, D., Chandra, G., and Pandey, A. K. 2018. Effect of boron and zinc fertilization on growth and yield of cowpea (*Vigna unguiculata* Walp.) in *Inceptisols* of Arunachal Pradesh. J. Indian Soc. Soil Sci. 66(2): 229-234.
- Dell, B. L. and Huang, L. 1997. Physiological response of plants to low boron. *Plant Soil* 193: 103-120.
- Deshpande, V. K., Manjunath, S. N., Masuthi, D., and Vyakaranal, B. S. 2009. Effect of seed tapes and pre-sowing seed pelleting on seedling performance in nursery and field peprica chilli. *Karnataka J. Agric.* 22 (4): 762-764.
- Desta, Y., Habtegebrial, K., and Weldu, Y. 2015. Inoculation, phosphorous and zinc fertilization effects on nodulation, yield and nutrient uptake of Faba bean (*Vicia faba* L.) grown on Calcaric cambisol of semiarid Ethiopia. J. Soil Sci. Environ. Manag. 6 (1): 9-15.
- Devi, K. C., 2013. Studies on the influence of seed pelleting on crop performance, seed yield and quality in French bean (*Phaseolus vulgaris L.*) cv. Arka anoop, Ph. D, thesis, University of Agricultural Sciences, GKVK, Bangalore.
- Devi, N., Sarmah, M., Khatun, B., and Maji, T. K. 2017. Encapsulation of active ingredients in polysaccharide-protein complex coacervates. *Adv. Colloid Interface Sci.* 239: 136-145.
- Dimpka C. O., Merten, D., Svatos, A., Buchel, G., and Kothe, E. 2009. Metal induced oxidative stress impacting plant growth in contaminated soil is alleviated by microbial siderophores. *Soil Biol. Biochem.* 41: 154-162.
- Donald, C. M. and Hamblin, J. 1976. Biological yield and harvest index of cereals as agronomic and plant breeding criteria. *Adv. Agron.* 28: 361-405.

- Dordas, C. and Brown, P. H. 2005. Boron deficiency affects cell viability, phenolic leakage and oxidative burst in rose cell cultures. *Plant Soil* 268 (1): 293-301.
- Esechie, H. 1994. Interaction of salinity and temperature on the growth of sorghum. J. Agron. Crop Sci. 172: 194-199.
- Evans, G. C. 1972. *The Quantitative Analysis of Growth*. Oxford: Blackwell Scientific Publications, 295p.
- Evans, P. and Halliwell, B. 2001. Micronutrients; oxidant/antioxidant status. Br. J. Nutr. 85: 567-574.
- Fageria, N. K. 1992. Maximizing Crop Yields. Marcel Dekker, Inc., 274p.
- Fageria, N.K., Baligar, V.C., and Clark, R.B. 2006. Physiology of Crop Production, (2nd Ed). Food Products Press, Binhamaton, New York, 345p.
- Farooq, M., Basra, S. M. A., Ahmad, N., and Hafeez, K. 2005. Thermal hardening: A new seed vigour enhancement tool in rice. J. Integrative Plant Biol. 47 (2): 187-193.
- Farooq, M., Basra, S. M. A. and Ahmad, N. 2007. Improving the performance of transplanted rice by seed priming. *Plant Growth Reg.* 51: 129-137.
- Farooq, M., Basra, S. M. A., Wahid, A., Khaliq, A., and Kobayashi, N. 2009. Rice seed invigouration. In: Fouse, L. E. (ed.), Organic Farming, Pest Control and Remediation. Springer Science, The Netherlands, pp. 137-175.
- Farooq, M., Wahid, A., Siddique, K. H. M., 2012. Micronutrient application through seed treatments: a review. J. Soil Sci. Plant Nutr. 12: 114-125
- Gacche, V. T. 2013. Effect of pre-sowing seed treatment on seed yield and seed quality of sesamum (*Sesamum indicum* L.). Ph.D thesis, MPKV, University library Rahuri, 121p.
- Ganie, M. A., Akhter, F., Bhat, M. A., and Najar, G. R. 2014. Growth yield and quality of French bean (*Phaseolus vulgaris* L.) as influenced by sulphur and boron application on inceptisols of Kashmir. *Bioscan* 9 (2): 513-518.
- Ghassemi- Golezani, K. and Abdurrahmani. 2012. Seed priming a way for improving grain yield and nutritional value of barley (*Hordeum vulgare* L.) under dry land conditions. *Res. Crops* 13 (1): 62-66.

- Ghassemi-Golezani, K., Aliloo, A. A., Valizadeh, M., and Moghaddam, M. 2008. Effects of different priming techniques on seed invigoration and seedling establishment of lentil (*Lens culinaris Medik*). J. Food. Agric. Environ. 6 (2): 222-226.
- Ghiyasi, M., Seyahjani, A. A., Tajbakhsh, M., Amirnia, R., and Salehzadeh, H. 2008. Effect of osmopriming with polyethylene glycol (8000) on germination and seedling growth of wheat (*Triticum aestivum* L.) seeds under salt stress. *Res. J. Biol. Sci*, 3(10): 1249-1251.
- Gohil, K. O., Kumar, S., and Jat. A. L. 2017. Protein, yield and nutrient uptake of summer green gram (*Vigna radiata* L. Wilizek) as influenced by seed priming with plant geometry and nutrient management. *Int. J. Agric. Sci.* 49(9): 4832-4834.
- Gowthami, P., Rao, G. R., Rao, K. L. N., and Lal, A. M. 2018. Effect of foliar application of potassium, boron and zinc on quality and seed yield in soybean. *Int. J. Chem. Stud.* 6(1): 142-144.
- Graham, R. D. and Webb, M. J. 1991. Micronutrients and plant disease resistance and tolerance in plants. *Micronutrients in agriculture*In. Mortvedt, J., Cox, FR., Shuman, LM., and Welch, R.M. (eds), Soil Science Society of America, Madison, pp.329-370.
- Grindlay D. J. C. 1997. Towards an explanation of crop nitrogen demand based on the optimization of leaf nitrogen per unit leaf area. J. Agric. Sci. 128: 377-396.
- Grzebisz, W., Wrońska, M., Diatta, J. B., and Szczepaniak, W. 2008. Effect of zinc foliar application at an early stage of maize growth on patterns of nutrients and dry matter accumulation by the canopy. Part II: Nitrogen uptake and dry matter accumulation patterns. J. Elementol. 13: 29-39.
- Hansen, W. R. 1972. Net photosynthesis and evapotranspiration of field-grown soybean canopies. Ph.D thesis, Iowa State University Library, USA, 123p.

11A

- Harris, D., Rashid, A., Arif, M., and Yunas, M. 2005. Alleviating micronutrient deficiencies in alkaline soils of the Nort West Frontier Province of Pakistan: On farm seed priming with zinc in wheat and chickpea. In: Andersen, P., Tuladahar, J. K., Karki, K. B., and Maskey, S. L. (eds), *Micronutrients in South and South East Asia*. Proceedings of an international workshop, Kathmandu, Nepal, pp.143-151.
- Harris, D., Rashid, A., Miraj, G., Arif, M., and Shah, H. 2007. 'On-farm'seed priming with zinc sulphate solution - A cost-effective way to increase the maize yields of resource-poor farmers. *Field Crops Res.* 102(2): 119-127.
- Harris, D., Rashid, A., Miraj, G., Arif, M., and Yunas, M. 2008. On farm seed priming with Zn in chickpea and wheat in Pakistan. *Plant Soil* 306: 3-10.
- Hasanuzzaman, M., Anee, T. I., Bhuiyan, T. F., Nahar, K., and Fujita, M. 2019. Emerging role of osmolytes in enhancing abiotic stress tolerance in rice. *Adv. Rice Res. Abiotic Stress Tolerance* 2: 677-708
- Hesse, P. R. 1971. A Textbook of Soil Chemical Analysis. William Clowes and Sons, London, 153p.
- Hisamitsu, T. O., Ryuichi, O., and Hidenobu, Y. 2001, Effect of zinc concentration in the solution culture on the growth and content of chlorophyll, zinc and nitrogen in corn plants (*Zea mays L*). J. Trop. Agric. 36 (1): 58-66.
- Hosseini, S. M., Maftoun, M., Karimian, N., Ronaghi, A., and Emam, Y. 2007. Effect of zinc× boron interaction on plant growth and tissue nutrient concentration of corn. J. Plant Nutr. 30 (5): 773-781.
- Howell, C. R. 2003. Mechanism employed by *Trichoderma* species in the biological control of plant diseases: The history and evolution of current concepts. *Plant Dis.* 87: 4-10.
- Hussain, M., Farooq, M., Basra, S. M., and Ahmad, N. 2006. Influence of seed priming techniques on the seedling establishment, yield and quality of hybrid sunflower. *Int. J. Agric. Biol.* 8 (1): 14-18.

- Hussain, I., Ahmad, R., Farooq, M., and Wahid, A. 2013. Seed priming improves the performance of poor-quality wheat seed. *Int. J. Agric. Biol.* 15 (6): 1343-1348.
- Hussain, M., Khan, M. A., Khan, M. B., Farooq, M., and Farooq, S. 2012. Boron application improves the growth, yield and net economic return of rice. *Rice Sci.* 19: 259-262.
- Heydecker, W. and Coolbear, P. 1977. Seed treatments for improved performance survey and attempted prognosis. *Seed Sci. Technol.* 3: 353-425.
- ISTA (International Seed Testing Association). 1985. International rules for seed testing. *Seed Sci. Technol.* 13: 299-355.
- Iqbal, S., Farooq, M., Cheema, S. A., and Afzal, I. 2017. Boron seed priming improves the seedling emergence, growth, grain yield and grain biofortification of bread wheat. *Int. J. Agric. Biol.* 19(1): 177-182.
- Jackson, M. L. 1973. Soil Chemical Analysis (2nd Ed.). Prentice Hall of India (Pvt) Ltd, New Delhi, 498p.
- Jensen, E. S., Peoples, M. B., Boddey, R. M., Gresshoff, P. M., Hauggaard-Nielsen, H., Alves, B. J., and Morrison, M. J. 2012. Legumes for mitigation of climate change and the provision of feedstock for biofuels and biorefineries-A review. Agron. Sustain. Dev. 32(2): 329-364.
- Jisha, K. C., Vijayakumari, K., and Puthur, J. T. 2013. Seed priming for abiotic stress tolerance: An overview. Acta Physiol. Plant. 35(5): 1381-1396.
- Johnson, D. L. and Albert, L. S. 1967. Effect of selected nitrogen-bases and boron on the ribonucleic acid content, elongation, and visible deficiency symptoms of tomato root tips. *Plant Physiol.* 42(9): 1307.
- Johnson, S. E., Lauren, J. G., Welch, R. M., and Duxbury, J. M. 2005. A comparison of the effects of micronutrient seed priming and soil fertilization on the mineral nutrition of chickpea (*Cicer arietinum*), lentil (*Lens culinaris*), rice (*Oryza sativa*) and wheat (*Triticum aestivum*) in Nepal. *Exp. Agric.* 41(4): 427-448.

- Jones, K. and Sanders, D. 1987. The influence of soaking pepper seed in water or potassium salt solutions on germination at three temperatures. J. Seed Technol. 11: 97-102.
- KAU (Kerala Agricultural University) 2016. Package of Practices Recommendations: Crops (15th Ed.). Kerala Agricultural University, Thrissur, 392p.
- Karki, K. B., Tuladhar, J. K., Uprety, R., and Maskey, S. L. 2005. Distribution of micronutrients available to plants in different ecological regions of Nepal. In: Andersen, P., Tuladahar, J. K., Karki, K. B., and Maskey, S. L. (eds), *Micronutrients in South and South East Asia.* Proceedings of an international workshop, Kathmandu, Nepal, pp.143-151.
- Kavitha, S. 2002. Seed hardening and pelleting for maximizing the productivity of blackgram (*Vigna mungo* L. Hepper) Cv. Vamban 3 under rainfed conditions. M.Sc. (Ag) thesis, Tamil Nadu Agricultural University, Coimbatore, 121p.
- Kaya, M., Atak, M., Khawar, K. M., Ciftci, C. Y., and Ozcan, S. 2007. Effect of pre-sowing seed treatment with zinc and foliar spray of humic acids on yield of common bean (*Phaseolus vulgaris* L.) *Int. J. Agric. Biol.* 7: 875-878.
- Khan, M. B., Farooq, M., Hussain, M., and Shabir, G. 2010. Foliar application of micronutrients improves the wheat yield and net economic return. *Int. J. Agric. Biol.* 12: 953-956.
- Khattak, A. B., Khattak, G. S. S., Mahmood, Z., Bibi, N., and Ihsanullah, I. 2006. Study of selected quality and agronomic characteristics and their interrelationship in Kabuli-type chickpea genotypes (*Cicer arietinum* L.). *Int. J. Food Sci. Technol.* 2: 1-5.
- Khorgamy, A. and Farina A. 2009. Effect of phosphorus and zinc fertilization on yield and yield components of chick pea cultivars. *Afr. Crop Sci. Conf. Proc.* 9: 205-208.
- Kryvoruchko, I. 2017. Zn-use efficiency for optimization of symbiotic nitrogen fixation in chickpea (*Cicer arietinum* L.). *Turkish J. Bot.* 41 (5): 423-441.

ΰ

- Kumar, R., Kumar, S. S., and Pandey, A. C. 2008. Effect of seed soaking in nitrogen, phosphorus, potassium and boron on growth and yield of garden pea (*Pisum sativum L.*). Ecol. Environ. Conserv. 14: 383-386.
- Kuniya, N., Chaudhary, N., and Patel, S. 2018. Effect of sulphur and zinc application on growth, yield attributes, yield and quality of summer clusterbean [*Cyamopsis tetragonoloba* (L.)] in light textured soil. *IJCS*. 6 (1): 1529-1532.
- Kurdali, F., Al-Ain, F., and Al-Shamma, M. 2002. Nodulation, dry matter production, and N2 fixation by fababean and chickpea as affected by soil moisture and potassium fertilizer. J. Plant. Nutr. 25 (2): 355-368.
- Kushwaha, A., Khan, A. H., Yadav, R. K., Nehal, N., and Sharma, N. 2018. Role of seed priming on biochemical changes and NPK uptake of rice (*Oryza* sativa L.). J. Pharmacognosy Phytochem. 2: 1-4.
- Latef, A. A. H., Abu Alhmad, M. F., Abdelfattah, K. E. 2017. The possible roles of priming with ZnO nanoparticles in mitigation of salinity stress in Lupine (*Lupinus termis*) plants. J. Plant Growth Reg. 36: 60-70.
- Lakshmi, E. J., Rameshbabu P. V., Reddy, G. P., Umamaheswari, P., and Reddy, A. P. K. 2017. Effect of foliar application of secondary nutrients and zinc on growth and yield of black gram. *Int. J. Chem. Studi*, 5 (6):944-947.
- Lhungdim, J., Chongtham, S. K., Koireng, R. J., and Neupane, M. P. 2014. Seed invigoration and yield of lentil (*Lens culinaris* Medikus) through seed priming under different seeding rates. *Environ. Ecol.* 32 (2): 527-531.
- Lindsay, W. L. and Norvell, W. A. 1978. Development of DTPA soil test for zinc, iron, manganese and copper. *Soil Soc. Am. J.* 42: 421-428.
- Lorenz, T. H. 1994. Application of fertilizer cations affect Cd and Zn concentration in soil and plant uptake. *Eur. J. Soil Sci.* 45: 159-164.
- Lynch, J. M. and Whips, J. M. 1990. Substrate flow in the rhizosphere. *Plant Soil* 129: 1-10.
- Mahilane, C. and Singh, V. 2018. Effect of zinc and molybdenum on growth, yield attributes, yield and protein in grain on summer blackgram (*Vigna mungo* L.). *Int. J. Curr. Microbiol. Appl. Sci.* 7 (1): 1156-1162.

- Mahmood, A., Kanwal H., Kausar A., Ilyas A., Akhter N., Ilyas M., Niza Z., and Khalid H. 2019 Seed priming with zinc modulate growth, pigments and yield of chickpea (*Cicer arietinum* L.) under water deficit conditions. *Appl. Ecol. Environ. Res.* 17 (1): 147-160
- Mali, G. C., Sharma, N. N., Acharya, H. K., Gupta, S. K., and Gupta, P. K. 2003. Response of pigeon pea to S and Zn fertilization on *Vertisols* in South eastern plain of Rajasthan. Proceedings of National symposium on Arid Legumes for Food Nutrition Security and Promotion Trade, 15-16 May 2002, Hissar, pp.267-271.
- Malik, K., Kumar, S., and Arya, K. P. S., 2015 Effect of Zn, Mo and urea on growth and yield of mung bean (*Vigna radiate* L. Wilczek). *Adv. Res. J. Crop Improv.* 6(1):58-62.
- Malla, R. M., Padmaa, B., Malathi, S., and Jalapathi, R. L. 2007. Effects of micronutrients on growth and yield of pigeon pea. J. Semi-Arid Trop. Agric. Res. 5: 1-3.
- Marschner, H. 1995. *Mineral Nutrition of Higher Plants*. Academic Press, San Diego, USA, pp. 379-396.
- Marschner, H. 2012. *Mineral Nutrition of Higher Plants*. Academic Press Limited Harcourt Brace and Company, Publishers, London, pp. 347-364.
- Marschner, H. J. and Cakmak. 1989. High light intensity enhances chlorosis and necrosis in leaves of zinc, potassium and magnesium deficient bean (*Phaseolus vulgaris*) plants. J. Plant Physiol. 134: 924-934.
- Marsh D. B. and Waters L. J. 1985. Nodulation and N fixation in cowpea as influenced by zinc nutrition. J. Am. Soc. Horti. Sci. 110: 9-11.
- Masuthi, D. A. 2005. Effect of phosphorus, zinc and boron on fruit set, seed yield and quality of vegetable cowpea (*Vigna anguiculata* L.). M.Sc.(Ag) thesis, University of Agricultural Sciences, Dharwad, Karnataka, 108p.
- Masuthi, D. A., Vyakaranahal, B. S., and Deshpande, V. K. 2009. Influence of pelleting with micronutrients and botanical on growth, seed yield and quality of vegetable cowpea. *Karnataka J. Agric. Sci.* 22: 898-900.

- Masuthi, D., Vyakarnal, B. S., Deshpande, V. K., Kumar, H., Chandravati, H. B., and Gangashetty, P. I. 2011. Influence of seed pelleting with micronutrients and botanical seed quality of vegetable cowpea. *Natl. Seed Cong.* Pune 2: 172-175.
- Mayee, C. D. and Datar, V. V. 1986. Phytopathometry. Marathwada Agricultural University, Parbhani, MS, India, 146p.
- McDonald, M. B. 2000. Seed priming. In: Black, M. and Bewley, J. D. (eds), Seed Technology and its Biological Basis. Sheffield Academic Press, Sheffield, England, UK, pp. 287-325.
- Meena, D., Bhushan, C., Shukla, A., Chaudhary, S., and Sirazuddin. 2017. Effect of foliar application of nutrients on nodulation, yield attributes, yield and quality parameters of urd bean (*Vigna munngo* (L.) Hepper). *Bioscan* 12(1): 411-414.
- Melero, S., Madejón, E., Ruiz, J. C., and Herencia, J. F. 2007. Chemical and biochemical properties of a clay soil under dryland agriculture system as affected by organic fertilization. *Eur. J. Agron.* 26(3): 327-334.
- Miraj, G., Shah, H. U., and Arif, M. 2013. Priming maize (*Zea mays*) seed with phosphate solutions improves seedling growth and yield. *J. Anim. Plant Sci.* 23: 893-899.
- Misra, S. K., Upadhyay, R. M., and Tiwari, V. N. 2002 Effects of salt and zinc on nodultation, leghaemoglobin and nitrogen content of rabi legumes. *Indian* J. Pulses Res. 15: 145-148.
- Moeinian, M. R., Zargari, K., and Hasanpour, J. 2011. Effect of boron foliar spraying application on quality characteristics and growth parameters of wheat grain under drought stress. *Am. Eur. J. Agric. Environ. Sci.* 1: 593-599.
- Mohsin, A. U., Ahmad, A. U. H., Farooq, M., and Ullah, S. 2014. Influence of zinc application through seed treatment and foliar spray on growth, productivity and grain quality of hybrid maize. J. Anim. Plant Sci. 24 (5): 1494-1503.

- Mondal, M., Rahman, M. A., Akter, M. B., and Fakir, M. S. A. 2011. Effect of foliar application of nitrogen and micronutrients on growth and yield in mung bean. *Legume Res.* 34 (3): 166-171.
- Mukherjee, S. and Pramanik, K. 2017. Growth and yield of aerobic rice cultivars under irrigation regimes and seed priming during summer season in lateritic soil of West Bengal. *Int. J. Bioresour. Environ. Agric. Sci.* 3 (4): 611-618.
- Mullah, M. Z., Sultana, S., Rahman, M. A., Fardous, Z., Islam, M. N., Choudhary, T. R. 2015. Effect of Zn fertilizer on soil status after rice cultivation. *Int. J. Soil Sci. Agron.* 2: 67-73.
- Munawar, M., Ikram, M., Iqbal, M., Raza, M. M., Habib, S., Hammad, G., Najeebullah, M., Saleem, M., and Ashraf, R. 2013. Effect of seed priming with zinc, boron and manganese on seedling health in carrot (*Daucus carota* L.). *Int. J. Agric. Crop Sci.* 5 (22): 2697.
- Munir, T., Rizwan, M., Kashif, M., Shahzad, A., Ali, S., Amin, N., Zahid, R., Alam, M. F. E., and Imran, M. 2018. Effect of zinc oxide nanoparticles on the growth and Zn uptake in wheat (*Triticum aestivum* L.) By seed priming method. *Digest J. Nanomater. Biostruct.* 13 (1): 315-323
- Nandwall, A. S., Dabas, S., Bharti, S., and Yadav, B. D. 1990. Zinc effect on nitrogen fixation and cluster bean yield. Ann. Arid Zone 29 (2): 99-103.
- Nargis, S. 1995. Influence of pelleting, magnetic treatment and radiation on the performance of differently aged seeds in tomato (*Lycopersicon esculentum* Mill). cv. PKM-1. M.Sc. (Ag) thesis, Tamil Nadu Agricultural University, Coimbatore, 124p.
- Naruka. I. S., Gujar. K. D., and Lal, G. 2000. Effect of foliar application of zinc and molybedenum on growth and yield of okra [*Ablemoschus esculentus* (L.) Moench cv. pusa sawani. Haryana] *Hort. Sci.* 29 (3&4): 266-267.
- Noman, A., Ali, Q., Maqsood, J., Iqbal, N., Javed, M. T., Rasool, N., and Naseem, J. 2017. Deciphering physio-biochemical, yield, and nutritional quality attributes of water-stressed radish (*Raphanus sativus* L.) plants grown from Zn-Lys primed seeds. *Chemosphere*, 195: 175-189.

- Noor, S. S. and Hossain, M. A. 2007. Effects of boron and molybdenum on the yield of chick pea. J. Agric. Rural Dev. 5 (1&2): 17-24.
- Orchard, T. 1977. Estimating the parameters of plant seedling emergence. Seed Sci. Technol. 5: 61-69
- Ozturk, L., Yazici, M. A., Yucel, C., Torun, A., Cekic, C., Bagci, A., Ozkan, H., Braun, H. J., Sayers, Z., and Cakmak, I. 2006. Concentration and localization of zinc during seed development and germination in wheat. *Physiol. Plant* 128: 144-152.
- Pan, S. and Das, A. 2011. Control of cowpea (Vigna sinensis) root and collar rot (Rhizoctonia solani) with some organic formulations of Trichoderma harzianum under field condition. J. Plant Prot. Sci. 3 (2): 20-25.
- Pandey, N., Pathak, G. C., and Sharma, C. P. 2006. Zinc is critically required for pollen function and fertilization in lentil. J. Trace Elements Med. Biol. 20: 89-96.
- Pandey, N., Pathak, G. C., Singh, A. K., and Sharma, C. P. 2002. Enzymic changes in response to zinc nutrition. *Journal of Plant Physiol*. 159 (10): 1151-1153.
- Pandey, R. N., Gohel, N. M., and Jaisami, P. 2017. Management of wilt and root rot of chickpea caused by *Fusarium oxysporum* f. sp. Cicero and *Macrophomina phaseolina* through seed biopriming and soil application of bioagents. *Int. J. Curr. Microbiol. Appl. Sci.* 6 (5): 2516-2522.
- Parr, A. and Loughman, B. C. 1983. Boron and membrane function in plants. In: Robb, D. A. and Pierpoint, W. S. (eds), *Metals and Micronutrients, Uptake* and Utilization by Plants. Academic Press, New York, pp. 87-107.
- Parry, F. A., Chattoo, M. A., Magray, M., Ganie, S. A., Dar, Z. M., and Masood, A. 2016. Effect of different levels of sulphur and boron on growth and nodulation of garden pea (*Pisum sativum* L.). Legume Res. 39 (3): 466-469.
- Patra, P. K. and Bhattacharya, C. 2009. Effect of different levels of B, Mo on growth and yield of mung bean [Vigna radiate(L) Wilczek (cv.Baisakhi Mung)] in red and laterite one of West Bemgal. J. Crop Weed 5 (1):111-114.

- Peda-Babu, P., Shanti, M., Prasad, R. B., and Minhas, P. S. 2007. Effect of zinc on rice in rice -black gram cropping system in saline soils. *Andhra Agric. J.* 54 (1& 2): 47-50.
- Peterhalmer, 2003. Enhancing seed performance for better yield and quality. Asian Seed Plant Mater. 10: 4-6.
- Pooniya, V. and Shivay, Y. S. 2013. Enrichment of basmati rice grain and straw with zinc and nitrogen through ferti-fortification and summer green manuring under indo-gangetic plains of India. J. Plant Nutr. 36 (1): 91-117.
- Prakash, A., Ophellia, G. A., Narayanan, S. G., Anandan, R., Bardhan, G. and Sureshkumar, S. M. 2018. Effect of organic seed pelleting on seedling quality, gas exchange, growth, yield and resultant seed quality parameters of black gram. *Legume Res.* DOI: 10.18805/LR-3965
- Prasad, T. N. V. K. V., Sudhakar, P., Sreenivasulu, Y., Latha, P., Munaswamy, V., Reddy, K. R., Sreeprasad, T. S., Sajanlal, P. R., and Pradeep, T. 2012. Effect of nanoscale zinc oxide particles on the germination, growth and yield of peanut. J. Plant Nutr. 35 (6): 905-927.
- Praveena, R., Ghosh, G., and Singh, V. 2018. Effect of foliar spray of boron and different zinc levels on the growth and yield of Kharif green gram (*Vigna radiata*). *Int. Curr. Microbiol. Appl. Sci.* 7 (8): 1422-1428.
- Purushottam, B. K., Puhup, C. S. K., Kumar, and Sodi, B., 2018. Effect of irrigation scheduling and zinc application on chlorophyll content, zinc content, uptake and yield of chickpea (*Cicer arietinum* L.). J. *Pharmacognosy Phytochem*. 7 (1): 1834-1837
- Purushottam, K., Swarnalakshmi, P. R., Saabale, and A. S. Ninawe. 2014. On farm demonstrations of *Trichoderma harzianum* in pulse crops under rainfed conditions of Bundelkhand - A case study. *Int. J. Curr. Microbiol. Appl. Sci.* 3 (11): 471-478.
- Quddus, M. A., Hossain, M. A., Naser, H. M., Naher, N., and Khatun, F. 2018. Response of chickpea varieties to Boron application in calcareous and terrace soils of Bangladesh. *Bangladesh J. Agric. Res.* 43 (4): 543-556.

- Quddus, M. A., Naser, H. M., Hossain M. A., and Abdulhossain M. 2014 Effect of zinc and boron on yield and yield contributing characters of lentil on low ganges river flood plain soil at Madaripur Bangladesh. *Bangladesh J. Agric. Res.* 39 (4):591-603.
- Rahdari, P., Hoseini, S. M., and Movafegh, S. 2013. Alteration in metabolic process of *Glycine max*. L. following Zn rate changes. *Int. J. Agron. Plant Prod.* 4 (3): 589-594.
- Ram, S. and Katiyar, T. P. S. 2013. Effect of sulphur and zinc on the seed yield and protein content of summer mungbean under arid climate. *Int. J. Sci. Nat.* 4 (3): 563-566.
- Ramesh, K. and Thirumurugan, V. 2001. Effect of seed pelleting and foliar nutrition on growth of soybean. *Madras Agric. J.* 88 (7&9): 465-468.
- Rathod, T. H., Padvi, A. D., Patil, B. N., Jadnav, S. D., and Rathod, R. R. 2005. Effect of seed pelleting on seed quality and dry matter production in soybean. *Ann. Pla. Physil.* 19 (2): 220-223.
- Rehman, A., Farooq, M., Ata Cheema, Z., Nawaz, A., and Wahid, A. 2014. Foliage applied boron improves the panicle fertility, yield and biofortification of fine grain aromatic rice. J. Soil Sci. Plant Nutr. 14(3): 723-733.
- Rehman, A., Farooq, M., Cheema, Z. A., and Wahid, A. 2012. Role of boron in leaf elongation and tillering dynamics in fine grain aromatic rice. *J. Plant Nutr.* (in press).
- Rehman, H., Bara, S. M. A., and Farooq, M. 2011. Filed appraisal of seed priming to improve the growth, yield and quality of direct seeded rice. Turk. J. Agric. For. Doi:10.3906/tar-1004-954.
- Rehman, H., Bara, S. M. A., and Farooq, M. Ahmed N., and Afzal I. 2010. Seed priming with CaCl₂ improves the stand establishment, yield and quality attributes in direct seeded rice *Int. J. Agric Biol* 13(5): 786-790.
- Rehman, S.U., Dar, W.A., Ganie, S.A., Bhat, J.A., Mir, G.H., Lawrence, R., Narayana, S., and Singh, P.K. 2013. Comparative efficacy of *Trichoderma viride* and *Trichoderma harzianum* against Fusarium oxysporum f sp. Ciceris causing wilt of chick pea *Afr. J. Microbiol.*7 (50): 5731-5736.

- Rerkasem, B. 1996. Boron and plant reproductive development. *Sterility in Wheat in Subtropical Asia: extent, causes and solutions.* 72: 32-34.
- Reshma, R.S. 2014. Efficacy and economics of weed management strategies in aerobic rice (*Oryza sativa* L.). MSc. (Ag) thesis, Kerala Agricultural University.
- Rowse, H. R. 1995. Drum priming A non-osmotic method of priming seeds. Seed Sci. Technol. 24: 281-294.
- Sadeghian, S. Y. and N. Yavari. 2004. Effect of water deficit stress on germination and early seedling growth in sugar beet. J. Agron. Crop Sci. 190: 138-144.
- Sakin, E. 2012. Organic carbon organic matter and bulk density relationships in arid-semi arid soils in Southeast Anatolia region. *Afr. J. Biotechnol.* 11 (6): 1373-1377.
- Salih, H. O. 2013. Effect of foliar fertilization of Fe, B and Zn on nutrient concentration and seed protein of Cowpea (*Vigna unguiculate*). J. Agric. Vet. Sci. 6 (3): 42-46.
- Samreen, T., Shah, H. U., Ullah, S., and Javid, M. 2017. Zinc effect on growth rate, chlorophyll, protein and mineral contents of hydroponically grown mungbeans plant (*Vigna radiata*). *Arabian J. Chem.* 10: 1802-1807.
- Santiago, A., García-López, A. M., Quintero, J. M., Avilés, M., and Delgado, A. 2011. Effect of *Trichoderma asperellum* strain T 34 and glucose addition on iron nutrition in cucumber grown on calcareous soils. *Soil Biol. Biochem.* 57: 598-605.
- Sarker S. K., Chowdhary M. A. H., and Zakir, H. M., 2002 Sulphur and boron fertilization on yield, quality and nutrient uptake by Bangladesh soybean- 4 *J. Biol.Sci.*2 (11):729-733
- Sathiyanarayanan, G., Prakash, M., and Reka, M. 2015. Influence of seed hardening cum foliar spray treatments on biometric, physiological and yield parameters in black gram under dry land condition. *Agric. Sci. Digest* 35 (1): 1-6.

- Schon, M. K., Novacky, A., and Blevins, D. G. 1990. Boron induces hyperpolarisation of sunflower root cell membranes and increases membrane permeability to K⁺. J. Plant Physiol. 93: 566-577.
- Scott, J. M. 1989. Seed coatings and treatments and their effects on plant establishments. *Adv. Agron.* 42: 43-83.
- Segarra, G., Casanova, E., Avilés, M., and Trillas, I. 2010. *Trichoderma asperellum* strain T34 controls Fusarium wilt disease in tomato plants in soilless culture through competition for iron. *Microbiol, Ecol,* 59: 141–149.
- Serrano, R. 1989. Structure and function of plasma membrane ATPase. Ann. Rev. Plant Physiol. 40: 61-94.
- Seth, K. and Aery, N. C. 2014. Effect of boron on the contents of chlorophyll, carotenoid, phenol and soluble leaf protein in mung bean, *Vigna radiate* (L.) Wilezek. *Proc. Natl. Acad. Sci. India Section Biol. Sci.* 84 (3): 713-719.
- Shabaz, M. K., Ali, H., Sajjad, M., Saf-ul-Malook, Shah, S. A. N., and Ali, Q. 2015. Effect of seed coating with boron and zinc of *Zea mays* for various yield traits. *Am. Eur. J. Agric. Environ. Sci.* 15 (7): 1304-1311.
- Shanti, K. V., Rao, V. P., Reddy, R. M., Reddy, S. M., and Rao, P. 1997. Response of hybrid and composite maize (Zea mays L.) to different levels of nitrogen. *Indian J. Agric. Sci.* 67 (8): 326-327.
- Shanti, M., Pedababu, B., Prasad, R. B., and Minhas, P. S. 2008. Effect of Zinc on black gram in rice- blak gram cropping system of coastal saline soils *Legume Res.* 31 (2): 79-86.
- Sharma, A., Nakul, H. T., Jelgeri, B. R., and Surwenshi, A. 2010. Effect of micronutrients on growth, yield and yield components in pigeonpea (*Cajanus cajan* L. Millsp.). *Res. J. Agric. Sci.* 1 (2): 142-144.
- Sharma, M. and Parmar, D. K., 2018. Effect of seed priming with zinc sulfate on yield and quality parameters of rainfed maize-pea sequence under mid hill conditions of Himachal Pradesh. J. Pharmacognosy Phytochem. 7 (1): 1401-1407.

- Shashibhaskar, M. S., Vasudevan, S. N., Kurdikeri, M. B., Basavaraj, N., and Ravikumar, R. L. 2009. Influence of seed pelleting on seed performance of tomato (*Lycopersicon esculentum* Merill.) cv. PKM-1. Seed Res. 37 (1 & 2): 159-16
- Shinde, P., Doddagoudar, S. R., and Vasudevan, S. N. 2016. Effect of seed polymer coating with micronutrients and foliar spray on seed quality parameters of resultant seed in chickpea (*Cicer arietinum* L.). J. Appl. Nat Sci. 8 (3): 1623-1628.
- Shinde, P., Doddagoudar, S. R., and Vasudevan, S. N. 2017. Influence of seed polymer coating with micronutrients and foliar spray on seed yield of chickpea (*Cicer arietinum* L.). *Legume Res. Int. J.* 40 (4):132-135
- Srimathi, P., Sastri, G., and Malarkodi, K. 2001. Influence of seed pelleting on crop establishment of soybean. Proceeding of National Symbosium on Pulse and seeds, TNAU, Coimbatore. pp.107
- Shukla, U. C. and Yadav, O. P. 1982. Effect of phosphorus and zinc on nodulation and nitrogen fixation in chickpea (*Cicer arietinum L.*). *Plant Soil* 65 (2): 239-248.
- Siddiqui, M. H., Oad, F. C., Abbasi, M. K., and Gandahi, A. W. 2009. Zinc and boron fertility to optimize physiological parameters, nutrient uptake and seed yield of sunflower. J. Agric. 25 (1): 53-57.
- Simpson, J. E., Adair, C. H., Kohler, G. O., Dawson, E. N., Debald, H. A., Kester, E. B., and Klick, J. T. 1965. Quality evaluation studies of foreign and domestic rice. *Tech. Bull.* No.1331. Services, U.S.D.A., pp.1-86.
- Sims, J. T. and Johnson, G. V. 1991. *Micronutrients in Agriculture*. Soil Science Society of America, Madison, USA, 50p.
- Singh, A. K. and Bhati, B. P. 2013 Effect of foliar application of zinc on growth and seed yield of late sown lentil(Lens culinaris) *Indian J. Agric. Sci.* 83 (6):622-626
- Singh, D. and Singh, H. 2012. Effect of phosphorus and zinc nutrition on yield, nutrient uptake and quality of chickpea. Ann. Plant Soil Res. 14 (1): 71-74.

- Sinha, P., Jain, R., and Chatterjee, C. 2000. Interactive effect of boron and zinc on growth and metabolism of mustard. *Commun. Soil Sci. Plant Anal.* 31 (1&2): 41-49.
- Slaton, N. A., Wilson, C. E., Ntamatungiro, S., Norman, R. J., and Boothe, D. L. 2001. Evaluation of zinc seed treatments for rice. *Agron. J.* 93: 152-157
- Stevenson, F. J. and Cole, M. A. 1999. Cycles of Soil: Carbon, Nitrogen, Phosphorus, Sulfur, Micronutrients (2nd Ed.). New York: John Wiley & Sons.
- Subasinghe, S., Dayatilake, G. A., and Senaratne, R. 2003. Effect of B, Co and Mo on nodulation, growth and yield of cowpea (*Vigna unguiculata*). *Trop. Agric, Res. Ext.* 6: 108-112.
- Subbiah, B. V. and Asija, G. L. A. 1956. A rapid procedure for the estimation of available nitrogen in soil. *Curr. Sci.* 25: 259-360.
- Sudha, S. and Stalin, P. 2015. Effect of zinc on yield, quality and grain zinc content of rice genotypes. *Int. J. Farm Sci.* 5 (3): 17-27.
- Suman, B.M. 2018. Nutrient scheduling for upland rice intercropped in coconut (Oryza sativa L.). MSc. (Ag) thesis, Kerala Agricultural University, Thrissur, 154p.
- Suman, N. 2002. Influence of seed pelleting on storability, crop growth, seed yield and quality on sunflower (*Hellianthus annus* L.) cv. Modern. M.Sc. (Ag) thesis, University of Agricultural Sciences, Dharwad, 114p.
- Tabassum, D., Akhtar, A., and Inam, A. 2013. Effect of wastewater irrigation on growth, physiology and yield of mustard. *Int. J. Bot. Res.* 3: 27-34.
- Taliee, A. and Sayadian, K. 2000. Effect of supplemental irrigation and plant nutrient in chickpea (dry farming). J. Agron. Crop Sci, 2: 213-218.
- Tariq, M. and Mott C. J. B. 2007. The significance of boron in plant nutrition and environment - A review. J. Agron. 6: 1–10.
- Thamburaj, S. 1991. Research accomplishments in tapioca at Tamil Nadu Agricultural University. In: Gupta, A. K. (Ed.), *Green Book on Tapioca*. pp.17

- Thamke, S. S. 2017. Studies on effect of graded levels of potassium and zinc on growth, yield, nutrient uptake and quality of pigeon pea. Ph.D. thesis, Vasantrao Naik Marathwada Krishi Vidyapeeth, Parbhani, 106p.
- Thomson, A. J. and El-Kassaby, Y. A. 1993. Interpretation of seed-germination parameters. *New Forests* 7 (2): 123-132.
- Trehan, S. P. and Sharma, R. C. 2000. Phosphorus and zinc uptake efficiency of potato (Solanum tuberosum) in comparison to wheat (Triticum aestivum), maize (Zea mays L.) and sunflower (Helianthus annuus L.). Indian J. Agric. Sci. 70: 840-845.
- Tripathy, S. K., Patra, A. K., and Samui, S. C. 1999. Effect of micronutrient on nodulation, growth, yield and nutrient uptake by groundnut (*Arachis hypogaea*). Indian J. Plant Physiol. 4: 207-209.
- Udvardi, M. and Poole, P. S. 2013. Transport and metabolism in legume-rhizobia. symbioses. *Annu. Rev. Plant Biol.* 64: 781-805.
- Umesh, M. R. and Shankar M. A., 2013 Yield performance and profitability of pigeon pea (*Cajanus cajan* L.) varieties under different nutrient supply levels in dryland alfisols of Karnataka. *Indian J. Dryland Agric. Res. Dev.*28 (1):63-69.
- Upadhyay, R. G. and Singh, A. 2016. Effect of nitrogen and zinc on nodulation, growth and yield of cowpea (*Vigna unguiculata*). *Legume Res. Int. J.* 39 (1): 149-151
- Usman, M., Tahir, M., and Majeed, M. A. 2014. Effect of zinc sulphate as soil application and seed treatment on green gram (*Vigna radiata L.*). *Pak. J. Life Soc. Sci.* 12 (2): 87-91.
- Vaiyapuri, K., Mohamed A. M., and Rajendran, K. 2010. Influence of sulphur and boron on yield attributes and yields of soybean. *Madras Agric. J.* 97 (1-3): 66-67.
- Valenciano, J. B., Boto, A., and Marcelo, V. 2010. Response of chickpea (*Cicer arietinum* L.) yield to zinc, boron and molybdenum application under pot conditions. *Spanish J. Agric. Res.* 8 (3): 797-807.

- Varier, A., Vari, A. K., and Dadlani, M. 2010. The subcellular basis of seed priming. *Curr. Sci.* 99 (4): 450-456.
- Verma, M., Brar, S. K., Tiagy, R. D., Surampalli, R. Y., and Valero J. R. 2007. Antagonistic fungi, *Trichoderma spp.*:Panoply of biological control. *Biochem. Eng. J.* 37: 1-20.
- Vitosh, M. L., Wameke, D. D., and Lucas 1997. Boron Mishigan State University Extension Soil and Management Fertilizer. Available : http://www.Msue.msu.EDV[01-07-2019]
- Wadhwa, N., Joshi, U. N., and Mehta, N. 2014. Zinc induced enzymatic defense mechanisms in Rhizoctonia root rot infected clusterbean seedlings. J. Bot. 2014:1-7
- Walkley, A. J. and Black, C. A. 1934. Estimation of soil organic carbon by the chromic acid titration method. *Soil Sci.* 37: 29-38.
- Wani, S. P., Rupela, O. P., and Lee, K. K. 1995. Sustainable agriculture in the semiarid tropics through biological nitrogen fixation in grain legumes. *Plant Soil* 174: 29-49.
- Wasaya, A., Shahzad Shabir, M., Hussain, M., Ansar, M., Aziz, A., Hassan, W., and Ahmad, I. 2017. Foliar application of zinc and boron improved the productivity and net returns of maize grown under rainfed conditions of Pothwar plateau. J. Soil Sci. Plant Nutr. 17 (1): 33-45.
- Watson, D. J. 1952. The physiological basis of variation in yield. In: Advances in Agronomy, Vol. 4, Academic Press, pp. 101-145.
- Watson, D. J. 1958. The dependence of net assimilation rate on leaf area index. Ann. Bot. 22 (11): 37-54.
- Wheeler, B. E. J. 1969. An introduction to plant diseases. *An introduction to plant diseases.*
- Wiatrack, P. 2013. Influence of seed coating with micronutrients on growth and yield of winter wheat in South Eastern coastal plains. Am. J. Agric. Biol. Sci. 8 (3): 230-238.

- Wolf, B. 1971. The determination of boron in soil extracts, plant materials, compost, manure, water; and nutrient solutions. *Commun. Soil Sci. Plant Anal.* 2: 363-374.
- Yakubu, H., Kwari, J. D., and Tekwa, J. A. 2010. Nodulation and N2 fixation by grain legumes as affected by boron fertilizer in Sudano-Sahelian zone of North eastern Nigeria American Eurasian J. Agric. Enviro. Sci. 8 (5): 514-519.
- Yanglem, S. D., Ram, V., Rangappa, K., Devi, M. H., Singh, N. J., and Singh, A. K. 2016. Effect of seed priming on germination and initial seedling growth of Pea (*Pisum sativum* L.) cultivars. *Bioscan* 11(4): 2625-2630.
- Yoshida, S., Forno, D. O., Cook, J. H., and Gomez, K. A. 1976. Laboratory Manual for Physiological Studies of Rice. International Rice Research Institute, Los Banos, Manila, Philippines, 82p.
- Zehirov, G. T. and Georgiev, G. I. 2003. Effects of boron starvation on the apoplastic and total solute concentrations influencing nodule growth and acetylene reduction rate. *Bulg. J. Plant Physiol* 4:367-373.
- Zubal, P. 1986. Effect of the seed pelleting on the emergence and yields of legumes. *Rostlina vyroba* 32(8): 797-804.

N or

Abstract



ABSTRACT

The study entitled "Seed invigouration for yield enhancement in grain cowpea (*Vigna unguiculata* L.Walp)" was undertaken during 2017-2019, at College of Agriculture, Vellayani, Thiruvananthapuram, Kerala, with the objectives to assess the effect of seed invigouration with zinc sulphate and borax on grain cowpea and to evaluate its effect along with *Trichoderma viride* on growth and yield of the crop.

Research work comprised of one pot culture experiment and a field experiment which were carried out at Coconut Research Station, Balaramapuram. The variety used for the study was Bhagyalakshmy. Pot culture experiment was laid out in completely randomized block design with thirteen treatments and three replications during *Rabi* 2018. The treatments comprised of six pelleting treatments *viz.*, T₁ and T₂ (seeds pelleting with ZnSO₄ 100 and 200 mg kg⁻¹ seed), T₃ and T₄ (seeds pelleting with borax 50 and 100 mg kg⁻¹ seed) , T₅ and T₆ (ZnSO₄ 100 mg + borax 50 mg kg⁻¹ seed and ZnSO₄ 200 mg + borax 100 mg kg⁻¹ seed) and six priming treatments *viz.*, T₇ and T₈ (seed priming with ZnSO₄ 0.025 and 0.05 per cent for 4 h), T₁₁ and T₁₂ (seed priming with ZnSO₄ 0.025 + borax 0.01 per cent for 4 h) and a control (T₁₃).

Seed pelleting with borax 50 and 100 mg kg⁻¹ seed and seed priming with ZnSO₄ 0.025 and 0.05 per cent recorded higher germination percentage, mean daily germination, speed of germination, germination index, germination rate index, coefficient of rate of germination, seedling vigour index I and II and lesser mean germination time and time taken for 50 per cent germination. Hence, seed pelleting with borax 50 and 100 mg kg⁻¹ seed and seed priming with ZnSO₄ 0.025 and 0.05 per cent which showed fast, uniform synchronous emergence with high vigour index were selected as the two best seed pelleting and priming treatments for field experimentation. The field experiment was laid out in randomized block design with nine treatments and three replications during *Rabi* 2018. The treatments comprised of seed pelleting with borax 50 and 100 mg kg⁻¹ seed; seed priming with ZnSO₄ 0.025 and 0.05 per cent for 4h; seed pelleting with borax 50 and 100 mg kg⁻¹ seed + *Trichoderma viride* seed treatment 10 g kg⁻¹ seed and seed priming with ZnSO₄ 0.025 and 0.05 per cent for 4h + *Trichoderma viride* seed treatment 10 g kg⁻¹ seed and seed priming with ZnSO₄ and a control.

Results revealed that seed invigouration had significant effect on growth parameters, physiological parameters, yield attributes, yield, protein content, nutrient uptake, post-harvest nutrient availability, disease incidence and economics.

Seed priming with $ZnSO_4 0.05$ per cent for 4h and seed priming with $ZnSO_4 0.05$ per cent for 4h + *Trichoderma viride* seed treatment 10 g kg⁻¹ seed recorded higher number of branches per plant and green leaves per plant. However, seed priming with $ZnSO_4 0.05$ per cent for 4h recorded the highest dry matter production at harvest.

Leaf area index and total chlorophyll content were found to be significantly higher in seeds primed in ZnSO₄ 0.025 and 0.05 per cent for 4h at both 30 and 60 days after sowing (DAS). During 30 to 60 DAS, crop growth rate (CGR) and relative growth rate (RGR) were the highest in seeds pelleted with borax 50 mg kg⁻¹ seeds and during 60 DAS to harvest, seeds primed in ZnSO₄ 0.05 per cent for 4h registered the highest CGR and RGR.

Total number of nodules and effective nodules per plant were found to be significantly higher in seeds pelleted with 50 and 100 mg kg⁻¹ seed. However, the fresh and dry weight of nodules were the highest in seeds primed in $ZnSO_4$ 0.05 per cent for 4h.

Pods per plant, pod weight per plant, pod length, pod girth, seed yield per plant, seed yield ha⁻¹ and harvest index were the highest in seeds primed in ZnSO₄ 0.05 per cent for 4h. Among the seed pelleting treatments, seeds pelleted with borax 50 and 100 mg kg⁻¹ seed recorded higher seed yield. Seed priming with ZnSO₄ either with 0.025 or 0.05 per cent or pelleting with borax either with 50 or 100 mg

 kg^{-1} seed recorded higher seed yield than seed priming with ZnSO₄ or pelleting with borax combined with *Trichoderma viride* seed treatment 10 g kg⁻¹ seed.

Total NPK uptake by crop was the highest in seed priming with $ZnSO_4 0.05$ per cent for 4h. However, seed priming with $ZnSO_4 0.05$ per cent for 4h + *Trichoderma viride* seed treatment 10 g kg⁻¹ seed recorded the highest Zn uptake and seeds pelleted with borax 100 mg kg⁻¹ seed recorded the highest B uptake.

Results on nutrient status of soil after the experiment revealed that seeds primed in ZnSO₄ 0.05 per cent for 4h recorded the highest organic carbon content and available N status. Seeds pelleted with borax 100 mg kg⁻¹ seed recorded the highest available P and seeds primed in ZnSO₄ 0.05 per cent + *Trichoderma viride* seed treatment 10 g kg⁻¹ seed recorded the highest available K status. Seed priming with ZnSO₄ 0.05 per cent for 4h recorded the highest available soil Zn status, whereas, seed pelleting with borax 100 mg kg⁻¹ seed recorded the highest available soil B status.

Seed invigouration treatments recorded significantly higher crude protein content than control and the highest crude protein content was recorded in seed priming with ZnSO₄ 0.05 per cent for 4h.

Seed invigouration treatments recorded lower incidence of anthracnose disease than the control and among the treatments, the lowest incidence was recorded in seed priming with ZnSO₄ 0.05 per cent for 4h.

The net returns and benefit cost ratio were the highest in seeds primed in $ZnSO_4 0.05$ per cent for 4h.

Considering the yield attributes, yield, disease incidence, and economics seed priming with ZnSO₄ 0.05 per cent for 4h along with recommended dose of FYM (20 t ha⁻¹), lime (250 kg ha⁻¹) and NPK (20:30:10 kg ha⁻¹) could be recommended for better plant establishment and higher yield in grain cowpea.

Appendix

APPENDIX 1

Standard week	Temperature (⁰ C)		RH (%)		Rainfal
	Maximum	Minimum	Maximum	Minimum	l (mm)
45	30.85	17.50	91.00	59	5.8
46	31.87	17.62	90.80	71	52.8
47	32.96	17.61	87.30	73	46.2
48	33.31	17.90	81.71	70	2.0
49	32.93	18.22	90.70	66	16.4
50	32.62	17.83	92.60	71	25.8
51	32.21	17.10	92.14	62	-
52	32.54	17.31	91.30	60	21.2
1	33.10	14.90	97.00	67	-
2	33.07	14.20	94.14	87	÷.
3	33.50	15.12	92.50	74	-
4	33.60	14.90	99.70	76	-
5	34.00	16.42	96.00	70	4.8

Weather data during the crop season (10/11/2018-04/02/2019)

 $\sqrt{0}$

സംഗ്രഹം

"വൻപയറിന്റെ വിളവ് വർദ്ധനവിന് വിത്തുപചാരം" എന്ന വിഷയത്തെ ആസ്പദമാ ക്കിയ ഗവേഷണ പഠനം 2018–19 കാലയളവിൽ വെള്ളായണി കാർഷിക കോളേജിൽ നട ത്തുകയുണ്ടായി. ഇതിനായുള്ള വിളഭൂമി പരീക്ഷണം ബാലരാമപുരത്തുള്ള തെങ്ങ് ഗവേ ഷണ കേന്ദ്രത്തിൽ 2018 നവംബർ മുതൽ 2019 ഫെബ്രുവരി വരെയാണ് നടന്നത്. സിങ് സൾഫേറ്റ്, ബൊറാക്സ് എന്നിവ ഉപയോഗിച്ചുള്ള വിത്തുപചാരത്തിന്റെ സ്വാധീനം മനസിലാ ക്കുക, അതോടൊഷം തന്നെ ട്രൈക്കോഡെർമ വിരിഡേ ഉപയോഗിച്ചുള്ള വിത്തുപചാരം വൻപയറിന്റെ വളർച്ചയിലും വിളവിലും ചെലുത്തുന്ന സ്വാധീനം കണ്ടെത്തുക എന്നിവയാ യിരുന്നു പഠനത്തിന്റെ പ്രധാന ലക്ഷ്യങ്ങൾ.

ഗവേഷണത്തിന് പ്രധാനമായും രണ്ട് ഭാഗങ്ങൾ ഉണ്ടായിരുന്നു. ആദ്വ പരീക്ഷണ ത്തിൽ സിങ്ക് സൾഫേറ്റും ബൊറാക്സും വിവിധ അളവുകളിൽ വിത്ത് പൊതിയലും വിത്ത് പരിചരണവും ചെയ്തു. അവയിൽ നിന്ന്, ഏറ്റവും വേഗത്തിൽ മുളച്ചതും, കരുത്തേറിയ തൈകൾ ഉണ്ടായതുമായ ബൊറാക്സ് 50 മി.ഗ്രാം. ഒരു കി.ഗ്രാം വിത്ത് എന്ന് അളവിലും, 100 മി.ഗ്രാം ഒരു കി.ഗ്രാം വിത്ത് എന്ന അളവിലുമുള്ള രണ്ട് വിത്ത് പൊതിയൽ രീതികളും, സിങ്ക് സൾഫേറ്റ് 0.025 ശതമാനം ലായനിയിലും 0.05 ശതമാനം ലായനിയിലും 4 മണിക്കൂർ മുക്കി വച്ച് നടത്തുന്നതുമായ രണ്ട് വിത്ത് പരിചരണ രീതികളും തിരഞ്ഞെടുത്തു.

ആദ്വത്തെ പരീക്ഷണത്തിൽ നിന്ന് തിരഞ്ഞെടുത്ത നാല് വിത്തുപചാര രീതികളും അവയോടൊഷം ട്രൈക്കോഡെർമ വിരിഡേ ഒരു കി.ഗ്രാം വിത്തിന് 10 ഗ്രാം എന്ന രണ്ടാ മത്തെ പരീക്ഷണത്തിന് ഉപയോഗിച്ചു. അതിനോടൊഷം തന്നെ, താരതമ്വ പഠനത്തിനായി വിത്തുപചാരം ചെയ്യാത്ത വിത്തിനെ ഉപയോഗിക്കുന്ന രീതിയും ഉൾഷെടുത്തി.

സിങ്ക് സൾഫേറ്റ് 0.05 ശതമാനം ലായനിയിൽ 4 മണിക്കൂർ വിത്ത് പരിചരണം ചെയ്ത പ്രയോഗത്തിലാണ് കൂടുതൽ ശാഖകളും, ഇലകളും, കായ്കളും, വിത്ത് മണികളും കാണപ്പെട്ടത്. പയർ വേരുകളിലെ റൈസോബിയം മുഴകൾ ഈ വിത്ത് പരിചരണ രീതിയിൽ കൂടുതലാണെന്നും കണ്ടെത്തി. സിങ്ക് സൾഫേറ്റ് 0.05 ശതമാനം ലായനി ഉപയോഗിച്ച് 4 മണി ക്കൂർ വിത്ത് പരിചരണം നടത്തിയഷോൾ പയറിന്റെ വിളവ്, പോഷകങ്ങളുടെ ആഗിരണം; ആദായം, ലാദം എന്നിവ കൂടുതലായി കണ്ടു.

വൻപയറിന്റെ വർദ്ധിത വിളവിന് വിത്തിനെ 0.05 ശതമാനം സിങ്ക് സൾഫേറ്റ് ലായ നിയിൽ 4 മണിക്കൂർ മുക്കി വച്ച് വിത്ത് പരിചരണം ചെയ്യുന്നതാണ് നല്ലതെന്ന് കണ്ടെത്തി.

174665

